CITY OF SUNNYVALE FISCAL YEAR 2021/22 RECOMMENDED FEE SCHEDULE

Fiscal Year Fiscal Year Oracle Natural N	Natural Account
2020/21 2021/22 Fund Program Account	<u>Title</u>

GENERAL THROUGHOUT THE CITY

SECTION 1.01 COPIES OF PRINTED MATERIAL

To reimburse the City for costs related to filling public requests for copies of non-confidential records, codes, microfilm data, brochures, booklets and other materials not marked for general distribution. Payment of fees is to be made in advance by cash or check. Postage is to be made in advance by cash or check.

Postage charges will be added if documents are mailed.

* Services may be provided by any City department. For appropriate charge code and object level please contact Finance Department.

A. Current File Records*

	Price per impression or page scanned	\$0.10	\$0.10	1001	Various	434051	Sale of Publications/Printed Materials/Electronic Material
		\$0.10	\$0.10	1001	Various	434051	Sale of Publications/Printed Materials/Electronic Material
		\$0.10	\$0.10	1001	Various	434051	Sale of Publications/Printed Materials/Electronic Material
		\$0.10	\$0.10	1001	Various	434051	Sale of Publications/Printed Materials/Electronic Material
		\$0.10	\$0.10	1001	Various	434051	Sale of Publications/Printed Materials/Electronic Material
		\$0.10	\$0.10	2301	Various	434051	Sale of Publications/Printed Materials/Electronic Material
		\$0.10	\$0.10	1001	Various	434051	Sale of Publications/Printed Materials/Electronic Material
		\$0.10	\$0.10	1001	Various	434051	Sale of Publications/Printed Materials/Electronic Material
		\$0.10	\$0.10	1001	Various	434051	Sale of Publications/Printed Materials/Electronic Material
		\$0.10	\$0.10	1001	Various	434051	Sale of Publications/Printed Materials/Electronic Material
		\$0.10	\$0.10	1001	Various	434051	Sale of Publications/Printed Materials/Electronic Material
		\$0.10	\$0.10	1001	Various	434051	Sale of Publications/Printed Materials/Electronic Material
		\$0.10	\$0.10	1001	Various	434051	Sale of Publications/Printed Materials/Electronic Material
В.	Microfilm and Stored Records*						
	(1) Per page	\$0.10	\$0.10	1001	10203	434051	Sale of Publications/Printed Materials/Electronic Material
	(2) Employee's hourly rate plus additives plus						
	percent of administrative costs for research.	10%	10%	1001	10203	434051	Sale of Publications/Printed Materials/Electronic Material
С.	Copies on Compact Discs (CD)*	\$2.00	\$2.00	1001	10203	434051	Sale of Publications/Printed Materials/Electronic Material
D.	City Charter (including update)*	\$7.00	\$7.00	1001	10203	434051	Sale of Publications/Printed Materials/Electronic Material
E.	City Ordinances*	\$0.10 per page	\$0.10 per page	1001	10203	434051	Sale of Publications/Printed Materials/Electronic Material
		: 115	115		1.200	12 1001	

	Fiscal Year 2020/21	Fiscal Year <u>2021/22</u>	Oracle <u>Fund</u>	Oracle <u>Program</u>	Natural <u>Account</u>	Natural Account <u>Title</u>
COPIES OF PRINTED MATERIAL (cont'd) F. Financial Reports Budget - Hard Copy Comprehensive Annual Financial Report (CAFR) Master Fee Schedule	Actual Cost Actual Cost Actual Cost	Actual Cost Actual Cost Actual Cost	1001 1001 1001	10901 11202 10901	434051 434051 434051	Sale of Publications/Printed Materials/Electronic Material Sale of Publications/Printed Materials/Electronic Material Sale of Publications/Printed Materials/Electronic Material
 G. Transcripts of Meetings* Employee's hourly rate plus additives plus percent of administrative costs. 	10%	10%	1001	10203	434051	Sale of Publications/Printed Materials/Electronic Material
H. Flash Drives 4 GB or below	\$10.00-	\$10.00	1001	10203	434051	Sale of Publications/Printed Materials/Electronic Material
SECTION 1.02 DISHONORED CHECKS banking institution due to insufficient funds or a closed account or is otherwise dishonored, shall be charged for processing each such item. The amount shall be included in the total sum of all bills, charges, or fees otherwise due and owing to the City. (California Govt Code 6157(b)) SECTION 1.03 LATE PAYMENT ON CITY INVOICES Any person who has been sent an invoice and does not pay the amount due within thirty (30) days of the billing date or any person who fails to renew a permit within thirty (30) days of the expiration thereof but who continues to conduct a business subject to such a permit, shall be charged	<u>\$30.00</u>	\$30.00	1001	11204	431011	Returned Check Fine
interest of % per month on the past due amount.	1%	1%	1001	10803	431012	Late Payment/Delinquency Penalty
SECTION 1.04 DAMAGE TO CITY PROPERTY The party responsible for damage to property of the City shall be charged the cost of labor and materials for repair or replacement, as the case may be, plus % for administrative costs.	15%	15%	1001	13701	434294	Damage to City Property
SECTION 1.05 FEES FOR DENIED APPLICATIONS Unless otherwise inc						
SECTION 1.06 PUBLIC CHARGING STATION USE FEE Hourly Use of EV Charging Station	\$1.50	\$1.50	7023	00001	432202	Other General Parking Fees

05/26/2022	1
------------	---

		Fiscal Year <u>2020/21</u>	Fiscal Year <u>2021/22</u>	Oracle <u>Fund</u>	Oracle <u>Program</u>	Natural <u>Account</u>	Natural Account <u>Title</u>
OFFICE OF	THE CITY ATTORNEY						
<u>SECT</u>	ION 2.01 COPIES OF SUNNYVALE MUNICIPAL CODE (SMC)*						
А.	Sunnyvale Municipal Code (plus postage)	Actual Cost	Actual Cost	1001	10101	434051	Sale of Publications/Printed Materials/Electronic Material
В.	Sunnyvale Municipal Code Supplements						
	(plus postage)	Actual Cost	Actual Cost	1001	10101	434051	Sale of Publications/Printed Materials/Electronic Material
С.	Individual titles and chapters, the actual cost to						
	the City, but not less than	\$0.10 per page	\$0.10 per page	1001	10101	434051	Sale of Publications/Printed Materials/Electronic Material

*Sold only by the publisher. Available to view in the reference section of the Sunnyvale Library and on the City's website.

the ballot.

	Fiscal Year <u>2020/21</u>	Fiscal Year <u>2021/22</u>	Oracle <u>Fund</u>	Oracle <u>Program</u>	Natural <u>Account</u>	Natural Account <u>Title</u>
OFFICE OF THE CITY MANAGER						
SECTION 3.01 POLITICAL REFORM ACT MATERIALS						
Campaign Disclosure Reports, Economic Interest Statements, and any other reports/statements that are subject to the provisions of California Government Code Section 81008 shall be assessed the following charges:						
 Per page; plus postage if mailed Per request for copies of reports and statements which 	\$0.10	\$0.10	1001	10203	434051	Sale of Publications/Printed Materials/Electronic Material
are 5 or more years old. A request for more than one report or statement at the same time shall be considered a single request.	<u>\$5.00-</u>	\$5.00	1001	10203	434051	Sale of Publications/Printed Materials/Electronic Material
SECTION 3.02 PROVISION OF NOTARY PUBLIC SERVICES						
A. Acknowledgment (per signature)	\$15.00-	\$15.00	1001	10203	432019	Other General Fees
B. Jurat (per person for oath or affirmation and certificate)	\$15.00-	\$15.00	1001	10203	432019	Other General Fees
C. Depositions (not including \$5 for oath and \$5 for certificate)	\$30.00-	\$30.00	1001	10203	432019	Other General Fees
D. Certified Copy of Power of Attorney (for each Power of Attorney)	\$15.00-	\$15.00	1001	10203	432019	Other General Fees
E. Journal Entry Copy (per photocopy of entry)	\$0.30	\$0.30	1001	10203	432019	Other General Fees
EXEMPTIONS: Fee shall be waived for Notary Services provided to the City of Sunnyvale for	City business					
SECTION 3.03 INITIATIVE FILING DEPOSIT						
Election Code 9202(b) allows a deposit not to exceed \$200. The deposit shall be refunded if initiative subsequently qualifies to appear on	\$200.00	£200.00				

\$200.00

1001

10203

\$200.00

	Fiscal Year 2020/21	Fiscal Year <u>2021/22</u>	Oracle <u>Fund</u>	Oracle <u>Program</u>	Natural <u>Account</u>	Natural Account <u>Title</u>
DEPARTMENT OF COMMUNITY DEVELOPMENT						
SECTION 4.01 DEVELOPMENT RELATED FEES						
NOTE: Per Government Code \$66017, certain development processing fees and development in	npact fees are effective 60 days after	adoption.				
Technology Surcharge Applies to each building and engineering project issued and to each planning application filed.	<u>\$22.25</u>	\$28.00	7027	00001	430609	Permits, Other General
SECTION 4.02 PLANNING PERMIT FEES						
4.02(a) SINGLE-FAMILY HOMES AND DUPLEXES (SFH/DUP)						
Design Review: SFH/DUP (no public hearing)	<u>\$412.00</u>	\$428.00	6181	10413	432019	Other General Fees
Design Review: SFH/DUP (requiring public hearing)	\$618.00	\$643.00	6181	10413	430715	Major Permit Application Fees - Other
Special Development (SDP)/Use Permit (UP): SFH/DUP	\$502.00	\$522.00	6181	10412	430718	Minor Permit Application Fees - Other
Variance: SFH/DUP	\$502.00	\$522.00	6181	10412	430718	Minor Permit Application Fees - Other
<u>4.02(b) SIGNS</u>						
Temporary Sign	No Fee	No Fee				
Permanent Sign (not in Master Sign Program)	\$171.00	\$178.00	6181	10412	432019	Other General Fees
Master Sign Agreement/Program	\$917.00	\$954.00	6181	10412	432019	Other General Fees
Master Sign Agreement/Program - Minor Modification	\$416.00	\$433.00	6181	10412	432019	Other General Fees

	Fiscal Year <u>2020/21</u>	Fiscal Year <u>2021/22</u>	Oracle <u>Fund</u>	Oracle <u>Program</u>	Natural <u>Account</u>	Natural Account <u>Title</u>
4.02(c) STAFF LEVEL PERMITS AND REVIEWS - NO PUBLIC HEARINGS						
Design Review: Except SFH/DUP (Architecture, Landscaping, Lighting, etc.)	\$416.00	\$433.00	6181	10413	432019	Other General Fees
Short-Term Rental Director Review	\$70.00	\$73.00	6181	10409	432019	Other General Fees
Extension of Time: Major/Minor Permits and Tentative Maps	\$917.00	\$954.00	6181	10409	432019	Other General Fees
Family Day Care - Large (not within 300 ft. of another)	No Fee	No Fee				
Miscellaneous Plan Permit Residential <3 units (MPP or Unspecified)	\$206.00	\$214.00	6181	10412	432019	Other General Fees
Miscellaneous Plan Permit Residential 3 or more and non-residential (MPP or Unspecified)	<u>\$412.00</u>	\$428.00	6181	10412	432019	Other General Fees
Mobile Vendor Permit	\$416.00	\$433.00	6181	10412	432019	Other General Fees
Preliminary Project Review	\$1,030.00	\$1,071.00	6181	10412	432019	Other General Fees
Re-Naming of Private Streets	\$917.00	\$954.00	6181	10412	432019	Other General Fees
Temporary and Unenclosed Uses	\$171.00	\$178.00	6181	10412	432019	Other General Fees
Transportation Demand Management Plan - New or Revised Plan	\$917.00	\$954.00	6181	10412	432019	Other General Fees
Tree Removal Permit	\$ 310.00	\$322.00	6181	10414	432019	Other General Fees
Tree Removal Permit with Certified Arborist Report	\$171.00	\$178.00	6181	10414	432019	Other General Fees
Tree Removal Permit (PG&E)	No Fee	No Fee	6181	10414	432019	Other General Fees
Waiver of Undergrounding	\$ 1,727.00	\$1,796.00	6181	10412	432019	Other General Fees
Zoning Exception	\$141.00	\$147.00	6181	10412	432019	Other General Fees
Appeal of Non-Public Hearing Decision	\$206.00	\$214.00	6181	10412	432019	Other General Fees
Appeal of Non-Public Hearing Decision	\$206.00	\$214.00	6181	10409	432019	Other General Fees

	Fiscal Year 2020/21	Fiscal Year <u>2021/22</u>	Oracle <u>Fund</u>	Oracle <u>Program</u>	Natural <u>Account</u>	Natural Account <u>Title</u>
4.02(d) TELECOMMUNICATION FACILITIES						
Telecommunication Facility: New - MPP, no Public Hearing	\$502.00	\$522.00	6181	10412	432019	Other General Fees
Telecommunication Facility: New - Zoning Administrator Hearing	\$1,884.00	\$1,959.00	6181	10409	430718	Minor Permit Application Fees - Other
Telecommunication Facility: New - Planning Commission Hearing	\$4,001.00	\$4,161.00	6181	10409	430718	Minor Permit Application Fees - Other
Telecommunication Facility: Bi-Annual Certificate of Compliance (per provider)	\$396.00	\$412.00	6181	10412	432019	Other General Fees
Telecommunication Facilities: Renewal of Permit	\$ 502.00	\$522.00	6181	10412	432019	Other General Fees
4.02(e) MOFFETT PARK (MP) SPECIFIC PLAN						
Administrative MP: Design Review	\$2,575.00	\$2,678.00	6181	10413	432019	Other General Fees
Minor MP: SDP	\$2,575.00	\$2,678.00	6181	10411	430719	Minor Permit Application Fees - Moffett Park
Minor MP: Plan Review (Design Review or SDP)	\$1,020.00	\$1,061.00	6181	10411	430719	Minor Permit Application Fees - Moffett Park
Major MP: SDP or Design Review	\$4,001.00	\$4,161.00	6181	10410	430716	Major Permit Application Fees - Moffett Park
Minor MP: Plan Review (Design Review or SDP)	\$2,038.00	\$2,120.00	6181	10411	430716	Major Permit Application Fees - Moffett Park
4.02(f) ZONING ADMINISTRATOR HEARINGS						
Parcel Map (4 or fewer lots)	\$3,059.00	\$3,181.00	6181	10412	432062	Planning Tentative Maps
Minor Special Development Permit (SDP)/Use Permit (UP)						
(Except SFH/DUP) Plan Review: Minor SDP/UP (Except SFH/DUP)	\$1,884.00 \$1,020.00	\$1,959.00	6181 6181	10411 10411	430718 430718	Minor Permit Application Fees - Other Minor Permit Application Fees - Other
Plan Review: Minor SDP/UP (Except SFH/DUP)	\$1,020.00	\$1,001.00	0181	10411	430/18	Minor Permit Application Fees - Other
Variance - Except SFH/DUP	\$1,884.00	\$1,959.00	6181	10411	430718	Minor Permit Application Fees - Other
Appeal of Zoning Administrator Decision	\$206.00	\$214.00	6181	10409	430718	Minor Permit Application Fees - Other

	Fiscal Year <u>2020/21</u>	Fiscal Year <u>2021/22</u>	Oracle <u>Fund</u>	Oracle <u>Program</u>	Natural <u>Account</u>	Natural Account <u>Title</u>
4.02(g) PLANNING COMMISSION HEARINGS						
Design Review (Except SFH/DUP)	\$4,001.00	\$4,161.00	6181	10413	430715	Major Permit Application Fees - Other
Family Day Care - Large (within 300 ft. of another)	\$171.00	\$178.00	6181	10411	430715	Major Permit Application Fees - Other
Major Special Development Permit (SDP) /Use Permit (UP)	\$5,150.00	\$5,356.00	6181	10410	430715	Major Permit Application Fees - Other
Plan Review: Major SDP/UP	\$2,038.00	\$2,120.00	6181	10410	430715	Major Permit Application Fees - Other
Tentative Map - Base Fee Plus per Lot	\$5,018.00 \$346.00	\$5,219.00 \$360.00	6181 6181	10412 10412	432062 432062	Planning Tentative Maps Planning Tentative Maps
Tentative Map: Modification to COA	\$2,038.00	\$2,120.00	6181	10412	432062	Planning Tentative Maps
Appeal of Planning Commission Decision	\$206.00	\$214.00	6181	10409	430715	Major Permit Application Fees - Other
4.02(h) HERITAGE PRESERVATION REVIEWS						
Resource Alteration Permit (RAP)	\$240.00	\$250.00	6181	10412	430718	Minor Permit Application Fees - Other
Landmark Alteration Permit (LAP)	\$586.00	\$609.00	6181	10412	430718	Minor Permit Application Fees - Other
Landmark Alteration Permit: Minor Review or Change	\$ 250.00	\$260.00	6181	10412	430718	Minor Permit Application Fees - Other
Extension of Time to LAP or RAP	\$250.00	\$260.00	6181	10412	430718	Minor Permit Application Fees - Other
Mills Act Contract Request	\$3,204.00	\$3,332.00	6181	10412	430718	Minor Permit Application Fees - Other
Appeal of Heritage Preservation Commission Decision	\$171.00	\$178.00	6181	10409	430718	Minor Permit Application Fees - Other

	Fiscal Year <u>2020/21</u>	Fiscal Year <u>2021/22</u>	Oracle <u>Fund</u>	Oracle <u>Program</u>	Natural <u>Account</u>	Natural Account <u>Title</u>
4.02(i) PLANNING APPLICATIONS REQUIRING CITY COUNCIL HEARINGS						
Conversion Impact Report: Review	\$6,664.00	\$6,931.00	6181	10409	432012	Legislative Action Fees
BMR Alternative Compliance Plan: Review	\$5,150.00	\$5,356.00	6181	10409	432012	Legislative Action Fees
Development Agreement	\$6,664.00	\$6,931.00	6181	10409	432012	Legislative Action Fees
Development Agreement: Minor Modification	\$3,332.00	\$3,465.00	6181	10409	432012	Legislative Action Fees
Development Agreement: Annual Review	\$1,666.00	\$1,733.00	6181	10409	432012	Legislative Action Fees
General Plan/Specific Plan/Village Center Community Outreach Plan Amendment Initiation	\$1,574.00	\$1,637.00	6181	10409	432012	Legislative Action Fees
General Plan/Specific Plan Amendment Application (after Council initiation)	\$6,664.00	\$6,931.00	6181	10409	432012	Legislative Action Fees
Renaming of Public Streets	\$6,664.00	\$6,931.00	6181	10409	432012	Legislative Action Fees
Rezoning: District Change or Zoning Code Amendment	\$6,664.00	\$6,931.00	6181	10409	432012	Legislative Action Fees
Rezoning: Combining District Heritage Housing (HH)/ Single-Story (S) (per lot)	\$171.00	\$178.00	6181	10409	432012	Legislative Action Fees
Rezoning: Combining District (except HH or S)	\$3,336.00	\$3,469.00	6181	10409	432012	Legislative Action Fees
Specific Plans (including Village Center Plans)	\$6,664.00	\$6,931.00	6181	10409	432012	Legislative Action Fees
4.02(j) ENVIRONMENTAL REVIEW						
CEQA: Environmental Assessment (Initial Study)	\$917.00	\$954.00	6181	10409	432059	Environmental Review Fees
CEQA: Consultant Preparation of Environmental Study or EIR	As Needed	As Needed	1001			
CEQA: Staff Review of Environmental Study (air quality, noise, etc.)	\$1,727.00	\$1,796.00	6181	10409	432059	Environmental Review Fees
CEQA: Staff Review of EIR or TIA Preparation (% of consulting fee)	10% (minimum) \$1,727.00	10% (minimum) \$1,796.00	6181	10409	432059	Environmental Review Fees

*

	Fiscal Year <u>2020/21</u>	Fiscal Year <u>2021/22</u>	Oracle <u>Fund</u>	Oracle <u>Program</u>	Natural <u>Account</u>	Natural Account <u>Title</u>
4.02(k) OTHER PLANNING ITEMS						
Zoning Letters or Data Research (per hour, 1/2 hour minimum)	<u>\$118.45</u>	\$123.00	6181	10416	434051	Sale of Publications/Printed Materials/Electronic Material
Renoticing Fee (or same fee as original if extended noticing required)	\$171.00	\$178.00	6181	10416	430715	Major Permit Application Fees - Other
Planner Attendance at meetings after hours						
(listed amount for 2 hours; 2 hour minimum)	\$193.00	\$201.00	6181	10416	434391	Miscellaneous Revenue
Tree Replacement In-Lieu Fee without Planning Development Application						
24-inch Box Tree Replacement In-lieu Fee	\$424.00	\$441.00	1001	13404	432055	Street Tree Fees
36-inch Box Tree Replacement In-lieu Fee	\$849.00	\$883.00	1001	13404	432055	Street Tree Fees
48-inch Box Tree Replacement In-lieu Fee	\$1,697.00	\$1,765.00	1001	13404	432055	Street Tree Fees
In-lieu fee does not include the additional tree removal permit fee.				13404		
	Value established by a certified arborist using the Guide for Plant Appraisal by the Council of Tree and Landscape Appraisers	Value established by a certified arborist using the Guide for Plant Appraisal by the Council of Tree and				
Tree Replacement In-Lieu Fee with a Planning Development Application		Landscape Appraisers	1001	13404	432055	Street Tree Fees
Art Permit Reviewed by Arts Commission	\$4,395.01	\$4,571.00	1001	12019	430606	Permits, Art in Private Development
Art in Private Development In-Lieu Fee	1.1% of construction valuation of eligible non- residential	1.1% of construction valuation of eligible non- residential	1111		432019	Other General Fees
	developments	developments	1113		432019	Other General Fees
General Plan Maintenance Fee - Applied to each building project issued (except residential remodels)	<u></u>	0.15%				
	of total construction valuation	of total construction valuation	1001	10405	432053	Plan Maintenance Fees
Park Dedication In-Lieu Fee - Average Fair Market						
Value per square foot						
SMC Ch. 18.10 - Residential subdivisions	\$134.00	\$160.00	2101	00001	432047	Park Dedication Fees-Subdivisions
SMC Ch. 19.74 - Multi-family residential rental housing	\$134.00	\$160.00	2103	00001	432037	Park Dedication Fees
Sense of Place Fee	\$1,346.00	\$1,386.00	3113	00001	432041	Sense of Place Fees - Tasman Crossing
Sense of Place Fee	\$2,576.00	\$2,653.00	3113	00001	432042	Sense of Place Fees - East Sunnyvale
Sense of Place Fee	\$0.98 per sq. ft.	\$1.00 per sq. ft.	3113	00001	432042	Sense of Place Fees - East Sunnyvale
Sense of Place Fee	\$1,346.00	\$1,386.00	3113	00001	432043	Sense of Place Fees - Fair Oaks Junction

* Per Government Code §66017, certain development processing fees and development impact fees are effective 60 days after adoption.

	Fiscal Year <u>2020/21</u>	Fiscal Year <u>2021/22</u>	Oracle <u>Fund</u>	Oracle <u>Program</u>	Natural <u>Account</u>	Natural Account <u>Title</u>
OTHER PLANNING ITEMS (cont'd)						
Expanded Noticing Fee						
500-foot radius	\$368.00	\$383.00	6181	10410	430715	Major Permit Application Fees - Other
1,000-foot radius	\$1,157.00	\$1,203.00	6181	10410	430715	Major Permit Application Fees - Other
2,000-foot radius	\$2,368.00	\$2,463.00	6181	10410	430715	Major Permit Application Fees - Other
Consultant Provided Special Studies or Services	As needed	As needed	1001	00001		
Consultant Provided Special Studies or Services: Staff Review (% of consulting fee)						
	10% minimum of	10% minimum of				
<u> </u>	\$1,727.00-	\$1,796.00	6181	10406	430715	Major Permit Application Fees - Other
4.02(1) DEVELOPMENT IMPACT FEES RELATED TO HOUSING						
Legacy Housing Mitigation Fees for Industrial Projects	*12 00					
SMC 19.22.035	\$12.00	\$12.50				
	per Applicable-	per Applicable				
(For projects subject to 19.22.035 & approved on or before 9/13/15)	Sq. Ft.	Sq. Ft.	2021	10503	432033	Housing Mitigation

	Fiscal Year <u>2020/21</u>	Fiscal Year <u>2021/22</u>	Oracle <u>Fund</u>	Oracle <u>Program</u>	Natural <u>Account</u>	Natural Account <u>Title</u>
SECTION 4.03 BUILDING DIVISION FEES						
4.03(a) GENERAL FEES						
Permit Issuance Each Permit or Combined Permit Issued	\$32.50	\$34.00	6181	10311	430708	Building Permits
Occupancy/Miscellaneous Inspections Any inspection for which no fee is otherwise prescribed	\$296.00	\$308.00	6181	10305	430607	Permits, Misc
Re-Inspection (Re-inspection fee may be assessed for each re-inspection when such portion of work is not complete or when corrections called for are not made. SMC 16.16.030)	\$296.00	\$308.00	6181	10305	430607	Permits, Misc
After hours inspection or plan check per hour (2 hour minimum)	\$204.00	\$212.00	6181	10305	432094	Special Inspection Reimbursement
Data Research Fees (per hour with 1/2 hour minimum)	<u>\$118.50</u>	\$123.00	6181	10308	430607	Permits, Misc
Request for Address Change	\$240.00	\$250.00	6181	10308	430607	Permits, Misc
Request for Copies of Professionally Designed Plans (per hour with 1/2 hour minimum)	\$118.50	\$123.00	6181	10308	430607	Permits, Misc
4.03(b) PLAN CHECK FEES						
Plan Check - % of Building Permit Fee	70%	70%	6181	10306	432092	Plan Check Fees
Energy Plan Check Fee - % of Building Permit Fee	10%	10%	6181	10306	432058	Energy Plan Check Fee
NOTE: When a single project contains identical floor plan types (model floor plans), the first plan type shall be charged at the full plan check and energy plan check fee and each repeat plan type shall be charged 50% of the plan check and energy plan check fees.						
Resubmittal plan check fee per hour (2 hour minimum) May be assessed when submittal documents are incomplete or changed. SMC 16.16.030	<u>\$204.00</u>	\$212.00	6181	10306	432092	Plan Check Fees

	Fiscal Year <u>2020/21</u>	Fiscal Year <u>2021/22</u>	Oracle <u>Fund</u>	Oracle <u>Program</u>	Natural <u>Account</u>	Natural Account <u>Title</u>
4.03(c) BUILDING PERMIT FEES						
Unless otherwise listed in this fee schedule, the fee for each building permit shall be as set forth in the 2001 California Building Code Table 1-A plus annual inflation. Current charges based on the aforementioned information are listed in <u>Attachment A</u> .	See Table in Attachment A	See Table in Attachment A	6181	10311	430708	Building Permits
Construction valuation, where applicable, shall be determined based on the table approved by the Director of Community Development, which is located in <u>Attachment B</u> .	See Table in Attachment B	See Table in Attachment B				
4.03(d) SMALL PROJECT/FIXED FEE PERMITS						
Temporary Building Permit/Temporary Occupancy	\$525.00	\$546.00	6181	10311	430714	Temporary building Permits
Re-roofing Permit						
0 - 3,000 square feet	\$280.00	\$291.00	6181	10311	430708	Building Permits
3,001 - 10,000 square feet	\$394.00	\$410.00	6181	10311	430708	Building Permits
Over 10,000 square feet	\$491.00	\$511.00	6181	10311	430708	Building Permits
Photovoltaic Systems						
Single Family or Duplex	\$270.00	\$281.00	6181	10311	430708	Building Permits
Grading Permit	\$228.00	\$227.00	(101	10211	(2071)	
Single Family or Duplex	<u>\$228.00</u>	\$237.00 \$1,019.00	6181	10311	430711	Grading Permits
All Others	\$780.00	\$1,019.00	6181	10311	430711	Grading Permits
Demolition permit	\$353.00	\$367.00	6181	10311	432052	Demolition Fees
Sign Permit	\$153.00	\$159.00	6181	10311	430608	Permits, Sign
5						
Plumbing, Residential						
per square foot	\$0.08	\$0.10	6181	10311	430713	Plumbing & Gas Permits
or minimum fee (whichever is greater)	\$100.00	\$104.00	6181	10311	430713	Plumbing & Gas Permits
Plumbing, Non-Residential						
per square foot	\$ 0.13	\$0.20	6181	10311	430713	Plumbing & Gas Permits
or minimum fee (whichever is greater)	\$ 299.00	\$311.00	6181	10311	430713	Plumbing & Gas Permits

	Fiscal Year 2 020/21	Fiscal Year <u>2021/22</u>	Oracle <u>Fund</u>	Oracle <u>Program</u>	Natural <u>Account</u>	Natural Account <u>Title</u>
SMALL PROJECT/FIXED FEE PERMITS (cont'd)						
Mechanical, Residential						
per square foot	\$0.08	\$0.10	6181	10311	430712	Mechanical Permits
or minimum fee (whichever is greater)	\$100.00	\$104.00	6181	10311	430712	Mechanical Permits
Mechanical, Non-Residential						
per square foot	\$ 0.13	\$0.20	6181	10311	430712	Mechanical Permits
or minimum fee (whichever is greater)	\$299.00	\$311.00	6181	10311	430712	Mechanical Permits
Electrical, Residential						
per square foot	\$0.08	\$0.10	6181	10311	430707	Electrical Permits
or minimum fee (whichever is greater)	\$100.00	\$104.00	6181	10311	430707	Electrical Permits
Electrical, Non-Residential						
per square foot	\$0.13	\$0.20	6181	10311	430707	Electrical Permits
or minimum fee (whichever is greater)	\$299.00	\$311.00	6181	10311	430707	Electrical Permits

NOTE: When a single piece of equipment is installed that requires more than one permit (plumbing, electrical, or mechanical permits) the permit fees may be reduced by 50% if only one inspection is required.

SECTION 4.04	FIRE PROTECTION ENGINEERING FEES	
--------------	----------------------------------	--

Single Family Residences. Permit fee based on % of the building permit fee from the building permit schedule.	70%	70%	6181	12902	430706	Fire Prev Construct Permits			
<u>Apartments, Condominiums, Townhouses.</u> Permit fee based on % of the building permit fee from the building permit fee schedule.	70%	70%	6181	12902	430706	Fire Prev Construct Permits			
<u>Nonresidential Buildings.</u> Permit fee based on % of the building permit fee from the building permit fee schedule.	70%	70%	6181	12902	430706	Fire Prev Construct Permits			
NOTE: Fire construction fees are all inclusive, e.g., underground systems, overhead fire sprinkler systems, fire suppression systems, smoke detectors, alarm & annunciation systems, kitchen ventilation systems.									
After hours inspection or plan check per hour (2 hour minimum)	\$204.00	\$212.00	6181	12902	430706	Fire Prev Construct Permits			
Resubmittal per hour (2 hour minimum)	\$204.00	\$212.00	6181	12902	430706	Fire Prev Construct Permits			
Inspection cancellation fee	\$264.00	\$275.00	6181	12902	430706	Fire Prev Construct Permits			
May be assessed for fire inspections when the work is not ready, there is nobody is on-site, or the inspection is cancelled with less than 24 hour notice.									
Re-Inspection	\$296.00	\$308.00	6181	12902	430706	Fire Prev Construct Permits			
(Re-inspection fee may be assessed for each re-inspection when such portion of work is not complete or when corrections called for are not made. SMC 16.16.030)									
New: After Hours Fire Protection Inspections - Contracted Service	N/A -	Actual Cost	6181	12902	430706	Fire Prev Construct Permits			

		Fiscal Year 2020/21	Fiscal Year 2021/22	Oracle Fund	Oracle Program	Natural Account	Natural Account Title
SEC:	TON 4.05 COPIES OF PRINTED MATERIAL				<u> </u>		
A.	Maps (plus postage, if mailed)						
	Zoning (color): 36" x 52"	\$78.50	\$82.00	6181	10308	434051	Sale of Publications/Printed Materials/Electronic Material
	General Plan Land Use and Transportation						
	(color) 11" x 17"	\$9.70	\$10.00	1001	10405	434051	Sale of Publications/Printed Materials/Electronic Material
	(color) 24" x 36"	\$78.50	\$82.00	1001	10405	434051	Sale of Publications/Printed Materials/Electronic Material
	(color) 36" x 60"	\$81.00	\$84.00	1001	10405	434051	Sale of Publications/Printed Materials/Electronic Material
	On Compact Disc						
	Zoning	\$23.50	\$24.00	6181	10308	434051	Sale of Publications/Printed Materials/Electronic Material
	General Plan	\$23.50	\$24.00	1001	10405	434051	Sale of Publications/Printed Materials/Electronic Material
	Flood Zone	\$23.50	\$24.00	6181	10308	434051	Sale of Publications/Printed Materials/Electronic Material
	Open Space	\$23.50	\$24.00	6181	10308	434051	Sale of Publications/Printed Materials/Electronic Material
B.	General Plan documents (plus postage, if mailed)						
	Color copy with 3-ring binder	\$102.50	\$107.00	1001	10405	434051	Sale of Publications/Printed Materials/Electronic Material
	Black and white copy	\$ 29.50	\$31.00	1001	10405	434051	Sale of Publications/Printed Materials/Electronic Material
	Specific Plans and Precise Plans	\$ 29.50	\$31.00	1001	10405	434051	Sale of Publications/Printed Materials/Electronic Material
	Housing Element	\$29.50	\$31.00	1001	10405	434051	Sale of Publications/Printed Materials/Electronic Material
	Retired Sub-elements	\$15.00	\$16.00	1001	10405	434051	Sale of Publications/Printed Materials/Electronic Material
	General/Specific Plans on Compact Disc	\$23.50	\$24.00	1001	10405	434051	Sale of Publications/Printed Materials/Electronic Material
C.	Design Guidelines (plus postage, if mailed)						
	(includes: Citywide, Industrial, Murphy Avenue, Single-						
	Family, Eichler, Taaffe-Frances and others as adopted)	\$12.00	\$12.50	6181	10308	434051	Sale of Publications/Printed Materials/Electronic Material
D.	Residential Construction Standards Book	\$7.90	\$8.20	6181	10308	434051	Sale of Publications/Printed Materials/Electronic Material
E.	Storm Drain Inlet Markers (Price Per Unit)	\$3.75	\$3.90	6181	10308	430607	Permits, Misc

	Fiscal Year 2020/21	Fiscal Year <u>2021/22</u>	Oracle <u>Fund</u>	Oracle <u>Program</u>	Natural <u>Account</u>	Natural Account <u>Title</u>
<u>SECTION 4.06</u> HOUSING DIVISION FEES 4.06(a) BELOW MARKET RATE (BMR) PROGRAM FEES						
A. <u>BMR Tenant-Employee Recertification</u> Review annual BMR eligibility recertification forms of current BMR tenants who are also employees of the property owner/manager of the property and wish to continue renting a BMR unit (new tenancies of property management staff are no longer allowed). Issue a letter confirming or denying the applicant's continued eligibility to rent the BMR unit.	<u>\$100.00</u>	\$100.00	2023	10506	432034	BMR Fees
B. <u>BMR Program Eligibility Verification Fee</u> Review of applicant's documentation of household income, borrowing capacity, and first-time homebuyer status to determine if they are eligible to buy a BMR home. This eligibility verification allows buyers to begin viewing BMR homes when they become available, and/or sign up on a waiting list, if needed.	\$75.00	\$75.00	2023	10506	432034	BMR Fees
C. <u>Application Fee for Purchase of BMR Home</u> Review applicant's BMR Application to Purchase; proposed sales contract, financing; confirm eligibility to buy BMR; underwrite file. This fee is non- refundable, regardless of eligibility determination or applicant's ultimate decision to purchase or not.	\$ \$00.00	\$500.00	2023	10506	432034	BMR Fees
D. <u>BMR Purchase Escrow Fee</u> Preparation of City escrow instructions; final coordination with loan and escrow officers, buyer and seller, real estate agents; preparation of the BMR covenants, deeds of trust, and other legal forms; and ongoing associated expenses.	<u>\$500.00</u>	\$500.00	2023	10506	432034	BMR Fees
E. <u>BMR Refinance Application Fee</u> Review applications to refinance a BMR home; determine if any City loan pay-offs are required; underwrite proposed new loan for BMR affordability requirements; if approved, prepare City escrow documents and pay-off demand if applicable.	<u>\$400.00</u>	\$400.00	2023	10506	432034	BMR Fees

		Fiscal Year <u>2020/21</u>	Fiscal Year <u>2021/22</u>	Oracle <u>Fund</u>	Oracle <u>Program</u>	Natural <u>Account</u>	Natural Account <u>Title</u>
BFL	OW MARKET RATE (BMR) PROGRAM FEES (cont'd)						
F.	BMR In-Lie Urece Factorization (control of the control of the con						
	The total amount of the in-lieu fee equals 7% of the contract sales price or appraised market value, whichever is higher, of all market-rate units in the project. If the applicant is paying an in-lieu fee for a fractional unit only, the fee rate is adjusted pro-rata.	Calculated per Formula	Calculated per Formula	2023	10506	432046	BMR In Lieu Fees
G.	Affordable Housing Developer Agreement Preparation affordable housing density bonus and/or that are subject to SMC 19.67 (BMR Ownership Housing) but are not pursuing approval of an alternative compliance method under 19.67.090. The fee covers staff time to review program requirements and agreement terms with applicants review proposed unit selection and characteristics, costs for consultation with special housing counsel and/or in-house counsel as needed, and document preparation and recording.						
	BMR Ownership Agreement (Standard)	\$1,190.00	\$1,226.00	2023	10506	432034	BMR Fees
	Rental-Only Density Bonus Agreement	\$ 1,190.00	\$1,226.00	2023	10506	432034	BMR Fees
	Combo Agreement (BMR and Density Bonus, any type)	\$1,190.00	\$1,226.00	2023	10506	432034	BMR Fees
	Condo-Mapped Rental Project BMR Agreement	\$1,190.00	\$1,226.00	2023	10506	432034	BMR Fees
	(Applies BMR ownership requirement to rental projects with condo mans. BMR requirement is						

projects with condo maps. BMR requirement is deferred until sale of condos.)

	Fiscal Year <u>2020/21</u>	Fiscal Year <u>2021/22</u>	Oracle <u>Fund</u>	Oracle <u>Program</u>	Natural <u>Account</u>	Natural Account <u>Title</u>
DEPARTMENT OF FINANCE						
SECTION 5.01 UTILITY BILLING DEPOSITS						
Customers receiving or applying to receive garbage and/or sewer service only	An amount equivalent to the established charges for utility services for 2 billing periods		6101	00001		
SECTION 5.02 BUSINESS LICENSES						
For business license tax information, please refer to Attachment C.						
Auctioneer's Permit	<u>\$205.00</u>	\$245.00	1001	11305	430607	Permits, Misc
Replacement license/Business information screen print	A fee not to exceed the cost of issuance	A fee not to exceed the cost of issuance	1001	11305	413511	Business License Tax
Business license tax report:						
Electronic	A fee not to exceed the cost of issuance	A fee not to exceed the cost of issuance	1001	11305	434051	Sale of Publications/Printed Materials/Electronic Material
Hard-copy	A fee not to exceed the cost of issuance	A fee not to exceed the cost of issuance	1001	11305	434051	Sale of Publications/Printed Materials/Electronic Material
SECTION 5.03 BINGO FEES (SMC Ch. 9.37)						
Application for License Denied License Refund License Renewal	\$50.00 \$25.00 \$50.00	\$50.00 \$25.00 \$50.00	1001 1001 1001	11305 11305 11305	430656 430656 430656	Bingo Permits Bingo Permits Bingo Permits

(NOTE: Bingo fees are subject to limitations set forth in Penal Code Section 326.5.)

	Fiscal Year <u>2020/21</u>	Fiscal Year <u>2021/22</u>	Oracle <u>Fund</u>	Oracle <u>Program</u>	Natural <u>Account</u>	Natural Account <u>Title</u>
DEPARTMENT OF LIBRARY AND RECREATION SERVICES						
SECTION 6.01 LIBRARY FEES						
A. <u>Fees</u>						
Replacement Cost for Lost or Damaged Item	Cost of Item as Represented in Library Record	Cost of Item as Represented in Library Record	1001	11901	432231	Library Fees
Processing Fee for Lost or Damaged Paperbacks, Boardbooks, Magazines	<u>\$5.00</u>	\$5.00	1001	11901	432231	Library Fees
Processing Fee for Lost or Damaged Items (Except Paperbacks, Boardbooks, Magazines)	\$12.00	\$12.00	1001	11901	432231	Library Fees
B. <u>Internet Payments</u>						
Library Fees Collected via Internet	As Described Above in Section 6.01 A and B	As Described Above in Section 6.01 A	1001	11901	431131	Library Fines
SECTION 6.02 ACTIVITY AND FACILITY USE FEES						
The Director of Library and Recreation Services is authorized to administratively establish Activity and Facility Use Fee Schedules for recreation activities and services not otherwise specified in this document. Schedules shall be established based upon market conditions and City Council adopted policies to ensure fairness and accessibility while attaining fiscal self-sufficiency. Schedules shall be published and available to the public.						
SECTION 6.03 COMMUNITY SPECIAL EVENT FEES						
Application Fee-Minor *	\$33.50	\$33.50	1001	12017	434391	Miscellaneous Revenue
Application Fee-Major *	\$134.00	\$134.00	1001	12017	434391	Miscellaneous Revenue
Refundable Damage Deposit **	\$585.00- \$5,853.00-	\$585.00 \$5,853.00	1001			

* Other fees may apply before a Special Event Permit is issued. In addition to the costs of inspections and other City services (i.e. Public Safety), other fees such as permit fees will apply for tents, stages, etc. Depending on the type of event, respective fees may vary.

** The Refundable Damage Deposit ranges from \$568 - \$5,683 depending on the facility(ies) being used and the scope of the event.

05/26/2021	Fiscal Year 2020/21	Fiscal Year <u>2021/22</u>	Oracle <u>Fund</u>	Oracle <u>Program</u>	Natural <u>Account</u>	Attachment 1 Page 20 of 82 _{Natural Account} <u>Title</u>
DEPARTMENT OF PUBLIC SAFETY						
SECTION 7.01 COPIES OF MATERIALS						
A. Copy of an incident report.	\$0.10 per page	\$0.10 per page	1001	12801	432129	Other Public Safety Fees
EXEMPTION. One copy of the report shall be						
furnished to a victim of the crime at no charge.						
 B. Informal Traffic Discovery (California (CA) Penal Code, Section 1054.1) 						
Copy of Video (DVD)	\$1.00 + \$25.00 Research Free \$1.00	0 + \$25.00 Research Fee	1001	12801	432129	Other Public Safety Fees
Photographs - Printed/Paper	\$1.00 each	\$1.00 each	1001	12801	432129	Other Public Safety Fees
Photographs - Digital (CD)	\$2.00-	\$2.00	1001	12801	432129	Other Public Safety Fees
Audio Recording	\$5.00 each	\$5.00 each	1001	12801	432129	Other Public Safety Fees
Documents	\$0.10 per page	\$0.10 per page	1001	12801	432129	Other Public Safety Fees
C. Public Records Request						
(California Government Code, Section 6253.9(b))						
Copies on Compact Discs (CD)	\$2.00-	\$2.00	1001	12801	432129	Other Public Safety Fees
Photographs - Printed/Paper	\$1.00 each	\$1.00 each	1001	12801	432129	Other Public Safety Fees
Photographs - Digital (CD)	\$2.00 -	\$2.00	1001	12801	432129	Other Public Safety Fees
Audio or Video Recording	\$5.00 each	\$5.00 each	1001	12801	432129	Other Public Safety Fees
Documents (Including Address Searches)	\$0.10 per page	\$0.10 per page	1001	12801	432129	Other Public Safety Fees
 Public Records Request - Electronic Records (California Government Code, Section 6253.9(b)) "The requester shall bear the cost of producing a copy of the record, including the cost to construct a record, and the cost of programming and computer services necessary to produce a copy of the record when either of the following applies: The request would require data compilation, extraction, or programming to produce the record." 	<u>Actual Cost</u>	Actual Cost	1001	12801	432129	Other Public Safety Fees
E. Civil Subpoena Fees - Document Production (California Evidence Code, Section 1563) Copy of Video (DVD)	<u>\$1.00 each + \$24.00 per hour</u> \$1.00 Administrative Fee	0 each + \$24.00 per hour Administrative Fee	1001	12801	432129	Other Public Safety Fees
Photographs	\$1.00 each + \$24.00 per hour \$1.00 Administrative-Fee	Administrative Fee	1001	12801	432129	Other Public Safety Fees
Audio Recording	\$5.00 cach + \$24.00 per hour \$5.00 Administrative Fee	Administrative Fee	1001	12801	432129	Other Public Safety Fees
Documents	\$0.10 per page + \$24.00 per \$0.1 hour Administrative Fee	10 per page + \$24.00 per hour Administrative Fee	1001	12801	432129	Other Public Safety Fees

		Fiscal Year 2020/21	Fiscal Year <u>2021/22</u>	Oracle <u>Fund</u>	Oracle <u>Program</u>	Natural <u>Account</u>	Natural Account <u>Title</u>
SEC	TION 7.02 POLICE SERVICES						
A.	Civil Subpoena Fees - Personal Appearance (California Government Code, Section 68096.1) Deposit per subpoena per day	\$ 275.00-	\$275.00	1001			
	Actual cost including all salary, benefits, and travel expenses	Actual Cost	Actual Cost	1001	12801	432124	Civil Subpoena Fees
В.	Vehicle Mechanical or Registration Violation Citation Correction Verification (Fix-it Ticket sign off) Applies to non-residents, and residents whose citation was issued by an outside agency.	\$ 33.00 -	\$34.00	1001	12801	432129	Other Public Safety Fees
<u>SEC</u>	TION 7.03 OTHER PERMITS AND SERVICES (not including State pass-through costs)						
A.	Concealed Weapons Permit (CA Penal Code, Section 26190(b)(1) and (2)) 20% to be collected at time of application.						
	80% to be collected at issuance of permit.	\$100.00-	\$100.00	1001	12704	430681	Concealed Weapon Permits
В.	Amend an Existing License (CA Penal Code, Section 26190(e)(1)	<u>\$10.00</u>	\$10.00	1001	12704	430681	Concealed Weapon Permits
C.	Concealed Weapons Permit Renewal (CA Penal Code, Section 26190(c))	<u>\$25.00-</u>	\$25.00	1001	12704	430681	Concealed Weapon Permits
D.	Secondhand Dealer/Pawnbroker Permit - One Owner						
	(CA Business & Professions Code, Section 21625 - 21647)	\$542.00	\$564.00	1001	12704	430655	Secondhand Dealer/Pawnbroker Permits
	Additional Owner(s) (each)	\$126.00	\$131.00	1001	12704	430655	Secondhand Dealer/Pawnbroker Permits
	Permit Renewal	\$4 69.00	\$488.00	1001	12704	430655	Secondhand Dealer/Pawnbroker Permits
	DOJ New Dealer Application Fee*	\$300.00-	\$300.00	1001	12704	430655	Secondhand Dealer/Pawnbroker Permits
	DOJ Renewal Fee*	\$300.00-	\$300.00	1001	12704	430655	Secondhand Dealer/Pawnbroker Permits

* Fee set by California Department of Justice

		Fiscal Year 2020/21	Fiscal Year <u>2021/22</u>	Oracle <u>Fund</u>	Oracle <u>Program</u>	Natural <u>Account</u>	Natural Account <u>Title</u>
отн	ER PERMITS AND SERVICES (cont'd)						
E.	Clearance Letter / Records Check for:						
	(CA Penal Code, Section 13300(f))						
	Non-Federal Agency or Individual						
	Exemptions: Fee does not apply to Law Enforcement	\$35.00-	\$35.00	1001	12801	432129	Other Public Safety Fees
F.	Firearms Sales Permit (New)	\$294.00	\$306.00	1001	12704	430682	Firearm Sales Permits
	Additional Owner(s) (Each)	\$126.00	\$131.00	1001	12704	430682	Firearm Sales Permits
	Firearms Sales Permit (Renewal)	\$167.00	\$174.00	1001	12704	430682	Firearm Sales Permits
G.	Firearms Seizure Fee (per incident)						
	(CA Penal Code, Section 33880)	Actual Cost	Actual Cost	1001	12704	430683	Firearm Seizure Permits
H.	Officer Contract Overtime						
	Each Hour	\$177.04	\$184.00	1001	835160	432125	Police Contract Overtime
	Administrative Fee - Per Event	\$101.00	\$105.00	1001	835160	432125	Police Contract Overtime
	(Fee does not apply to Schools and Non-Profits)						
I.	K-9 Officer Deployment						
	Instate (outside Santa Clara County)						
	Officer Time - Each hour	\$ 224.19	\$233.00	1001	835160	422851	Other Intergovernmental Grants/Contributions
	Travel Expenses (mileage, lodging, per diem)	Actual Cost	Actual Cost	1001	835160	422851	Other Intergovernmental Grants/Contributions
	Out of State						
	Officer Time - Each hour	\$224.19	\$233.00	1001	835160	422851	Other Intergovernmental Grants/Contributions
	Canine transportation and per diem	Actual Cost	Actual Cost	1001	835160	422851	Other Intergovernmental Grants/Contributions
	Travel Expenses (mileage, lodging, per diem)	Actual Cost	Actual Cost	1001	835160	422851	Other Intergovernmental Grants/Contributions
J.	Peddler/Solicitor Permit (SMC Ch. 5.28)	\$239.00	\$249.00	1001	12704	430654	Solicitor Permits
К.	Juvenile Diversion Fees	\$20.00-	\$20.00	1001	12303	431056	Juvenile Diversion Fines
L.	Parking Permit - City Owned Lot (RTC 16-0871)						
	Daily Permit						
	Mathilda off-ramp - Southbound	\$4.00	\$4.00	1001	13103	432202	Other General Parking Fees
	South Mathilda Overpass	\$4.00	\$4.00	1001	13103	432202	Other General Parking Fees
	Evelyn Avenue Lot	\$4.00	\$4.00	1001	13103	432202	Other General Parking Fees
	North Mathilda Overpass	\$3.00	\$3.00	1001	13103	432202	Other General Parking Fees
M.	Explosives Handling Permit (Includes Background per 12101-12015 H&S)	\$122.00	\$127.00	1001	12704	430689	Other Safety Related Permits
	(Fee for one individual to be processed)	φ122.00 ⁻	¢127.00	1001	12/04	450007	Other Salety Related Fenflits
	· * /						

		Fiscal Year <u>2020/21</u>	Fiscal Year <u>2021/22</u>	Oracle <u>Fund</u>	Oracle <u>Program</u>	Natural <u>Account</u>	Natural Account <u>Title</u>
SECT	ION 7.04 RESPONSE FEES						
	ION 7.04(a) EXCESSIVE / EXTRAORDINARY DPS RESPONSE Ch. 9.45, 9.47 and 9.50)						
A.	Direct costs arising due to an extraordinary DPS response. Actual cost based on the incident, not to exceed (per incident):	Actual Cost	Actual Cost	1001	12702	432126	Extraordinary Public Safety Response
	<u>ION 7.04(b)</u> ALARMS Ch. 9.90)						
А.	Alarm Users Permit						
	Residential or Home Based Business (Annual)	\$35.00-	\$35.00	1001	12704	432129	Other Public Safety Fees
	Businesses (Annual)	\$70.00-	\$70.00	1001	12704	432129	Other Public Safety Fees
	Permit renewal - Late Fee	\$25.00-	\$25.00	1001	12704	431012	Late Payment/Delinquency Penalty
В.	False Burglar Alarm Fee						
	3rd and 4th occurrence during a 12-month period	\$200.00-	\$200.00	1001	12704	432121	False Alarm Fees
	5th-7th occurrence during a 12-month period	\$350.00-	\$350.00	1001	12704	432121	False Alarm Fees
	8th-10th occurrence during a 12-month period	\$500.00-	\$500.00	1001	12704	432121	False Alarm Fees
	Each response above 10 during a 12-month period	\$750.00-	\$750.00	1001	12704	432121	False Alarm Fees
C.	False Fire Alarm Fee						
	3rd and 4th occurrence during a 12-month period	\$200.00-	\$200.00	1001	12704	432121	False Alarm Fees
	5th-7th occurrence during a 12-month period	\$350.00-	\$350.00	1001	12704	432121	False Alarm Fees
	8th-10th occurrence during a 12-month period	\$ 500.00-	\$500.00	1001	12704	432121	False Alarm Fees
	Each response above 10 during a 12-month period	\$750.00-	\$750.00	1001	12704	432121	False Alarm Fees
	ION 7.05 VEHICLE RELEASE FEE le Code Section 22850.5 and SMC Title 10)						
	Vehicle Release Fee	\$ 150.00	\$156.00	1001	12801	432122	Vehicle Release Fees
	Post Storage Hearing Fee (applies only when the owner of the vehicle has made a written						
	request for a hearing)	\$119.00	\$124.00	1001	12801	432122	Vehicle Release Fees
	Repossessions (CA Gov. Code 41612) Repossessions Fine (if not paid within 3 days)	\$15.00-	\$15.00	1001	12801	432122	Vehicle Release Fees
	(CA Gov. Code 41612)	\$50.00-	\$50.00	1001	12801	432122	Vehicle Release Fees

		Fiscal Year <u>2020/21</u>	Fiscal Year <u>2021/22</u>	Oracle <u>Fund</u>	Oracle <u>Program</u>	Natural <u>Account</u>	Natural Account <u>Title</u>
	TION 7.06 A ADULT ENTERTAINMENT						
(SMC	C Ch. 9.40)						
А.	Adult Establishment License						
	Application (includes background for first owner)	\$ 5,284.00	\$5,495.00	1001	12704	430651	Adult Entertainment Permits
	Annual Renewal (includes background for first owner)	\$5,186.00	\$5,393.00	1001	12704	430651	Adult Entertainment Permits
	Additional Owner(s) (Each)	\$126.00	\$131.00	1001	12704	430651	Adult Entertainment Permits
SEC	TION 7.06 B & C MASSAGE ESTABLISHMENTS						
	9.41 and CA Business & Professions Code 4612)						
B.	Massage Establishment License (Not Certified with CAMTC)						
Б.	Fixed Location (on premise with or without outcall services)						
	Application (includes background for one owner)	\$1,317.00	\$1,370.00	1001	12704	430652	Massage Establishment Permits
	Annual Renewal	\$1,246.00	\$1,296.00	1001	12704	430652	Massage Establishment Permits
	Additional Owner(s) initial application (Each)	\$126.00	\$131.00	1001	12704	430652	Massage Establishment Permits
	Sole Proprietor *						
	Application (includes background for one owner)	\$506.00	\$526.00	1001	12704	430652	Massage Establishment Permits
	Annual Renewal	\$506.00	\$526.00	1001	12704	430652	Massage Establishment Permits
	Outcall Only (no on-premise service or treatment of clients) Application (includes background for one owner)	\$187.00	\$194.00	1001	12704	430652	Massage Establishment Permits
	Annual Renewal	\$159.00	\$165.00	1001	12704	430652	Massage Establishment Permits
	Additional Owner(s) initial application (Each)	\$78.00	\$81.00	1001	12704	430652	Massage Establishment Permits
	Amendments	\$32.00	\$33.00	1001	12704	430652	Massage Establishment Permits
	/ monuments	\$32.00	\$55.00	1001	12704	430032	wassage Establishment Permits
C.	Massage Establishment License (Owner CAMTC Certified)						
	Fixed Location (on premise with or without outcall services)						
	Application (single owner)	\$1,246.00	\$1,296.00	1001	12704	430652	Massage Establishment Permits
	Annual Renewal	\$1,246.00	\$1,296.00	1001	12704	430652	Massage Establishment Permits
	Additional Owner(s) initial application (Each)	\$126.00	\$131.00	1001	12704	430652	Massage Establishment Permits
	Sole Proprietor* - New or Renewal	\$436.00	\$453.00	1001	12704	430652	Massage Establishment Permits
	Outcall Only (no on-premise service or treatment of clients)	\$114.00	\$110.00	1001	10704	120/22	
	Application (single owner) Annual Renewal	\$114.00 \$114.00	\$119.00 \$119.00	1001 1001	12704 12704	430652 430652	Massage Establishment Permits Massage Establishment Permits
	Annual Renewal Additional Owner(s) or Employee** initial application (Each)	<u>\$114.00</u> <u>\$10.00</u>	\$119.00	1001	12704	430652 430652	Massage Establishment Permits Massage Establishment Permits
	Additional Owner(s) of Employee — initial application (Each)	φ 10.00	\$10.00	1001	12/04	450052	wassage Establishment Permits
	Amendments	\$32.00	\$33.50	1001	12704	430652	Massage Establishment Permits

CAMTC (California Massage Therapy Council)

* Sole proprietor is defined as having one or no employees

** Additional Employees must be CAMTC Certified

		Fiscal Year <u>2020/21</u>	Fiscal Year 2021/22	Oracle <u>Fund</u>	Oracle <u>Program</u>	Natural <u>Account</u>	Natural Account <u>Title</u>
SECTION 7.0	7 TAXICAB FRANCHISES (SMC Ch. 5.36)						
A. Francl	hise Fees						
Applic	cation	\$3,150.00-	\$3,276.00	1001	12704	414511	Franchise Fees
Additi	ional Owner(s) (Each)	\$162.00	\$168.00	1001	12704	414511	Franchise Fees
Renev	val	\$3,077.00-	\$3,200.00	1001	12704	414511	Franchise Fees
B. 2-Yea	r Driver's Permit Fees						
	cation	\$352.00-	\$366.00	1001	12704	430653	Taxi Driver and Vehicle Permits
Renev	val fee	\$280.00	\$291.00	1001	12704	430653	Taxi Driver and Vehicle Permits
Re-tes	st Fee	\$101.00	\$105.00	1001	12704	430653	Taxi Driver and Vehicle Permits
Chang	ge of Company	\$101.00	\$105.00	1001	12704	430653	Taxi Driver and Vehicle Permits
	Fee - Driver's License Renewal SMC 5.36.340; renewal ation must be submitted 30 days before permit expires	\$ 250.00	\$250.00	1001	12704	430653	Taxi Driver and Vehicle Permits
C. <u>Vehic</u>	le Fee						
Per V	ehicle Annual Fee	\$325.00-	\$338.00	1001	12704	430653	Taxi Driver and Vehicle Permits
SECTION 7.0	8 FIRE PREVENTION PERMITS AND FEES						
Public Schools	are exempt from Permit Fees						
105.6.1 CFC	Aerosol products. To store or handle an aggregate quantity of Level 2 or Level 3 aerosol products in excess of 500 pounds net weight (Annual)						
	Initial	\$1,029.00 \$751.00	\$1,070.00 \$781.00	1001 1001	12903 12903	430622 430622	Hazardous Materials Permits Hazardous Materials Permits
	Renewal	÷751.00-	\$781.00	1001	12903	430622	Hazardous Materiais Permits
105.6.2 CFC	Amusement building. An operational permit is required to operate a special amusement building.						
	Initial	\$587.00	\$610.00	1001	12903	430629	Other Fire Prevention Permits
	Renewal	\$514.00-	\$535.00	1001	12903	430629	Other Fire Prevention Permits
16.52.105(t) SMC; 105.7.2 CFC	Battery systems. A permit is required to install, or operate a stationary battery system regulated in Section 608.						
	Initial	\$1,029.00 \$751.00	\$1,070.00	1001	12903	430622	Hazardous Materials Permits
	Renewal	\$751.00-	\$781.00	1001	12903	430622	Hazardous Materials Permits

		Fiscal Year <u>2020/21</u>	Fiscal Year <u>2021/22</u>	Oracle <u>Fund</u>	Oracle <u>Program</u>	Natural <u>Account</u>	Natural Account <u>Title</u>
FIRE PREVEN	FION PERMITS AND FEES (cont'd)						
16.52.105 (v) SMC; 105.7.5 CFC	Emergency responder radio coverage systems. An operational permit is required to maintain an emergency responder radio coverage system in accordance with CFC Section 510. Plan Check Initial						
	Plan Check Initial Plan Check Resubmittal	\$550.00	\$572.00	1001	12903	430629	Other Fire Prevention Permits
	Coverage Validation	\$331.00 £400 xxx fb xxx	\$344.00	1001	12903	430629	Other Fire Prevention Permits
	5	\$400 per floor \$400 per amplifier + \$400 per \$4	\$400 per floor	1001	12903	430629	Other Fire Prevention Permits
	Initial Acceptance Test (per floor fee applicable to ground floor)	5400 per ampliner + 5400 per 54	floor	1001	12903	430629	Other Fire Prevention Permits
	Annual Acceptance Test (per floor fee applicable	\$400 per amplifier + \$400 per \$4	400 per amplifier + \$400 per				
	to ground floor)	floor	floor	1001	12903	430629	Other Fire Prevention Permits
	New: Annual Acceptance Test - After Hours Test (at customer request)	N/A	Actual Cost	1001	12903	430629	Other Fire Prevention Permits
16.52.105 (n) SMC	Explosives. An operational permit is required for the manufacture, storage handling, sale or use of any quantity of explosives, explosive materials, fire works or pyrotechnic special effects. (Annual) Initial Renewal	\$662.00- \$587.00-	\$688.00 \$610.00	1001 1001	12903 12903	430622 430622	Hazardous Materials Permits Hazardous Materials Permits
16.52.105 (w), (gg) SMC	Firefighter air replenishment system. A permit is required to maintain, install or modify a firefighter air replenishment system.	<u>\$441.00</u>	\$459.00	1001	12903	430629	Other Fire Prevention Permits
K101.2 CFC	uses. A temporary operational permit is required for haunted houses, ghost walks or similar amusement uses in accordance with SMC 16.52 Appendix K.	\$588.00-	\$612.00	1001	12903	430629	Other Fire Prevention Permits
16.52.105 (y) SMC	Hazardous material stabilization. A temporary permit is required to stabilize potentially unstable (reactive) hazardous materials.	\$588.00-	\$612.00	1001	12903	430629	Other Fire Prevention Permits
16.52.105 (z) SMC	Helicopter lifts. A temporary operational permit is required to move suspended loads via helicopter over populated areas.	\$ 590.00-	\$614.00	1001	12903	430629	Other Fire Prevention Permits

		Fiscal Year <u>2020/21</u>	Fiscal Year <u>2021/22</u>	Oracle <u>Fund</u>	Oracle <u>Program</u>	Natural <u>Account</u>	Natural Account <u>Title</u>
FIRE PREVE	NTION PERMITS AND FEES (cont'd)						
105.6.22 CFC	High-piled storage. An operational permit is required to use a building of portion thereof as a high-pile storage area exceeding 500 square feet.						
	High pile storage area of: 500 sq. fl. to 2499 sq. fl. (Annual)						
	Initial	\$993.00	\$1,033.00	1001	12903	430629	Other Fire Prevention Permits
	Renewal 2500 sq. fl. to 4999 sq. fl. (Annual)	<u>\$700.00-</u>	\$728.00	1001	12903	430629	Other Fire Prevention Permits
	Initial	\$993.00	\$1,033.00	1001	12903	430629	Other Fire Prevention Permits
	Renewal 5000 sq. ft. and over. (Annual)	<u>\$699.00-</u>	\$727.00	1001	12903	430629	Other Fire Prevention Permits
	Initial	\$993.00	\$1,033.00	1001	12903	430629	Other Fire Prevention Permits
	Renewal	\$699.00	\$727.00	1001	12903	430629	Other Fire Prevention Permits
105.6.23 CFC	Hot work operations. Fixed site equipment such as welding booths, portable equipment in a structure, or public exhibitions.		<u>.</u>				
	Initial	\$1,029.00- \$751.00-	\$1,070.00	1001	12903	430622	Hazardous Materials Permits
	Renewal	\$751.00	\$781.00	1001	12903	430622	Hazardous Materials Permits
105.6.24 CFC	Industrial Ovens. An operational permit is required for operation of industrial ovens regulated by Chapter 21.						
	Initial	\$626.00	\$651.00	1001	12903	430629	Other Fire Prevention Permits
	Renewal	\$551.00-	\$573.00	1001	12903	430629	Other Fire Prevention Permits
105.6.25 CFC	Lumber yards and woodworking plants. An operational permit is required for the storage or processing of lumber exceeding 100,000 board feet. (Annual)						
	Initial	<u>\$626.00-</u> \$550.00-	\$651.00 \$572.00	1001 1001	12903 12903	430629	Other Fire Prevention Permits
	Renewal	\$550.00	\$572.00	1001	12903	430629	Other Fire Prevention Permits
105.6.26 CFC	An operational permit is required to display, operate or demonstrate a liquid or gas fueled vehicles or equipment in assembly occupancies.	\$700.00 -	\$728.00	1001	12903	430629	Other Fire Prevention Permits
105.6.28 CFC	Magnesium. An operational permit is required to melt, cast, heat treat or grind more than 10 pounds of magnesium. (Annual)	E1 (20 20	et 072 00	1001	12002	120/22	
	Initial	\$1,029.00 \$753.00-	\$1,070.00	1001	12903	430622	Hazardous Materials Permits
	Renewal	\$/33.00-	\$783.00	1001	12903	430622	Hazardous Materials Permits

Attachment 1 Page 28 of 82

		Fiscal Year <u>2020/21</u>	Fiscal Year <u>2021/22</u>	Oracle <u>Fund</u>	Oracle <u>Program</u>	Natural <u>Account</u>	Natural Account <u>Title</u>
FIRE PREVEN	TION PERMITS AND FEES (cont'd)						
105.6.29 CFC	Misc. Combustible Storage. An operational permit is required to store in any building or upon any premises in excess of 2,500 cubic feet gross volume of combustible empty packing cases, boxes, barrels or similar containers, rubber tires, rubber cork or similar combustible material. Initial	\$515.00 \$441.00	\$536.00 \$459.00	1001	12903	430629	Other Fire Prevention Permits
	Renewal	\$441.00-	\$459.00	1001	12903	430629	Other Fire Prevention Permits
105.6.17 CFC SMC 16.52.105(p)	is required to accordance with Section 5707 of the Fire Code. Initial Renewal	\$826.00 \$826.00	\$859.00 \$859.00	1001 1001	12903 12903	430622 430622	Hazardous Materials Permits Hazardous Materials Permits
105.6.17 CFC SMC 16.52.105(p)	required to utilize a accordance with Section 5707 of the Fire Code. Initial Renewal	\$550.00 \$37.00	\$572.00 \$38.50	1001 1001	12903 12903	430622 430622	Hazardous Materials Permits Hazardous Materials Permits
	Note: The fire code official is authorized to charge a single mobile fueling site permit fee when multiple mobile fueling site permits are issued to the same entity at contiguous sites.						
105.6.30 CFC	Open burning. An operational permit is required for the kindling or maintaining of an open fire or a fire on any public street, alley, road, or other public or private ground. Instructions and stipulations must be adhered to. Exception: Recreational fires.						
	Initial	\$515.00 \$441.00	\$536.00 \$459.00	1001	12903	430629	Other Fire Prevention Permits
	Renewal	\$441.00	\$459.00	1001	12903	430629	Other Fire Prevention Permits
FIRE PREVEN	TION PERMITS AND FEES (cont'd)						
105.6.32 CFC	Open flames and candles. An operational permit is required to use open flames or candles in connection with assembly areas, dining areas of restaurants or drinking establishments.						
	Initial	\$515.00-	\$536.00	1001	12903	430629	Other Fire Prevention Permits
	Renewal	\$441.00-	\$459.00	1001	12903	430629	Other Fire Prevention Permits
16.52.105 (cc) SMC	Outdoor assembly event. A temporary permit is required to operate an outdoor assembly event (see definition - 1,000 or more attendees, or 100						
	confined).	<u>\$295.00</u>	\$307.00	1001	12903	430629	Other Fire Prevention Permits

Attachment 1 Page 29 of 82

		Fiscal Year <u>2020/21</u>	Fiscal Year <u>2021/22</u>	Oracle <u>Fund</u>	Oracle <u>Program</u>	Natural <u>Account</u>	Natural Account <u>Title</u>
FIRE PREVE	NTION PERMITS AND FEES (cont'd)						
105.6.34 CFC	Places of assembly. An operational permit is required to operate a place of assembly (occupancy of 50 or more). (Annual)						
	Occupancies of:						
	50 to 100						
	Initial	\$515.00-	\$536.00	1001	12903	430629	Other Fire Prevention Permits
	Renewal	\$440.00-	\$458.00	1001	12903	430629	Other Fire Prevention Permits
	101 to 300						
	Initial	\$515.00-	\$536.00	1001	12903	430629	Other Fire Prevention Permits
	Renewal	\$441.00-	\$459.00	1001	12903	430629	Other Fire Prevention Permits
	301+						
	Initial	\$515.00-	\$536.00	1001	12903	430629	Other Fire Prevention Permits
	Renewal	\$441.00-	\$459.00	1001	12903	430629	Other Fire Prevention Permits
16.52.105 (ff)	Temporary place of assembly. A temporary operational permit is required to use any building or structure, or portion thereof, other than established Group R-3 and Group A occupancies for assembly purposes where the occupant load is more than 50 persons.	\$514.00	\$535.00	1001	12903	430629	Other Fire Prevention Permits
	more than 50 persons.	\$514.00	\$555.00	1001	12905	450029	Other File Flevention Fermits
105.6.36 CFC	Pyrotechnic special effects material. An operational permit is required for use and handling of special effects material. Initial Renewal	<u>\$846.00</u> \$699.00	\$880.00 \$727.00	1001 1001	12903 12903	430629 430629	Other Fire Prevention Permits Other Fire Prevention Permits
105.6.38 CFC	Refrigeration equipment. An operational permit is required to operate a mechanical refrigeration unit or system regulated by Chapter 6 of the CFC. Initial Renewal	\$1,470.00 \$961.00	\$1,529.00 \$999.00	1001 1001	12903 12903	430622 430622	Hazardous Materials Permits Hazardous Materials Permits
105.6.39 CFC FIRE PREVE	Repair Garages and Motor Fuel dispensing facilities. An operational permit is required for the operation of repair garages and automotive, marine, and fleet motor fuel- dispensing facilities. NTION PERMITS AND FEES (cont'd)						
	One to two bays (Annual)	¢1 102 00	¢1 14C 00		10000	10.0 (00)	
	Initial	\$1,102.00 \$824.00	\$1,146.00 \$857.00	1001	12903	430622	Hazardous Materials Permits
	Renewal	\$624.00	\$857.00	1001	12903	430622	Hazardous Materials Permits
	Three to four bays (Annual)	¢1 102 00	¢1.146.00				
	Initial	\$1,102.00	\$1,146.00	1001	12903	430622	Hazardous Materials Permits
	Renewal	\$824.00	\$857.00	1001	12903	430622	Hazardous Materials Permits
	Five to nine bays (Annual)						
	Initial	\$1,240.00	\$1,290.00	1001	12903	430622	Hazardous Materials Permits
	Renewal	\$ 827.00	\$860.00	1001	12903	430622	Hazardous Materials Permits
	Ten or more bays (Annual)						
	Initial	\$1,240.00-	\$1,290.00	1001	12903	430622	Hazardous Materials Permits
	Renewal	\$827.00 -	\$860.00	1001	12903	430622	Hazardous Materials Permits

Attachment 1 Page 30 of 82

		Fiscal Year <u>2020/21</u>	Fiscal Year <u>2021/22</u>	Oracle <u>Fund</u>	Oracle <u>Program</u>	Natural <u>Account</u>	Natural Account <u>Title</u>
FIRE PREVE	ENTION PERMITS AND FEES (cont'd)						
105.6.4 CFC	Carnivals and Fairs. An operation permit is required to conduct a carnival or fair. After-hours review or inspection fee may apply.	\$ 295.00	\$307.00	1001	12903	430629	Other Fire Prevention Permits
105.6.41 CFC	Spraying or dipping. An operational permit is required to conduct a spraying or dipping operation utilizing flammable or combustible liquids or the application of combustible powders. (Annual) Initial Renewal	\$1,515.00 \$1,033.00	\$1,576.00 \$1,074.00	1001 1001	12903 12903	430622 430622	Hazardous Materials Permits Hazardous Materials Permits
105.6.46 CFC	Wood products. An operational permit is required to store chips, hogged material, lumber, or plywood in excess of 200 cubic feet. Initial Renewal	\$515.00 \$441.00	\$536.00 \$459.00	1001 1001	12903 12903	430629 430629	Other Fire Prevention Permits Other Fire Prevention Permits
105.6.47 CFC	Pyrotechnic/Special Effects/Aerial Display. To use pyrotechnic special effects open flame, use of flammable combustible liquids and gases, welding, and the parking of motor vehicles in any building or location for the purpose of motion picture, television and commercial production.	<u>\$847.00-</u>	\$881.00	1001	12903	430629	Other Fire Prevention Permits
105.6.5 CFC	Cellulose Nitrate. An operational permit is required to store, handle, or use cellulose nitrate film in a Group A occupancy. Initial Renewal	\$1,102.00 \$827.00	\$1,146.00 \$860.00	1001 1001	12903 12903	430622 430622	Hazardous Materials Permits Hazardous Materials Permits
105.6.6 CFC	Combustible Dust-producing operations. An operational permit is required to operate a grain elevator, flour starch mill, feed mill, or plant pulverizing aluminum, coal, cocoa, magnesium, spices, sugar or other material producing dusts. (Annual) Initial Renewal	\$1,102.00 \$827.00-	\$1,146.00 \$860.00	1001 1001	12903 12903	430622 430622	Hazardous Materials Permits Hazardous Materials Permits
FIRE PREVE	NTION PERMITS AND FEES (cont'd)						
105.6.7 CFC	Combustible fiber storage. An operational permit for the storage and handling of combustible fibers in quantities greater than 100 cubic feet. (Annual)						
	Initial Renewal	\$515.00 \$441.00	\$536.00 \$459.00	1001 1001	12903 12903	430629 430629	Other Fire Prevention Permits Other Fire Prevention Permits
	Kelewar	φπ1.00-	φ 1 59.00	1001	12703	430027	Other File Prevention Permits

		Fiscal Year <u>2020/21</u>	Fiscal Year <u>2021/22</u>	Oracle <u>Fund</u>	Oracle <u>Program</u>	Natural <u>Account</u>	Natural Account <u>Title</u>
FIRE PREVEN	TION PERMITS AND FEES (cont'd)						
105.6.9 CFC	Covered and open mall buildings. An operational permit (per occurrence) is required for:						
	A. The placement of retail fixtures and displays, concession equipment displays of highly combustible goods and similar items in the mall.						
	Initial	\$699.00	\$727.00	1001	12903	430629	Other Fire Prevention Permits
	Renewal	\$696.00	\$724.00	1001	12903	430629	Other Fire Prevention Permits
	B. The display of liquid or gas fired equipment in the mall.	\$coo.oo	\$707.00	1001	10000	100 (00)	
	Initial	\$699.00 \$696.00	\$727.00 \$724.00	1001	12903	430629	Other Fire Prevention Permits
	Renewal C. To use open-flame or flame-	\$696.00	\$724.00	1001	12903	430629	Other Fire Prevention Permits
	producing equipment in the mall.						
	Initial	\$699.00	\$727.00	1001	12903	430629	Other Fire Prevention Permits
	Renewal	\$696.00	\$724.00	1001	12903	430629	Other Fire Prevention Permits
105.7.16 CFC 105.6.43 CFC	Temporary membrane structures and tents. An operational permit is required to operate an air supported temporary membrane structure or a tent having an area in excess of 400 square feet.	<u>\$295.00-</u>	\$307.00	1001	12903	430629	Other Fire Prevention Permits
105.6 CFC 105.7 CFC	Temporary fire safety operations. Any permit (authorized under CFC 105.6 or 105.7) for a time period not exceeding six (6) months. After-hours review or inspection fee may apply.	<u>\$196.00-</u>	\$204.00	1001	12903	430629	Other Fire Prevention Permits
16.52.150 (g) SMC	Institutions. (Hospitals, Board and Care, Day Care, Residential Care). (Annual)						
	A. Commercial Day Care (15-49 persons)						
	Initial	\$515.00-	\$536.00	1001	12903	430629	Other Fire Prevention Permits
	Renewal	\$441.00	\$459.00	1001	12903	430629	Other Fire Prevention Permits
	B. Residential Care Facility (7 to 49 persons)						
	Initial	\$617.00-	\$642.00	1001	12903	430629	Other Fire Prevention Permits
	Renewal	\$441.00-	\$459.00	1001	12903	430629	Other Fire Prevention Permits
	C. Hospitals, Commercial Day Care/Res. Care (over 50 persons)						
	Initial	\$721.00-	\$750.00	1001	12903	430629	Other Fire Prevention Permits
	Renewal	\$441.00 -	\$459.00	1001	12903	430629	Other Fire Prevention Permits

Attachment 1 Page 32 of 82

	Fiscal Year <u>2020/21</u>	Fiscal Year <u>2021/22</u>	Oracle <u>Fund</u>	Oracle <u>Program</u>	Natural <u>A ccount</u>	Natural Account <u>Title</u>
FIRE PREVENTION PERMITS AND FEES (cont'd)						
Fire Prevention/Inspection/Service Fee						
Technology Fee (Annual per consolidated permit)	\$27.00	\$28.00	7027	12903	430629	Other Fire Prevention Permits
Fire Protection System Maintenance Testing and Inspection Electronic Report Submittal	\$15 per regulated system per \$ year	15 per regulated system per year	N/A	N/A	N/A	N/A
Inspections/Standby Time/Plan Review						
Work day after hours - Per hour	\$147.00	\$153.00	1001	12903	430629	Other Fire Prevention Permits
E.C. Standby Time - Per Hour	Actual Cost	Actual Cost	1001	12201	432361	Fire Inspection Fees
Fire Prevention Re-Inspection	\$147.00	\$153.00	1001	12903	430629	Other Fire Prevention Permits
Inspection cancellation fee without notice	\$260.00	\$270.00	1001	12903	430629	Other Fire Prevention Permits
Single Violations	\$217.00-	\$226.00	1001	12201	432361	Fire Inspection Fees
Multiple Violations	\$653.00	\$679.00	1001	12201	432361	Fire Inspection Fees
Apartment Buildings and Complexes. An inspection is required for the health and welfare of apartment residents.						
3-8 Units (Annual)	\$333.00-	\$346.00	1001	12201	432361	Fire Inspection Fees
9-19 Units (Annual)	\$349.00	\$363.00	1001	12201	432361	Fire Inspection Fees
20-49 Units (Annual)	\$446.00	\$464.00	1001	12201	432361	Fire Inspection Fees
50-149 Units (Annual)	\$829.00	\$862.00	1001	12201	432361	Fire Inspection Fees
150-299 Units (annual)	\$1,212.00	\$1,260.00	1001	12201	432361	Fire Inspection Fees
300+ Units (Annual)	\$1,594.00	\$1,658.00	1001	12201	432361	Fire Inspection Fees
E.C. Re-Inspection	\$159.00-	\$165.00	1001	12201	432361	Fire Inspection Fees
Hotels. An inspection is required for the health and welfare of hotel employees and guests.						
Less than 50 Units (Annual)	\$598.00-	\$622.00	1001	12201	432361	Fire Inspection Fees
50-149 Units (Annual)	\$1,075.00-	\$1,118.00	1001	12201	432361	Fire Inspection Fees
150-299 Units (Annual)	\$1,075.00-	\$1,118.00	1001	12201	432361	Fire Inspection Fees
300 + Units (Annual)	\$2,031.00	\$2,112.00	1001	12201	432361	Fire Inspection Fees
E.C. Re-Inspection	\$159.00	\$165.00	1001	12201	432361	Fire Inspection Fees
High Rises. An inspection of high rise buildings is required.						
Per Floor $\leq 40,000$ sq feet	\$441.00	\$459.00	1001	12201	432361	Fire Inspection Fees
Per Floor $> 40,000$ sq feet	\$441.00	\$459.00	1001	12201	432361	Fire Inspection Fees
E.C. Re-Inspection	\$154.00	\$160.00	1001	12201	432361	Fire Inspection Fees
Community Care State Licensing Pre-Inspection (HSC 13235)						
Pre-inspection of community care facility,						
residential care facility, or child day						
care facility. (Per hour)	<u>\$147.00</u>	\$153.00	1001	12903	430629	Other Fire Prevention Permits
Late Application Fee						
Upon failure to obtain required permit, failure to renew annual						
permit or failure to pay required fees; applicable 30 days after	20% of Dollar	20% of Dollar				
due date. (Per month)	Amount Owed	Amount Owed	1001	12903	431012	Late Payment/Delinquency Penalty

		Fiscal Year <u>2020/21</u>	Fiscal Year <u>2021/22</u>	Oracle <u>Fund</u>	Oracle <u>Program</u>	Natural <u>Account</u>	Natural Account <u>Title</u>
SECTION 7.09	9 HAZARDOUS MATERIALS AND CERTIFIED UNIFIED PROGRAM	AGENCIES (CUPA) PERMITS					
Sunnyvale's app (CUPA) for the responsibility w hazardous mate	California Environmental Protection Agency's approval of plication to serve as the Certified Unified Program Agency • City, the City of Sunnyvale assumes authority and within the City for the unified hazardous waste and erials management regulatory program established by Health le, Division 20, Chapter 6.11, Section 25404.						
Public Schools	are exempt from Permit Fees						
105.6.20 CFC	Toxic gases. To store, dispense, use or handle moderately toxic, toxic and highly toxic gases.						
	The fee is determined by the quantity of toxic gas stored on-site. Only one of the two fees listed below will apply at each facility. (Annual Fee)						
	Toxic and highly toxic gases and moderately toxic gas having a LC50 more than 3000 ppm in aggregate quantities below the maximum allowable quantity (MAQ).						
	Primary Secondary	\$1,347.00 \$625.00	\$1,401.00 \$650.00	1001 1001	12901 12901	430622 430622	Hazardous Materials Permits Hazardous Materials Permits
105.6.20 CFC	Toxic and highly toxic gases and moderately toxic gases having a LC50 less than or equal to 3000 ppm in aggregate quantities exceeding the maximum allowable quantity (MAQ).						
	Primary	\$1,761.00- \$822.00-	\$1,831.00 \$855.00	1001 1001	12901 12901	430622 430622	Hazardous Materials Permits Hazardous Materials Permits
	Secondary Toxic Gas Closure Plan. To review and process a closure plan for facilities using regulated gases. (Each)	\$2,202.00-	\$2,290.00	1001	12901	430622	Hazardous Materials Permits
20.10.50 SMC	Underground Tank Removal or Decommissioning. To remove or decommission any flammable liquid, combustible liquid, or hazardous chemical tank. (Per tank occurrence)	\$2,090.00 -	\$2,174.00	1001	12901	430621	CUPA Permits
105.6.2 CFC	Carbon Dioxide Beverage Dispensing, Required for carbon dioxide systems used in beverage dispensing applications having more than 100 pounds of carbon dioxide. Primary	<u> </u>	\$1,035.00	1001	12901	430622	Hazardous Materials Permits
	Primary Secondary	\$463.00	\$482.00	1001	12901	430622 430622	Hazardous Materials Permits Hazardous Materials Permits

Attachment 1 Page 34 of 82

		Fiscal Year <u>2020/21</u>	Fiscal Year <u>2021/22</u>	Oracle <u>Fund</u>	Oracle <u>Program</u>	Natural <u>Account</u>	Natural Account <u>Title</u>
HAZARDOUS 105.6.20 CFC 20.10.50 SMC 16.52.105 SMC	MATERIALS AND CUPA PERMITS (cont'd) <u>SMALL QUANTITIES.</u> To store or handle up to and including 500 lbs. as a solid, up to and including 55 gallons as a liquid, and up to and including 200 cubic feet as a compressed gas at standard temperature and pressure:						
	For up to two categories of the following Department of Transportation Hazard Categories. (Annual)						
	Primary	\$907.00 \$423.00	\$943.00 \$440.00	1001	12901	430622	Hazardous Materials Permits
	Secondary	\$423.00	\$440.00	1001	12901	430622	Hazardous Materials Permits
	For three or more categories of the following Department of Transportation Hazard Categories. (Annual)	\$1.074.00	£1.117.00	1001	12001	120/22	
	Primary	\$1,074.00 \$500.00-	\$1,117.00	1001	12901	430622	Hazardous Materials Permits
	Secondary	\$300.00	\$320.00	1001	12901	430622	Hazardous Materials Permits
20.10.50 SMC, 105.6.20 CFC 16.52.105 SMC	by the California Fire Code, SMC or Chapter 6.95 of Division 20 of the Health & Safety Code that are not categorized by the Department of Transportation:						
	For up to two regulated hazard classes						
	Primary	\$939.00-	\$977.00	1001	12901	430622	Hazardous Materials Permits
	Secondary	\$ 436.00-	\$453.00	1001	12901	430622	Hazardous Materials Permits
	For three or more regulated hazard classes						
	Primary	<u>\$1,074.00</u>	\$1,117.00	1001	12901	430622	Hazardous Materials Permits
	Secondary	\$500.00-	\$520.00	1001	12901	430622	Hazardous Materials Permits

Hazardous Class Table:

Class Materials

2.1 Flammable Gas

2.2 Non-Flammable Compressed Gas

2.3 Poisonous Gas

3 Flammable (and Combustible) Liquids

4.1 Flammable Solids

4.2 Spontaneously Combustible

4.3 Dangerous When Wet

5.1 Oxidizer

5.2 Organic Peroxide

6.1 Poison Materials

6.2 Infectious Substances (Etiological Agents)

8 Corrosives

9 Miscellaneous Hazardous Materials

		Fiscal Year <u>2020/21</u>	Fiscal Year <u>2021/22</u>	Oracle <u>Fund</u>	Oracle <u>Program</u>	Natural <u>Account</u>	Natural Account <u>Title</u>
HAZARDOUS	S MATERIALS AND CUPA PERMITS (cont'd)						
20.10.50 SMC 105.6.20 CFC 16.52.105 SMC	HAZARDOUS MATERIALS BUSINESS PLAN (HMBP)						
10.52.105 BMC	LARGE (HMBP) QUANTITIES. To store or						
	handle quantities in excess of the foregoing of any regulated materials which are categorized by Department of Transportation.						
	2.1 Flammable Gas						
	Quantity Range 1 & 2 (Annual)						
	Primary	\$ 937.00	\$974.00	1001	12901	430621	CUPA Permits
	Secondary	\$436.00-	\$453.00	1001	12901	430621	CUPA Permits
	Quantity Range 3, 4, 5 (Annual)						
	Primary	\$1,212.00-	\$1,260.00	1001	12901	430621	CUPA Permits
	Secondary	\$564.00	\$587.00	1001	12901	430621	CUPA Permits
	2.2 Non-Flammable Compressed Gas						
	Quantity Range 1 & 2 (Annual)						
	Primary	\$937.00-	\$974.00	1001	12901	430621	CUPA Permits
	Secondary	\$ 436.00	\$453.00	1001	12901	430621	CUPA Permits
	Quantity Range 3, 4, 5 (Annual)						
	Primary	\$1,212.00	\$1,260.00	1001	12901	430621	CUPA Permits
	Secondary	\$564.00	\$587.00	1001	12901	430621	CUPA Permits
	2.3 Poison Gas						
	Quantity Range 1 & 2 (Annual)	\$025.00	0.54.00				
	Primary	\$937.00 \$436.00	\$974.00 \$453.00	1001	12901	430621	CUPA Permits
	Secondary	\$430.00-	\$453.00	1001	12901	430621	CUPA Permits
	Quantity Range 3, 4, 5 (Annual)	\$1,212.00	¢1 2(0 00		10001	100 (01	
	Primary	\$1,212.00 \$564.00	\$1,260.00	1001	12901	430621	CUPA Permits
	Secondary		\$387.00	1001	12901	430621	CUPA Permits
	3 Flammable (and Combustible) Liquids						
	Quantity Range 1 & 2 (Annual)	\$937.00	\$974.00	1001	12901	430621	CUPA Permits
	Primary Secondary	\$436.00	\$453.00	1001 1001	12901	430621	CUPA Permits CUPA Permits
	•	÷+50.00-	\$+55.00	1001	12901	450021	COPA Pennits
	Quantity Range 3, 4, 5 (Annual) Primary	\$1,212.00	\$1,260.00	1001	12901	430621	CUPA Permits
	Secondary	\$564.00	\$587.00	1001	12901	430621	CUPA Permits
	4.1 Flammable Solids		\$307100	1001	12901	450021	COLATCHING
	Quantity Range 1 & 2 (Annual)						
	Primary	\$937.00	\$974.00	1001	12901	430621	CUPA Permits
	Secondary	\$436.00-	\$453.00	1001	12901	430621	CUPA Permits
	Quantity Range 3, 4, 5 (Annual)				12701		correction and set
	Primary	\$1,212.00-	\$1,260.00	1001	12901	430621	CUPA Permits
	Secondary	\$564.00-	\$587.00	1001	12901	430621	CUPA Permits

		Fiscal Year <u>2020/21</u>	Fiscal Year <u>2021/22</u>	Oracle <u>Fund</u>	Oracle <u>Program</u>	Natural <u>Account</u>	Natural Account <u>Title</u>
HAZARDOUS MATERIALS A	AND CUPA PERMITS (cont'd)						
	aneously Combustible						
1	Quantity Range 1 & 2 (Annual)						
Primary		\$937.00	\$974.00	1001	12901	430621	CUPA Permits
Secondary		\$436.00-	\$453.00	1001	12901	430621	CUPA Permits
	Quantity Range 3, 4, 5 (Annual)						
Primary		\$1,212.00	\$1,260.00	1001	12901	430621	CUPA Permits
Secondary		\$564.00-	\$587.00	1001	12901	430621	CUPA Permits
4.3 Dange	erous When Wet						
	Quantity Range 1 & 2 (Annual)						
Primary		\$937.00	\$974.00	1001	12901	430621	CUPA Permits
Secondary		\$436.00-	\$453.00	1001	12901	430621	CUPA Permits
	Quantity Range 3, 4, 5 (Annual)						
Primary		\$1,212.00	\$1,260.00	1001	12901	430621	CUPA Permits
Secondary		\$564.00-	\$587.00	1001	12901	430621	CUPA Permits
5.1 Oxidiz							
	Quantity Range 1 & 2 (Annual)	\$0 3 7.00	6074.00				
Primary		\$937.00 \$436.00	\$974.00 \$453.00	1001	12901	430621	CUPA Permits
Secondary		\$430.00	\$453.00	1001	12901	430621	CUPA Permits
Deimorry	Quantity Range 3, 4, 5 (Annual)	\$1,212.00-	\$1,260.00	1001	12901	430621	CUPA Permits
Primary Secondary		\$564.00-	\$587.00	1001	12901	430621	CUPA Permits
5.2 Organ	ia Paravida	\$504.00	\$567.00	1001	12901	450021	COTATEInins
5.2 Ofgan	Quantity Range 1 & 2 (Annual)						
Primary	Quantity Range 1 & 2 (Rinual)	\$937.00-	\$974.00	1001	12901	430621	CUPA Permits
Secondary		\$436.00	\$453.00	1001	12901	430621	CUPA Permits
Secondary	Quantity Range 3, 4, 5 (Annual)			1001	12/01	100021	
Primary	()	\$1,212.00	\$1,260.00	1001	12901	430621	CUPA Permits
Secondary		\$564.00	\$587.00	1001	12901	430621	CUPA Permits
6.1 Poisor	n Materials						
	Quantity Range 1 & 2 (Annual)						
Primary		\$937.00-	\$974.00	1001	12901	430621	CUPA Permits
Secondary		\$436.00-	\$453.00	1001	12901	430621	CUPA Permits
	Quantity Range 3, 4, 5 (Annual)						
Primary		\$1,212.00	\$1,260.00	1001	12901	430621	CUPA Permits
Secondary		\$564.00	\$587.00	1001	12901	430621	CUPA Permits
6.2 Infecti	ious Substances (Etiological Agents)						
D :	Quantity Range 1 & 2 (Annual)	\$027.00	\$074.00	1001	12001	120(21	CUDAD
Primary		\$937.00 \$436.00-	\$974.00 \$453.00	1001	12901	430621	CUPA Permits
Secondary	Quantity Barras 2. 4. 5 (Array D	\$430.00	\$453.00	1001	12901	430621	CUPA Permits
Deire	Quantity Range 3, 4, 5 (Annual)	\$1,212.00-	\$1,260.00	1001	12901	420621	CUPA Permits
Primary Secondary		<u>\$1,212.00</u> <u>\$564.00</u>	\$1,200.00	1001 1001	12901	430621 430621	CUPA Permits CUPA Permits
Secondary		\$501.00 ⁻	\$357.00	1001	12701	450021	COFATemils

05/26/2021

Attachment 1 Page 37 of 82

		Fiscal Year <u>2020/21</u>	Fiscal Year <u>2021/22</u>	Oracle <u>Fund</u>	Oracle <u>Program</u>	Natural <u>Account</u>	Natural Account <u>Title</u>
HAZARDOUS	MATERIALS AND CUPA PERMITS (cont'd)						
	8 Corrosives						
	Quantity Range 1 & 2 (Annual)						
	Primary	\$937.00-	\$974.00	1001	12901	430621	CUPA Permits
	Secondary	\$436.00-	\$453.00	1001	12901	430621	CUPA Permits
	Quantity Range 3, 4, 5 (Annual)						
	Primary	\$1,212.00-	\$1,260.00	1001	12901	430621	CUPA Permits
	Secondary	\$564.00-	\$587.00	1001	12901	430621	CUPA Permits
	9 Miscellaneous Hazardous Materials						
	Quantity Range 1 & 2 (Annual)						
	Primary	\$937.00-	\$974.00	1001	12901	430621	CUPA Permits
	Secondary	\$436.00-	\$453.00	1001	12901	430621	CUPA Permits
	Quantity Range 3, 4, 5 (Annual)						
	Primary	\$1,212.00	\$1,260.00	1001	12901	430621	CUPA Permits
	Secondary	\$564.00	\$587.00	1001	12901	430621	CUPA Permits
105.6.20 CFC, 20.10.50 SMC	To store or handle hazardous materials regulated by the California Fire Code, SMC or Chapter 6.95 of Division 20 of the Health & Safety Code that are not categorized by the Department of Transportation: Quantity Range 1 & 2 (Annual) Primary Secondary Quantity Range 3, 4, 5 (Annual) Primary Secondary	\$937.00- \$436.00- \$1,212.00- \$564.00-	\$974.00 \$453.00 \$1,260.00 \$587.00	1001 1001 1001 1001	12901 12901 12901 12901	430621 430621 430621 430621	CUPA Permits CUPA Permits CUPA Permits CUPA Permits
105.6.10 CFC	To store, use or handle cryogenic gases. (Cryogenic fees shall be assessed under this fee category, not as a DOT regulated material.) Quantity Range 1 & 2 (Annual) Primary Secondary Quantity Range 3, 4, 5 (Annual) Primary Secondary	\$1,074.00 \$500.00 \$1,212.00 \$564.00	\$1,117.00 \$520.00 \$1,260.00 \$587.00	1001 1001 1001 1001	12901 12901 12901 12901	430621 430621 430621 430621	CUPA Permits CUPA Permits CUPA Permits CUPA Permits
105.6 CFC	To operate an underground storage tank regulated by SMC Title 21. This fee is in addition to any hazard class fee. (Per tank annual) Primary Secondary	\$2,271.00- \$1,057.00-	\$2,362.00 \$1,099.00	1001 1001	12901 12901	430621 430621	CUPA Permits CUPA Permits

05/26/2021

		Fiscal Year <u>2020/21</u>	Fiscal Year <u>2021/22</u>	Oracle <u>Fund</u>	Oracle <u>Program</u>	Natural <u>Account</u>	Natural Account <u>Title</u>
HAZARDOUS N	MATERIALS AND CUPA PERMITS (cont'd)						
105.6 CFC	To close a hazardous materials storage facility (other than tanks). Each occurrence where 4 or more hours are expended. Small Quantity	\$1,930.00-	\$2,007.00	1001	12901	430621	CUPA Permits
	Large Quantity	\$2,204.00-	\$2,292.00	1001	12901	430621	CUPA Permits
105.6 CFC 105.7 CFC	Temporary hazardous materials permit. Any permit (authorized under CFC 105.6 or 105.7) issued for a time period not exceeding six (6) months. Review and inspection (Per hour). Re-Inspection Fee Overtime Inspection Fee (Per hour)	<u>\$275.00</u> \$368.00 \$344.00	\$286.00 \$383.00 \$358.00	1001 1001 1001	12901 12901 12901	430622 430622 430622	Hazardous Materials Permits Hazardous Materials Permits Hazardous Materials Permits
	Overtine inspection ree (rei nour)	\$511.00	\$550.00	1001	12901	450022	Trazardous Materiais i erints
	Late Application Fee	20% of Dollar Amount	20% of Dollar Amount	1001	12901	430622	Hazardous Materials Permits
Quantity Range	# Range Amounts						
1 2 3 4 5 <u>Consulta</u> Managei consulta Managei	Less than 500 pounds for solids, Less than 50 pounds for solids, Less than 55 gallons for liquids, and Less than 200 cubic feet at STP for compressed gases. Between 500 and 5,000 pounds for solids, Between 55 and 550 gallons for liquids, and Between 200 and 2,000 cubic feet at STP for compressed gases. Between 500 and 2,750 gallons for liquids, and Between 2,000 and 2,750 gallons for liquids, and Between 2,000 and 10,000 cubic feet at STP for compressed gases. Between 25,000 and 50,000 pounds for solids, Between 25,000 and 50,000 pounds for solids, Between 25,000 and 50,000 gallons for liquids, and Between 10,000 and 20,000 cubic feet at STP for compressed gases. More than 5,500 gallons for liquids, and More than 5,500 gallons for liquids, and More than 20,000 cubic feet at STP for compressed gases. ation Fee. Review of Hazardous Materials ment Plans (HMMPs) and/or business files by nts with Hazardous Materials Inspectors or ambers of the Fire Prevention Bureau m one half hour charge). Note: This is not I to require a facility to pay a fee to						
discuss/r	review its own HMMP/business file with a of the Fire Prevention Bureau. (Per hour).	\$275.00-	\$286.00	1001	12901	430621	CUPA Permits
				1001	12,01	130021	
	ection Fee. Hazardous Materials tr e-inspection (each inspection)	\$358.00 -	\$372.00	1001	12901	430622	Hazardous Materials Permits
	e Inspection Fee, Hazardous s, upon request. (Per hour)	<u>\$344.00</u>	\$358.00	1001	12901	430622	Hazardous Materials Permits

Attachment 1 Page 39 of 82

		Fiscal Year <u>2020/21</u>	Fiscal Year <u>2021/22</u>	Oracle <u>Fund</u>	Oracle <u>Program</u>	Natural <u>Account</u>	Natural Account <u>Title</u>
HAZARDOUS	S MATERIALS AND CUPA PERMITS (cont'd)						
	Application Fee. Upon failure to obtain						
	ed permit, failure to renew annual permit,						
	ure to pay required fees. Applicable 30	20% of Dollar Amount Owed	20% of Dollar Amount Owed	1001	12901	430622	Hannahan Matariah Damita
days a	fter due date. (Per month)	Amount Owed	Alloulit Owed	1001	12901	430622	Hazardous Materials Permits
20.10.030 SMC	<u>Annual Hazardous Waste Treatment</u> (billed for highest tier only)						
	Permit by Rule	\$3,002.00-	\$3,122.00	1001	12901	430621	CUPA Permits
	Conditionally Authorized	\$2,175.00-	\$2,262.00	1001	12901	430621	CUPA Permits
	Conditionally Exempt	\$1,167.00-	\$1,214.00	1001	12901	430621	CUPA Permits
20.10.030 SMC	Annual Hazardous Waste Generator Fees						
	Additional fee for each contiguous hazardous waste generator facility with same EPA ID#	\$89.00-	\$93.00	1001	12901	430621	CUPA Permits
	Used Oil Only	\$1,030.00-	\$1,071.00	1001	12901	430621	CUPA Permits
	Primary	\$479.00	\$498.00	1001	12901	430621	CUPA Permits
	Secondary	¢1.020.00	¢1.071.00				
	<100 kg/year	\$1,030.00 \$479.00	\$1,071.00	1001	12901	430621	CUPA Permits
	Primary Secondary	\$479.00	\$498.00	1001	12901	430621	CUPA Permits
	<5 tons/year	\$1,030.00	\$1,071.00	1001	12001	420(21	CLIDA Danaita
	Primary	<u>\$1,050.00</u> \$479.00-	\$498.00	1001 1001	12901 12901	430621 430621	CUPA Permits CUPA Permits
	Secondary	\$ 1 75.00	\$498.00	1001	12901	450021	COPA Permits
	5 - <25 tons/year	\$1,485.00-	\$1,544.00	1001	12901	430621	CUPA Permits
	Primary	\$692.00-	\$720.00	1001	12901	430621	CUPA Permits
	Secondary			1001	12901	450021	COTATIONING
	25 - <50 tons/year	\$1,483.00-	\$1,542.00	1001	12901	430621	CUPA Permits
	Primary	\$689.00-	\$717.00	1001	12901	430621	CUPA Permits
	Secondary						
	50 - <250 tons/year	\$1,938.00-	\$2,016.00	1001	12901	430621	CUPA Permits
	Primary	\$901.00-	\$937.00	1001	12901	430621	CUPA Permits
	Secondary						
	250 - <500 tons/year	\$1,938.00	\$2,016.00	1001	12901	430621	CUPA Permits
	Primary	\$901.00 -	\$937.00	1001	12901	430621	CUPA Permits
	Secondary						
	500 - <1,000 tons/year	\$1,938.00 -	\$2,016.00	1001	12901	430621	CUPA Permits
	Primary	\$901.00-	\$937.00	1001	12901	430621	CUPA Permits
	Secondary						
	1,000 - 2,000 tons/year	\$1,938.00	\$2,016.00	1001	12901	430621	CUPA Permits
	Primary	\$901.00-	\$937.00	1001	12901	430621	CUPA Permits
	\$2000d&&s/year						
	Primary	\$1,938.00-	\$2,016.00	1001	12901	430621	CUPA Permits
	Secondary	\$901.00	\$937.00	1001	12901	430621	CUPA Permits

CalARP Facility

APSA Fee (Per regulated facility)

		Fiscal Year <u>2020/21</u>	Fiscal Year <u>2021/22</u>	Oracle <u>Fund</u>	Oracle <u>Program</u>	Natural <u>Account</u>	Natural Account <u>Title</u>
HAZARDOU	S MATERIALS AND CUPA PERMITS (cont'd)						
20.10.030 SMC	California Accidental Release Prevention (CalARP) Program						
	Registration	\$552.00-	\$574.00	1001	12901	430621	CUPA Permits
	Review of Risk Management Plans						
	(Charge per hour)	\$275.00-	\$286.00	1001	12901	430621	CUPA Permits
	Required Non-routine Inspections						
	(Charge per hour)	\$368.00-	\$383.00	1001	12901	430621	CUPA Permits
	CalARP Annual Inspection Fee -						
	Program Level 1						
	Primary	\$1,305.00-	\$1,357.00	1001	12901	430621	CUPA Permits
	Secondary	\$608.00-	\$632.00	1001	12901	430621	CUPA Permits
	CalARP Annual Inspection Fee -						
	Program Level 2 & 3	\$1.CC4.00	¢1 721 00				
	Primary	\$1,664.00 \$773.00	\$1,731.00	1001	12901	430621	CUPA Permits
	Secondary	\$773.00-	\$804.00	1001	12901	430621	CUPA Permits
20.10.030 SMC	Aboveground Petroleum Storage Act (APSA) Annual Inspection Fee						
	Single Source	\$1,030.00-	\$1,071.00	1001	12901	430621	CUPA Permits
	Multiple Source	\$ 1,250.00-	\$1,300.00	1001	12901	430621	CUPA Permits
	Technology Fee (Annual per consolidated permit)	<u>\$27.00</u>	\$28.00	7027	12901	430622	Hazardous Materials Permits
	Annual Unified Program State Service Fees						
	Unified Program Facility	As Set by State	As Set by State	1001			
	Underground Tank (Each)	As Set by State	As Set by State	1001			
		1 0 1 0 1	1 0 1 0 1				

As Set by State

As Set by State

1001

1001

As Set by State

As Set by State

05/26/2021

Attachment 1 Page 41 of 82

	Fiscal Year <u>2020/21</u>	Fiscal Year <u>2021/22</u>	Oracle <u>Fund</u>	Oracle <u>Program</u>	Natural <u>Account</u>	Natural Account <u>Title</u>
SECTION 7.10 ANIMAL CONTROL SERVICES FEES AND CHARGES						
A. Animal Licensing Fee (not transferable) ¹						
Altered Dog^2						
One Year	\$22.00 \$32.00	\$22.00	1001	12107	432181	Animal Control Fees
Two Years	\$32.00 \$42.00	\$32.00	1001	12107	432181	Animal Control Fees
Three Years Unaltered Dog ²	\$42.00	\$42.00	1001	12107	432181	Animal Control Fees
One Year	\$74.00	\$74.00	1001	12107	422181	Animal Control Fees
Altered Cat ²	\$74.00	\$74.00	1001	12107	432181	Animal Control Fees
One Year	\$11.00	\$11.00	1001	12107	432181	Animal Control Fees
Two Years	\$17.50	\$18.00	1001	12107	432181	Animal Control Fees
Three Years	\$23.00	\$23.00	1001	12107	432181	Animal Control Fees
Unaltered Cat ²	¢23.00	\$25.00	1001	12107	452101	Animar Control I Ces
One Year	\$37.00	\$37.00	1001	12107	432181	Animal Control Fees
Late Fee ³	\$25.00	\$25.00	1001	12107	432181	Animal Control Fees
Replacement Tag	\$23.00 \$5.00	\$5.00	1001	12107	432181	Animal Control Fees
B. Impound Fees* CA Food and Agriculture Code 30804.7 Humane Society Silicon Valley may impose additional fees						
Dogs and Cats	Included Below	Included Below	1001	12107	432181	Animal Control Fees
1st Offense	\$40.00-	\$40.00	1001	12107	432181	Animal Control Fees
2nd Offense	\$75.00	\$75.00	1001	12107	432181	Animal Control Fees
3rd Offense and subsequent offenses	\$100.00-	\$100.00	1001	12107	432181	Animal Control Fees
State fine for Intact (unaltered) pets (1st/2nd/3rd						
and subsequent offenses)	\$35.00/\$50.00/\$100.00	\$35.00/\$50.00/\$100.00	1001	12107	432181	Animal Control Fees
Other Small (bird, rabbit, etc.)	\$30.00- \$75.00-	\$30.00	1001	12107	432181	Animal Control Fees
Other Large (horse, pig, goat, etc.)	\$/5.00	\$75.00	1001	12107	432181	Animal Control Fees
* If an owner chooses to spay/neuter their impounded pet prior to release, the ac is spayed/neutered within 60 days of redemption, the owner will receive a refi		be waived. Further, if a pet				
C. Boarding Fees (per day or portion thereof)						
Unaltered Dogs	\$27.00-	\$27.00	1001	12107	432181	Animal Control Fees
Altered Dogs	\$23.00	\$23.00	1001	12107	432181	Animal Control Fees
Unaltered Cats	\$27.00	\$27.00	1001	12107	432181	Animal Control Fees
Altered Cats	\$ 23.00	\$23.00	1001	12107	432181	Animal Control Fees
Other Small (bird, rabbit, etc.)	\$23.00	\$23.00	1001	12107	432181	Animal Control Fees
Other Large (horse, pig, goat, etc.)	\$27.00	\$27.00	1001	12107	432181	Animal Control Fees
Quarantine - Shelter	Up to 10 Days	Up to 10 Days				
	Boarding Fees	Boarding Fees	1001	12107	432181	Animal Control Fees
Quarantine	\$56.00-	\$56.00	1001	12107	432181	Animal Control Fees

Attachment 1 Page 42 of 82

		Fiscal Year <u>2020/21</u>	Fiscal Year <u>2021/22</u>	Oracle <u>Fund</u>	Oracle <u>Program</u>	Natural <u>Account</u>	Natural Account <u>Title</u>
ANIMAL CON	TROL SERVICES FEES AND CHARGES (cont'd)						
D. Other I	Fees						
	Field Service Charge, per trip	\$125.00-	\$130.00	1001	12107	432181	Animal Control Fees
	Animal Establishment Permit (New)	\$298.00-	\$310.00	1001	12107	432181	Animal Control Fees
	Animal Establishment Permit (Renewal)	\$53.00-	\$55.00	1001	12107	432181	Animal Control Fees
SMC 6.08.116	Vicious Animal Permit (New)	\$298.00-	\$310.00	1001	12107	432181	Animal Control Fees
	Vicious Animal Permit (Renewal)	\$111.00-	\$115.00	1001	12107	432181	Animal Control Fees
	Inspection Fee	\$150.00-	\$156.00	1001	12107	432181	Animal Control Fees
	Re-Inspection Fee						
	First 1/2 hour (minimum)	\$43.00-	\$45.00	1001	12107	432181	Animal Control Fees
	Each Hour	\$89.00-	\$93.00	1001	12107	432181	Animal Control Fees
	Return to Owner Fee						
	Altered Dog or Cat	\$25.00-	\$25.00	1001	12107	432181	Animal Control Fees
	Unaltered Dog or Cat (includes a \$50 return to owner fee)	Included Below	Included Below	1001	12107	432181	Animal Control Fees
	1st Offense	\$50.00-	\$50.00	1001	12107	432181	Animal Control Fees
	2nd Offense	\$75.00-	\$75.00	1001	12107	432181	Animal Control Fees
	3rd Offense and subsequent offenses	\$100.00-	\$100.00	1001	12107	432181	Animal Control Fees
	Other Small (bird, rabbit, etc.)	\$25.00	\$25.00	1001	12107	432181	Animal Control Fees
	Other Large (horse, pig, goat, etc.)	\$50.00-	\$50.00	1001	12107	432181	Animal Control Fees
	Deceased Animal	\$25.00	\$25.00	1001	12107	432181	Animal Control Fees
SMC 9.24.180	CIVIL PENALTIES FOR PARKING VIOLATIONS	\$53.00	\$53.00	1001	12108	421052	Darking Violation Figure
	Abandoned Car - 72 hours	\$53.00	\$53.00	1001 1001	12108	431052	Parking Violation Fines
SMC 10.16.020	Obedience to Signs or Parking Space Marking	\$70.00	\$70.00			431052	Parking Violation Fines
SMC 10.16.030	Emergency Parking; Street Repair	\$53.00	\$53.00	1001 1001	12108 12108	431052	Parking Violation Fines
SMC 10.16.040 SMC 10.16.060	Parking on City Property Parking Adjacent to Schools	\$53.00	\$53.00	1001	12108	431052 431052	Parking Violation Fines Parking Violation Fines
		\$53.00	\$53.00	1001	12108	431052	•
SMC 10.16.080 SMC 10.16.090	Parking Parallel with Curb Angle Parking	\$53.00	\$53.00	1001	12108	431052	Parking Violation Fines Parking Violation Fines
SMC 10.16.100	Parking on Narrow Streets	\$53.00	\$53.00	1001	12108	431052	Parking Violation Fines
SMC 10.16.100	Standing in Parkways Prohibited	\$53.00	\$53.00	1001	12108	431052	Parking Violation Fines
SMC 10.16.120	Use of Streets for Storage of Vehicles	\$53.00 \$53.00	\$53.00	1001	12108	431052	Parking Violation Fines
SMC 10.16.140	Parking for Certain Purposes	\$70.00	\$70.00	1001	12108	431052	Parking Violation Fines
SMC 10.16.150	Parking on Private Property Prohibited	\$53.00-	\$53.00	1001	12108	431052	Parking Violation Fines
SMC 10.16.160	Commercial Vehicles in Residential District	\$70.00	\$70.00	1001	12108	431052	Parking Violation Fines
SMC 10.16.170	Vehicles Transporting Property for Hire	\$53.00	\$53.00	1001	12108	431052	Parking Violation Fines
SMC 10.24.010	Parking Prohibited / Certain Streets	\$53.00 \$53.00	\$53.00	1001	12108	431052	Parking Violation Fines
SMC 10.24.010	Commercial Vehicle on Certain Streets	\$111.00	\$111.00	1001	12108	431052	Parking Violation Fines
SMC 10.24.015 SMC 10.24.020	Parking Prohibited / Certain Hours	\$53.00	\$53.00	1001	12108	431052	Parking Violation Fines
SMC 10.24.020 SMC 10.24.030	Time Limitations	\$53.00 \$53.00	\$53.00	1001	12108	431052	Parking Violation Fines
SMC 10.24.050 SMC 10.26.060	Preferential Parking Prohibitions	\$53.00	\$53.00	1001	12108	431052	Parking Violation Fines
SMC 10.26.060 SMC 10.36.040 (b)	Loading Zone / Time Limit	\$53.00	\$53.00	1001	12108	431052	Parking Violation Fines
SMC 10.36.050	Loading Zone / Parking Prohibited	\$53.00 \$53.00	\$53.00	1001	12108	431052	Parking Violation Fines
SMC 10.36.060	Passenger Zone / Park Restricted	\$55.00 \$53.00	\$53.00	1001	12108	431052	Parking Violation Fines
SAIC 10.50.000	rassenger zone / raix restricted		\$55.00	1001	12100	1002	r arking violation rines

		Fiscal Year 2020/21	Fiscal Year <u>2021/22</u>	Oracle <u>Fund</u>	Oracle <u>Program</u>	Natural <u>Account</u>	Natural Account <u>Title</u>
CIVIL PENALI	'IES FOR PARKING VIOLATIONS (cont'd)						
SMC 10.36.065	Disabled Parking	\$317.00-	\$317.00	1001	12108	431052	Parking Violation Fines
SMC 10.36.070	Parking in Alleys	\$53.00	\$53.00	1001	12108	431052	Parking Violation Fines
SMC 10.36.090	Bus Zone / Parking Prohibited	\$271.00	\$271.00	1001	12108	431052	Parking Violation Fines
SMC 19.46.140	Parking in Front and/or Side Yards	\$53.00-	\$53.00	1001	12108	431052	Parking Violation Fines
CVC 21113(A)	Parked on Public Ground	\$53.00	\$53.00	1001	12108	431052	Parking Violation Fines
CVC 21210	Bicycle Parking	\$53.00	\$53.00	1001	12108	431052	Parking Violation Fines
CVC 22500(A-H)	Park, Stop, Stand Violation	\$53.00	\$53.00	1001	12108	431052	Parking Violation Fines
CVC 22500 (I)	Bus Loading Zone	\$271.00	\$271.00	1001	12108	431052	Parking Violation Fines
CVC 22500(J-K)	Park, Stop, Stand Violation	\$53.00	\$53.00	1001	12108	431052	Parking Violation Fines
CVC 22500(L)	Block Wheelchair Access Ramp	\$317.00	\$317.00	1001	12108	431052	Parking Violation Fines
CVC 22500.1	Parked in a Fire Lane	\$60.00	\$60.00	1001	12108	431052	Parking Violation Fines
CVC 22502 (A,E)	Park in Direction of Flow (18" of Curb)	\$53.00	\$53.00	1001	12108	431052	Parking Violation Fines
CVC 22505 (B)	Park on State Highway	\$53.00	\$53.00	1001	12108	431052	Parking Violation Fines
CVC 22507.8 (A)	Disabled Parking Only	\$317.00	\$317.00	1001	12108	431052	Parking Violation Fines
CVC 22507.8 (B)	Block Handicap Space	\$317.00	\$317.00	1001	12108	431052	Parking Violation Fines
CVC 22513	Tow Truck Stopping at Accident Scene	\$53.00	\$53.00	1001	12108	431052	Parking Violation Fines
CVC 22514	Parking Within 15' of Fire Hydrant	\$61.00	\$61.00	1001	12108	431052	Parking Violation Fines
CVC 22515	Unattended Vehicles	\$53.00	\$53.00	1001	12108	431052	Parking Violation Fines
CVC 22521	Parking on Railroad Track	\$53.00	\$53.00	1001	12108	431052	Parking Violation Fines
CVC 22522	Blocking Handicap Sidewalk Ramp	\$317.00	\$317.00	1001	12108	431052	Parking Violation Fines
CVC 22526 (A)	Block Intersection / Gridlock	\$116.00	\$116.00	1001	12108	431052	Parking Violation Fines
CVC 22526 (B)	Turning and Blocking Intersection / Gridlock	\$116.00	\$116.00	1001	12108	431052	Parking Violation Fines
CVC 22951	Street and Alley Parking	\$53.00 -	\$53.00	1001	12108	431052	Parking Violation Fines
CVC 23333	Park on Vehicular Crossing	\$53.00	\$53.00	1001	12108	431052	Parking Violation Fines
CVC 38300	Off Highway Vehicle: Obey Parking Signs	\$53.00	\$53.00	1001	12108	431052	Parking Violation Fines
CVC 22511.1	Zero Emissions Vehicle Parking Only	\$103.00-	\$103.00	1001	12108	431052	Parking Violation Fines
CVC 5204	Registration Tabs Required	\$53.00	\$53.00	1001	12108	431052	Parking Violation Fines
CVC 4000(a)(1)	Unregistered Vehicle	\$53.00	\$53.00	1001	12108	431052	Parking Violation Fines
		35% of	35% of				
CVC 40203.5(a)	Late Payment Penalty	Original Fine	Original Fine	1001	12108	431052	Parking Violation Fines
CVC 40203.6(a)	Additional Penalty for violation of	10% of	10% of				
	Disabled/Handicap/ADA Parking	Civil Penalty	Civil Penalty	1001	12108	431052	Parking Violation Fines
CIVIL PENALTY	Y REDUCTIONS						
CVC 40225	Proof of Correction: Valid License Plate Display	\$10.00-	\$10.00	1001	12108	431052	Parking Violation Fines
CVC 40226	Proof of Correction: Disabled Placard	\$25.00 -	\$25.00	1001	12108	431052	Parking Violation Fines

Note: These are the most commonly cited violations. However, citations may also be issued for municipal code violations not listed here. For fine information for those violations refer to the Santa Clara County Traffic Bail Schedule. (http://www.scscourt_divisions/traffic/bail.shtml)

		Fiscal Year <u>2020/21</u>	Fiscal Year <u>2021/22</u>	Oracle <u>Fund</u>	Oracle <u>Program</u>	Natural <u>Account</u>	Natural Account <u>Title</u>
SECTION 7.12	ADMINISTRATIVE CITATIONS						
	the Sunnyvale Municipal Code enforced pursuant 5 and 1.06 are governed by this schedule of fines:						
Neighborhood F	Preservation Code Violations:						
SMC Ch. 1.04	(1) First violation	\$100.00-	\$100.00	1001	12301	431053	Administrative Citations
SMC Ch. 1.05	(2) Second violation occurring within 12 months of the most recent citation date.	\$ 200.00 -	\$200.00	1001	12301	431053	Administrative Citations
	(3) Third violation occurring within 12						
	months of the most recent citation date.	\$500.00-	\$500.00	1001	12301	431053	Administrative Citations
	Late Payments	10% per month	1% per month	1001	12301	431053	Administrative Citations
Fire Code Viola	tions:						
SMC Ch. 1.04	(1) First violation	\$100.00-	\$100.00	1001	12903	431054	Fire Code Violation Fines
SMC Ch. 1.05	(2) Second violation occurring within 12						
	months of the most recent citation date.	<u>\$200.00-</u>	\$200.00	1001	12903	431054	Fire Code Violation Fines
	(3) Third violation occurring within 12						
	months of the most recent citation date.	\$500.00-	\$500.00	1001	12903	431054	Fire Code Violation Fines
Reso. No. 1029-20	Late Payments	10% per month	1% per month	1001	12903	431054	Fire Code Violation Fines
Licensing/Permi	tting Code Violations						
SMC Ch. 1.04	(1) First violation	\$100.00-	\$100.00	1001	12704	431059	Other Code Violation Fines
SMC Ch. 1.05	(2) Second violation occurring within 12			1001	12704	431059	Other Code Violation Fines
	months of the most recent citation date.	\$200.00-	\$200.00				
	(3) Third violation occurring within 12			1001		431059	Other Code Violation Fines
	months of the most recent citation date.	\$500.00-	\$500.00		12704		
Licensing/Permi	tting Non-Compliance Penalties						
BPC Article 4	Secondhand Dealers/Pawnbroker Permit - One Owner	\$250.00	\$250.00	1001	12704	430655	Secondhand Dealer/Pawnbroker Permits
BPC Article 4	Firearms Sales	\$250.00	\$250.00	1001	12704	430682	Firearm Sales Permits
SMC Ch. 5.28	Peddler/Solicitor	\$ 250.00	\$250.00	1001	12704	432129	Other Public Safety Fees
SMC Ch. 5.36	Taxicabs/Taxicab Drivers	\$250.00	\$250.00	1001	12704	430653	Taxi Driver and Vehicle Permits
SMC Ch. 9.90	Alarms and Alarm Users	<u>\$250.00</u>	\$250.00	1001	12704	432129	Other Public Safety Fees
SMC Ch. 9.40	Adult Entertainment Establishments	\$250.00	\$250.00	1001	12704	430651	Adult Entertainment Permits
SMC Ch. 9.41	Massage Establishments/Massage Therapists	\$500.00	\$500.00	1001	12704	430652	Massage Establishment Permits
Reso. No. 1029-20	Late Payments	10% per month	1% per month	1001	12704	431059	Other Code Violation Fines
SECTION 7.13	ABATEMENT OF NUISANCES (SMC Ch. 9.26)						
Direct cost of a	patement	Actual Cost	Actual Cost	1001	12108	432129	Other Public Safety Fees

	Fiscal Year <u>2020/21</u>	Fiscal Year <u>2021/22</u>	Oracle <u>Fund</u>	Oracle <u>Program</u>	Natural <u>Account</u>	Natural Account <u>Title</u>
DEPARTMENT OF PUBLIC WORKS						
* Per Government Code §66017, certain development processing fees and development impact fees	are effective 60 days after adoption.					
* SECTION 8.01 RIGHT OF WAY ENCROACHMENT						
(All fees are per permit unless otherwise stated.)						
Each person, firm or corporation, except as hereinafter						
provided, making or proposing to make any encroachment as defined in Chapter 13.08 of the Sunnyvale Municipal Code,						
shall pay to the City at the time of issuance of the encroachment permit the following fees or charges:						
Construction in Public Right of Way						
A construction of 50 feet in length or less	\$441.00	\$459.00	6181	13904	430702	Minor Permit Application Fees
A construction of over 50 feet in length plus		# 1 7 0.00				
(for the first 50 feet) (for each additional 100 feet or fraction thereof)	\$441.00 \$265.00	\$459.00 \$276.00	6181 6181	13904 13904	430702 430702	Minor Permit Application Fees
(for each additional 100 feet or fraction thereof)	\$205.00	\$270.00	0181	13904	430702	Minor Permit Application Fees
Traffic Control Plan Review Fee or Construction Management Plan Review Fee (each applicable	\$173.00	\$180.00	6181	13904	430702	Minor Permit Application Fees
Refund for Permit Cancellation	\$ 212.00	\$220.00	6181	13904	430702	Minor Permit Application Fees
A re-inspection fee may be charged for each re-inspection when inspections						
are canceled with less than 2 working-hours' notice or the work is not ready	\$212.00	# 22 0.00				
for the inspection.	\$212.00	\$220.00	6181	13904	430702	Minor Permit Application Fees
Permit Extension (3 month increments)	\$79.00	\$82.00	6181	13904	430702	Minor Permit Application Fees
Permit Revision (after approval)	\$181.00	\$188.00	6181	13904	430702	Minor Permit Application Fees
<u>EXEMPTIONS:</u> The encroachment permit fee shall not be charged to those persons, firms or co Public Right of Way pursuant to the conditions of a general construction contract awarded to su						
Occupancy of Public Right of Way/Public Easement and/or Encroachment/Maintenance						
Right-of-way Usage Fee (for private fiber optic/network facilities)						
per linear foot	\$ 22.00	\$23.00	6181	13904	430732	Occupancy Encroachment
Application for private use of public right of way/ public easement (SMC 13.08.110)	\$1,377.00	\$1,432.00	6181	13904	430732	Occupancy Encroachment
RIGHT OF ENTRY						
To apply and obtain entry rights for activities on a property owned by the City. (Per Lot)	\$620.00	\$645.00	6181	13904	430732	Occupancy Encroachment

	Fiscal Year <u>2020/21</u>	Fiscal Year <u>2021/22</u>	Oracle <u>Fund</u>	Oracle <u>Program</u>	Natural <u>Account</u>	Natural Account <u>Title</u>
SECTION 8.02 DEVELOPMENT PROJECTS						
Public Record Drawing Maintenance Fee (per Sheet)	\$165.00	\$172.00	6181	13907	430701	Major Permit Application Fees
SUBDIVISION MAP / LEGAL PLAN REVIEW FEE						
Planning Application Reviews (per project)						
a. All planning project reviews (base fees)	\$436.00	\$453.00	6181	13901	430737	Planning Applications
b. Project reviews with a Tentative Parcel Map (4 lots or less), or	\$974.00	\$1,013.00	6181	13901	430737	Planning Applications
Project reviews with a Tentative Map (5 lots or more),						
plus (if applicable)	\$2,999.00	\$3,119.00	6181	13901	430737	Planning Applications
c. Project reviews associated with major planning applications						
(such as projects with General Plan Amendment, Development						
Agreement, EIR, or projects within a Specific Plan or ITR areas, etc.)	\$6,002.00	\$6,242.00	6181	13901	430737	Planning Applications
Parcel Map Plan Check Fee (per Map)	\$6,055.00	\$6,297.00	6181	13905	430734	Subdivision Map Review
Tract/Final Map Plan Check (per Map)						
Low (1-parcel condo with 5 units or more)	\$6,556.00	\$6,818.00	6181	13905	430734	Subdivision Map Review
Medium (5-10 lots)	\$7,103.00	\$7,387.00	6181	13905	430734	Subdivision Map Review
High (11 - 50 lots)	\$ 8,250.00	\$8,580.00	6181	13905	430734	Subdivision Map Review
Complex (>50 lots)	\$10,927.00	\$11,364.00	6181	13905	430734	Subdivision Map Review
NOTES: Three plan checks are included in the map fees. For each additional review, a 10%	surcharge fee will apply and be paid at th	e time of each additional subr	nittal.			-
Certificate of Compliance Fee (per certificate)	\$684.00	\$711.00	6181	13905	430734	Subdivision Map Review
Certificate of Correction/Amendment of Map (SMC 18.30,						
per certificate/amendment)	\$527.00	\$548.00	6181	13905	430734	Subdivision Map Review
Lot Line or Lot Merger Adjustment Fee (SMC 18.24, per application)	\$1,962.00	\$2,040.00	6181	13905	430734	Subdivision Map Review
plus per lot	\$57.50	\$60.00	6181	13905	430734	Subdivision Map Review
NOTES: Three plan checks are included in the lot line or lot merger adjustment fees. For ea	ch additional review, a 10% surcharge fe	e will apply and be paid at the	time of each a	dditional submittal.		
Public Easement Review Fee (such as Easement Deed for						
sidewalk or public utilities, etc., per easement)	\$935.00	\$972.00	6181	13905	430734	Subdivision Map Review
NOTES: Three plan checks are included in the easment review fees. For each additional revi	ew, a 10% surcharge fee will apply and b	e paid at the time of each add	itional submitta	<i>l.</i>		
Assessment District Apportionment Fee	Actual Cost	Actual Cost	6181	13905	430736	Assessment Administration

* Per Government Code §66017, certain development processing fees and development impact fees are effective 60 days after adoption.

	Fiscal Year <u>2020/21</u>	Fiscal Year <u>2021/22</u>	Oracle <u>Fund</u>	Oracle <u>Program</u>	Natural <u>Account</u>	Natural Account <u>Title</u>
BUILDING PERMIT CLEARANCE FEE						
Building Permit related to subdivision or major planning permit	\$3,182.00	\$3,309.00	6181	13906	430733	Building Plan Review
Building Permit - all other Building Permit Plan Reviews	\$542.00	\$564.00	6181	13906	430733	Building Plan Review
STREET TREES						
The sum per tree shall be collected from the owner or developer of each property at the time the Development Permit, Subdivision Agreement, or Building Permit is issued for required street trees. If installed/planted by City	\$ 322.00	\$335.00	1001	13404	432065	Street Tree Fees - Staff
If installed/planted by Owner/Developer	\$32.00	\$33.00	1001	13404	432055	Street Tree Fees
PUBLIC IMPROVEMENT ENGINEERING PLAN CHECK AND INSPECTION FEES (All Costs are per project unless otherwise noted)						
Public Improvement construction costs up to \$10,000	\$5,586.00	\$5,809.00	6181	13907	430701	Major Permit Application Fees
Public Improvement construction costs from \$10,001 to \$50,000	\$5,586.00 plus 35% of cost > \$10,000	\$5,809.00 plus 35% of cost > \$10,000	6181	13907	430701	Major Permit Application Fees
Public Improvement construction costs from \$50,001 to \$1,000,000	\$ 19,586.00 plus 5% of cost > \$50,000	\$20,369.00 plus 5% of cost > \$50,000	6181	13907	430701	Major Permit Application Fees
Public Improvement construction costs \$1,000,001 and up	\$ 57,586.00- plus 2% of cost > \$1,000,000 p	\$67,869.00 lus 2% of cost > \$1,000,000	6181	13907	430701	Major Permit Application Fees
After hours plan check	Actual Cost	Actual Cost	6181	13907	430701	Major Permit Application Fees
After Hours inspection	Actual Cost	Actual Cost	6181	13907	430701	Major Permit Application Fees
Third Party Plan Check (For Expedited Review)	Actual Cost	Actual Cost	6181	13907	430701	Major Permit Application Fees

NOTES:

1. For all development projects, a minimum fee (Based on Public Improvement construction costs up to \$10,000) will be charged at the time of the first plan check submittal. The review process will not begin until the submittal is complete and the minimum fee is paid.

2. Three plan checks are included in the fees. For each additional review, a 4% surcharge fee will apply and be paid at the time of each additional submittal.

3. Projects determined to be large, complex, unusual and/or time-consuming which require service above and beyond the standard will be subject to additional fees in order to cover the actual cost of service.

	Fiscal Year <u>2020/21</u>	Fiscal Year <u>2021/22</u>	Oracle <u>Fund</u>	Oracle <u>Program</u>	Natural <u>Account</u>	Natural Account <u>Title</u>
PUBLIC RIGHT-OF-WAY AND EASEMENT ABANDONMENT FEE (Based upon CA Streets and Highways Code)						
Summary Vacation Per Process Standard Vacation Per Process	\$2,296.00 \$3,584.00	\$2,388.00 \$3,727.00	6181 6181	13905 13905	430735 430735	Street/Easement Vacation Street/Easement Vacation
Summary Vacation of Public Service Easement (per easement) (SMC Chap 18.50) (Ordinance 16-0860)	\$1,101.00	\$1,145.00	6181	13905	430731	Engineering Fees
SECTION 8.03 TRANSPORTATION / TRAFFIC FEES (California Code of Regulations, Title 21, Chapter 4, Subchapter 7, Section 1411.3)						
For each single Transportation Permit issued by the Department of Public Works authorizing the operation on certain City streets of vehicles of a size, load weight or vehicle weight exceeding the						
maximum specified in the Vehicle Code of the State of California.	\$16.00	\$16.00	1001	13105	430611	Permit - Transportation
For each annual/repetitive permit, paid in its entirety with no provisions for transfer, proration and/or refund.	\$90.00	\$90.00	1001	13105	430611	Permit - Transportation
Residential Parking Permit Parking Fee	\$22.00	\$22.00	1001	13101	430611	Permit - Transportation
Traffic Directional Signs or Markings Actual cost of the signs or markings, which shall be provided by the City, and the cost of its installation.	Actual Cost	Actual Cost	1001	13105	430608	Permits, Sign
Consultant Preparation of Transportation Study	Actual Cost	Actual Cost	1001			
Staff Review of Transportation Study prepared by consultant	10% of actual consultant cost 10	% of actual consultant cost	6181	13104	432059	Environmental Review Fees
TRANSPORTATION / TRAFFIC FEES (cont'd) Transportation Impact Fee						
A. Impact FeeArea South of Route 237 Single Family detached, per dwelling unit	\$3,336.00	\$3,436.00	3111	00001	432049	Transportation Impact Fees - South
Multi-family attached, per dwelling unit	\$2,068.00	\$2,130.00	3111	00001	432049	Transportation Impact Fees - South
Office, per 1,000 square feet	\$4,971.00	\$5,120.00	3111	00001	432049	Transportation Impact Fees - South
Retail, per 1,000 square feet	\$6,187.00	\$6,373.00	3111	00001	432049	Transportation Impact Fees - South
Industrial, per 1,000 square feet	\$3,236.00	\$3,333.00	3111	00001	432049	Transportation Impact Fees - South

		Fiscal Year 2020/21	Fiscal Year <u>2021/22</u>	Oracle <u>Fund</u>	Oracle <u>Program</u>	Natural <u>Account</u>	Natural Account <u>Title</u>
TRA	SPORTATION / TRAFFIC FEES (cont'd) Research and Development, per 1,000 square feet	\$3,569.00	\$3,676.00	3111	00001	432049	Transportation Impact Fees - South
	Hotel, per room	\$2,001.00	\$2,061.00	3111	00001	432049	Transportation Impact Fees - South
	Uses not enumerated, per trip	\$3,336.00	\$3,436.00	3111	00001	432049	Transportation Impact Fees - South
В.	Impact FeeIndustrial Area North of Route 237 Industrial, per 1,000 square feet	\$6,190.00	\$6,376.00	3111	00001	432048	Transportation Impact Fees - North
	Research and Development, per 1,000 square feet	\$6,829.00	\$7,034.00	3111	00001	432048	Transportation Impact Fees - North
	Destination Retail, per 1,000 square feet	\$11,839.00	\$12,194.00	3111	00001	432048	Transportation Impact Fees - North
	Neighborhood Retail, per 1,000 square feet	\$5,919.00	\$6,097.00	3111	00001	432048	Transportation Impact Fees - North
	Hotel, per room	\$3,830.00	\$3,945.00	3111	00001	432048	Transportation Impact Fees - North
	Uses not enumerated, per trip	\$ 6,382.00	\$6,573.00	3111	00001	432048	Transportation Impact Fees - North
SEC1	ION 8.04 TRAFFIC CONTROL FEES						
The fe	e for traffic control for planned and unplanned events shall be:						
A.	Neighborhood Block Parties Simple block parties that require minimal traffic control. <i>Example</i> : Specifically limited to neighborhood block parties. All other events requiring temporary traffic control will fall into one of the other categories listed below.						
	Refundable deposit for use of traffic control devices	\$ 30.00	\$31.00	1001	13306	432038	Temporary Traffic Control
	City pick-up or delivery of traffic control devices	\$30.00	\$31.00	1001	13306	432038	Temporary Traffic Control
B.	Type 1 One day events, minimum material delivered, no set up of traffic control by City staff.						
	<i>Example</i> : Events on private property, small events at Baylands Park requiring close of parking area(s), etc.	\$131.00	\$136.00	1001	13306	432038	Temporary Traffic Control

		Fiscal Year <u>2020/21</u>	Fiscal Year <u>2021/22</u>	Oracle <u>Fund</u>	Oracle <u>Program</u>	Natural <u>Account</u>	Natural Account <u>Title</u>
TRAFFIC CONTROL FEES (cont'd C. Type 2 City Staff closing less than two streets. Example : small parades, large athletic events, multi-cultural	o minor low traffic volume business affairs, organized fairs, etc.	\$349.00	\$363.00	1001	13306	432038	Temporary Traffic Control
	defined as a Type 2 function. This event is also limited to traffic control devices without the need for City forces to						
D. Type 3 City staff closing less than two streets, minor sign work invol overtime. <i>Example</i> : small parades		<u>\$701.00</u>	\$729.00	1001	13306	432038	Temporary Traffic Control
E. Type 4 Requires staff to close major a staff overtime necessary, sign needed, multiple days. <i>Example</i> : Festivals, large para	work and equipment	\$692.00 \$6,936.00	\$720.00 \$7,213.00	1001	13306	432038	Temporary Traffic Control
SECTION 8.05 STREET TREES							
A. Liquidambar Tree Removal Permit		\$30.00	\$31.00	1001	13401	430609	Permits, Other General

05/26/2021

Attachment 1 Page 51 of 82

	Fiscal Year <u>2020/21</u>	Fiscal Year <u>2021/22</u>	Oracle <u>Fund</u>	Oracle <u>Program</u>	Natural <u>Account</u>	Natural Account <u>Title</u>
SECTION 8.06 MUNICIPAL GOLF COURSE GREEN FEES						
Rate Per Person for the Period July 1, 2020 through and including June 30, 2021						
Waaliday						
<u>Weekday</u> Sunnyvale - Resident (18 Holes)	\$37.00	\$39.00	6201	14003	432071	Golf Operations Fees
Sunnyvale - Non-Resident (18 holes)	\$9,00	\$43.00	6201	14005	432071	Gon Operations rees
Sunnyvale - Non-Resident (18 holes)	\$0.00	\$43.00	6201	14003	432071	Golf Operations Fees
Sunnyvale - Non-Kesterit (18 Holes)	\$30.00	\$32.00	6201	14003	432071	Golf Operations Fees
Sunnyvale - Junior (18 Holes)	\$12.00	\$14.00	6201	14003	432071	Golf Operations Fees
Sunnyvale - Morning Back 9 Holes	\$30.00	\$32.00	6201	14003	432071	Golf Operations Fees
Sunken Gardens - Resident (9 Holes)	\$18.00	\$20.00	6201	14005	432071	Golf Operations Fees
Sunken Gardens - Non-Resident (9 Holes)	\$18.00	\$14.00	6201	14005	432071	Golf Operations Fees
Sunken Gardens - Non-Resident (9 Holes)	\$20.00	\$22.00	6201	14005	432071	Golf Operations Fees
Sunken Gardens - Ivon-Resident (9 Holes)	\$20.00 \$12.00	\$14.00	6201	14005	432071	Golf Operations Fees
Sunken Gardens - Junior (9 Holes)	\$12.00	\$14.00	6201	14005	432071	Golf Operations Fees
Weekday Twilight/Replay						
Sunnyvale (18 Holes)	\$30.00	\$32.00	6201	14003	432071	Golf Operations Fees
Sunnyvale - Super (18 Holes)	\$20.00	\$22.00	6201	14003	432071	Golf Operations Fees
Sunnyvale - Replay (18 Holes)	\$19.00	\$21.00	6201	14003	432071	Golf Operations Fees
Sunnyvale - Junior (18 Holes)	\$12.00	\$14.00	6201	14003	432071	Golf Operations Fees
Sunken Gardens Replay (9 Holes)	\$12.00	\$14.00	6201	14005	432071	Golf Operations Fees
Sunken Gardens - all fees paid after 3 pm are for unlimited golf						×
Weekend/Holiday						
Sunnyvale - Resident (18 Holes)	\$49.00	\$51.00	6201	14003	432071	Golf Operations Fees
Sunnyvale - Non-Resident (18 holes)	\$55.00	\$57.00	6201	14003	432071	Golf Operations Fees
Sunnyvale - Junior (18 Holes)	\$20.00	\$22.00	6201	14003	432071	Golf Operations Fees
Sunnyvale - Morning Back 9 Holes	\$32.00	\$34.00	6201	14003	432071	Golf Operations Fees
Sunken Gardens - Resident (9 Holes)	\$21.00	\$23.00	6201	14005	432071	Golf Operations Fees
Sunken Gardens - Non-Resident (9 Holes)	\$24.00	\$26.00	6201	14005	432071	Golf Operations Fees
Sunken Gardens - Junior (9 Holes)	\$12.00	\$14.00	6201	14005	432071	Golf Operations Fees
Sunken Gardens - all fees paid after 3 pm are for unlimited golf						
Weekend/Holiday - Twilight/Replay	#2 0.00	***				
Sunnyvale - Resident (18 Holes)	\$30.00	\$32.00	6201	14003	432071	Golf Operations Fees
Sunnyvale - Non-Resident (18 Holes)	\$35.00	\$37.00	6201	14003	432071	Golf Operations Fees
Sunnyvale - Super (18 Holes)	\$25.00	\$27.00	6201	14003	432071	Golf Operations Fees
Sunnyvale - Replay (18 Holes)	\$19.00	\$21.00	6201	14003	432071	Golf Operations Fees
Sunnyvale - Junior (18 Holes)	\$20.00	\$22.00	6201	14003	432071	Golf Operations Fees
Sunken Gardens - Resident Replay (9 Holes)	\$12.00	\$14.00	6201	14005	432071	Golf Operations Fees
Sunken Gardens - Non-Resident Replay (9 Holes)	\$14.00	\$16.00	6201	14005	432071	Golf Operations Fees
Sunken Gardens - Junior (9 Holes)	\$12.00	\$14.00	6201	14005	432071	Golf Operations Fees
Sunken Gardens - all fees paid after 3 pm are for unlimited golf						

Sunken Gardens - all fees paid after 3 pm are for unlimited golf

05/26/2021

		Fiscal Year 2020/21	Fiscal Year <u>2021/22</u>	Oracle <u>Fund</u>	Oracle <u>Program</u>	Natural <u>Account</u>	Natural Account <u>Title</u>
MUN	ICIPAL GOLF COURSE GREEN FEES (cont'd)						
	School Team Play						
	Sunnyvale - Sunnyvale Schools (18 Holes)	\$650.00	\$700.00	6201	14003	432071	Golf Operations Fees
	Sunnyvale - Non-Sunnyvale Schools (18 Holes)	\$750.00	\$750.00	6201	14003	432071	Golf Operations Fees
	Sunken Gardens (9 Holes)	N/A	N/A				
	Sunnyvale Advantage Card (Residents Only)*						
	Sunnyvale (18 Holes)	\$200.00	\$230.00	6201	14003	432071	Golf Operations Fees
	Sunken Gardens (9 Holes)	\$125.00	\$155.00	6201	14005	432071	Golf Operations Fees
	Resident Golf Discount Card (Seniors, Juniors, Disabled Only)*						
	Sunnyvale (18 Holes)	\$175.00	\$205.00	6201	14003	432071	Golf Operations Fees
	Sunken Gardens (9 Holes)	\$110.00	\$140.00	6201	14005	432071	Golf Operations Fees
	* Starting July 1, 2016, days are M-F						
	Non-Resident Monthly Card						
	M-F Sunnyvale (18 Holes)	\$235.00	\$265.00	6201	14003	432071	Golf Operations Fees
	<u>Tournament Fee</u> Sunnyvale - Cart Fee Per Person (18 Holes)	\$16.00	\$16.00	6201	14003	432071	Golf Operations Fees
	Sunnyvale - Carl Fee Fer Ferson (18 Holes) Sunken Gardens - (9 Holes)	\$2.00	\$3.00	6201	14005	432071	Golf Operations Fees
A.	Persons claiming eligibility to be charged fees as residents of the City must present evidence to the starter of such residency in the form of a valid California driver's license or valid identification card issued by the Department of Motor Vehicles of the State of California.	92.00	03.00	0201	14005	422071	our operations rees
B.	Adjustments to Green Fee Rates: The Director of Public Works may adjust green fee amounts for marketing and promotional activities as is necessary to encourage optimum play of the municipal golf courses.						
C.	Dates Holiday Fee Rates Will Be In Effect:						
	Date Observed						

Date Observed Monday, July 5, 2021 Monday, September 6, 2021 Thursday, November 25, 2021 Friday, November 26, 2021 Friday, December 24, 2021 Saturday, 12/25/2021 COURSE CLOSED Friday, December 31, 2021 Saturday, January 1, 2022 Monday, January 17, 2022 Monday, February 21, 2022 Monday, February 21, 2022

		Fiscal Year <u>2020/21</u>	Fiscal Year <u>2021/22</u>	Oracle <u>Fund</u>	Oracle <u>Program</u>	Natural <u>Account</u>	Natural Account <u>Title</u>
<u>SECI</u>	ION 8.07 SHOPPING CART CONTAINMENT ORDINANCE FEES (SMC Ch. 9.30)						
A.	Shopping Cart Retrieval Fee	\$136.00	\$141.00	1001	13306	432019	Other General Fees
B.	Citation for failure to retrieve abandoned shopping cart(s)	\$69.50	\$72.00	1001	13306	432019	Other General Fees
C.	Containment Plan Review	\$274.00	\$285.00	1001	13306	432019	Other General Fees
SECT	ION 8.08 PUBLIC WORKS MISCELLANEOUS						
A.	Stop Notice Statutory Fee	\$2.70	\$2.80	1001	13701	434391	Miscellaneous Revenue
SECT	ION 8.09 COPIES OF PRINTED MATERIAL						
A.	Maps, Plans and Aerials (plus postage, if mailed)						
	1000' Scale City (26" x 38")	\$9.00	\$9.40	6181	13905	430731	Engineering Fees
	Miscellaneous (24" x 36")	\$ 6.50	\$6.80	6181	13905	430731	Engineering Fees
	Miscellaneous (18" x 24")	\$5.90	\$6.10	6181	13905	430731	Engineering Fees
	Utility Block Maps (11" x 17")	\$5.90	\$6.10	6181	13905	430731	Engineering Fees
B.	Standard Specs & Details	\$27.00	\$28.00	6181	13904	430731	Engineering Fees

	Fiscal Year <u>2020/21</u>	Fiscal Year <u>2021/22</u>	Oracle <u>Fund</u>	Oracle <u>Program</u>	Natural <u>Account</u>	Natural Account <u>Title</u>
SECTION 8.10. TRANSPORTATION DEMAND MANAGEMENT (SMC Ch. 10.60)						
 A. <u>Administrative Data Collection Fee</u> Fee per driveway Late Payment on Invoice: Any property owner who fails to pay the amount due on the administrative data collection fee invoice amount within sixty (60) days of the invoice date, shall be charged a percentage per month on the amount of the invoice. 	<u>\$2,752.00</u> <u>10%</u>	\$2,862.00 10%	6181 6181	13104 13104	432057 431012	Other Development Related Fees Late Payment/Delinquency Penalty
B. <u>Non-compliance penalty</u> * Fee per trip penalty Penalty Maximum (per annum): Tier 1 (less than 500,000 SF) Tier 2 (500,000 SF to 1,000,000 SF) Tier 3 (greater than 1,000,000 SF)	\$3,302.00- \$330,273.00- \$550,455.00- \$770,637.00-	\$3,401.00 \$340,181.00 \$566,969.00 \$793,756.00	1001 1001 1001 1001	13105 13105 13105 13105	431019 431019 431019 431019	Other General Fines or Penalties Other General Fines or Penalties Other General Fines or Penalties Other General Fines or Penalties
Late Payment on Invoice: Any property owner who fails to pay the amount due on the non-compliance penalty fee invoice amount within sixty (60) days of the invoice date, shall be charged a percentage per month on the amount of the invoice.	<u></u>	10%_	1001	13105	431012	Late Payment/Delinquency Penalty
Penalty Fee for failure to submit Annual Status Report: Any property owner who fails to submit the annual status report as required by the City's TDM Program guidelines, shall be charged a percentage of the amount of the annual non-compliance penalty maximum per month.	2%	2%	1001	13105	431019	Other General Fines or Penalties
SECTION 8.10, TRANSPORTATION DEMAND MANAGEMENT (cont'd) (SMC Ch. 10.60) Non-compliance Penalty Calculation Detail: • Compliance determination will be based on maximum allowable AM and PM p • Both AM and PM peak hour trips will be surveyed; the penalty is based on the • Reduction factors: • Level 0: project is compliant, penalties are not applicable • Level 1: Achieve a 0%-9.9% reduction - Pay full penalty (\$3,000 per	highest deficiency of the two trip in excess of maximum allowable trips)					

- o Level 2: Achieve a 10%-19.9% reduction Pay 75 % penalty (\$2,250 per trip in excess of maximum allowable trips)
- o Level 3: Achieve 20%-29.9% reduction Pay 50% penalty (\$1,500 per trip in excess of maximum allowable trips)
- o Level 4: Achieve 30% or more Pay 25% of penalty (\$750 per trip in excess of maximum allowable trips)

*The fees and penalties will be adjusted annually based on the Consumer Price Index (CPI) with the adoption of the City-wide fee schedule each fiscal year.

		Fiscal Year <u>2020/21</u>	Fiscal Year <u>2021/22</u>	Oracle <u>Fund</u>	Oracle <u>Program</u>	Natural <u>Account</u>	Natural Account <u>Title</u>
DEPARTM	ENT OF ENVIRONMENTAL SERVICES						
DEVI	ELOPMENT RELATED FEES						
А.	For Water, Sewer and Refuse User Fees, see Utility Fee Schedule Section						
В.	Recycled Water Permit. This fee is assessed to any contractor or property owner who wishes to procure recycled water from the City for use at approved sites. The permit is for	\$296.00	\$296.00	6041	14303	430709	Other Development Related Permits
	Any recycled water permit holder must pay for any water received from the City at the recycled water rate as published in the Utility Fee Schedule Section.						
C.	<u>WATER HYDRAULIC MODELING FEE</u> . Fee is assessed when a owner or developer is required to conduct a fire flow analysis (fee is per model run).	\$1,573.00	\$1,573.00	6041	14307	432374	Water Hydraulic Modeling Fees
SECT	TION 9.01 STORM DRAINAGE FEES						
the pr	cted from the owner or developer of property either (1) prior to original development or red- operty presently served by the storm drainage system are enlarged, added to, or further strue ross acreage includes the tributary public street area.						
А.	Residential Development: Charge per gross acre	\$7,954.00	\$8,272.00	6081		432056	Storm Drain Fees
	Provided, however, that the minimum charge per lot shall not be less than	\$1,642.00	\$1,708.00	6081		432056	Storm Drain Fees
В.	Commercial, Industrial and Institutional Development:	\$10,400.00	\$10,816.00	6081		422056	Storm Drain Fees
	First 5 gross acres	per gross acre	per gross acre	0081		432056	Storm Drain Fees
		\$46,196.00+ \$8,282.00	\$48,044.00+ \$8,613.00	6081		432056	Storm Drain Fees
	6 - 10 gross acres	per gross acre over 5	per gross acre over 5				
	11 22	\$87,608.00+ \$6,935.00	\$91,112.00+ \$7,212.00	6081		432056	Storm Drain Fees
	11 - 20 gross acres	per gross acre over 10	per gross acre over 10				
	Over 20 gross acres	\$156,959.00+ \$4,621.00	\$163,237.00+ \$4,806.00	6081		432056	Storm Drain Fees
	-	per gross acre over 20	per gross acre over 20				
	Provided, however, that the minimum charge per lot shall not be less than	\$2,399.00	\$2,495.00	6081		432056	Storm Drain Fees

05/26/2021	05/	26/	/20)21
------------	-----	-----	-----	-----

	Fiscal Year <u>2020/21</u>	Fiscal Year <u>2021/22</u>	Oracle <u>Fund</u>	Oracle <u>Program</u>	Natural <u>Account</u>	Natural Account <u>Title</u>
STORM DRAINAGE FEES (cont'd)						
C. <u>Construction Credits.</u> Upon completion and acceptance of improvements installed in conjunction with a Subdivision Agreement or Development Permit, a construction credit, as shown in the following schedule, shall be allowed to the owner or developer of property, who at no expense to the City of Sunnyvale has installed, as required by the City, a storm drainage line of 12 inches or larger in diameter in public right-of-way or public easement and which serves property not owned by the developer.						
Credit:						
12" Reinforced Concrete Pipe (Per lineal foot)	\$45.00	\$46.00	6081		432056	Storm Drain Fees
15" Reinforced Concrete Pipe (Per lineal foot)	\$53.00	\$55.00	6081		432056	Storm Drain Fees
18" Reinforced Concrete Pipe (Per lineal foot)	\$61.00	\$63.00	6081		432056	Storm Drain Fees
21" Reinforced Concrete Pipe (Per lineal foot)	\$70.00	\$72.00	6081		432056	Storm Drain Fees
24" Reinforced Concrete Pipe (Per lineal foot)	\$85.00	\$88.00	6081		432056	Storm Drain Fees
27" Reinforced Concrete Pipe (Per lineal foot)	\$95.00	\$98.00	6081		432056	Storm Drain Fees
30" Reinforced Concrete Pipe (Per lineal foot)	\$107.00	\$110.00	6081		432056	Storm Drain Fees
33" Reinforced Concrete Pipe (Per lineal foot)	\$114.00	\$117.00	6081		432056	Storm Drain Fees
36" Reinforced Concrete Pipe (Per lineal foot)	\$123.00	\$127.00	6081		432056	Storm Drain Fees
Inlets (24") (Credit each)	\$1,735.00	\$1,787.00	6081		432056	Storm Drain Fees
Inlets (36") (Credit each)	\$2,243.00	\$2,310.00	6081		432056	Storm Drain Fees
Manholes (Credit each)	\$2,813.00	\$2,897.00	6081		432056	Storm Drain Fees
Special Drainage Facilities	Amount- Approved by City	Amount Approved by City	6081		432056	Storm Drain Fees

Fiscal Year	Fiscal Year	Oracle	Oracle	Natural	Natural Account
2020/21	2021/22	Fund	Program	Account	Title

SECTION 9.02 WATER AND SEWER CONNECTION FEES

Pursuant to Section 66001 of the Government Code, the City Council hereby determines:

(1) The purpose of the water and sewer connection charges is to assure payment by developers of their pro rata share of the escalated cost of the City's water and sanitary sewer system.

(2) The charge will be used to reimburse the City for the owner or developer's fair share of the use of the water system and sanitary sewer systems.

(3) There is a reasonable relationship between the use of the fees, the need for a water system, a wastewater treatment plant, and the types of development projects upon which the fee is imposed. All development projects create varying needs for the consumption of water which cannot be fulfilled unless the project is connected to the municipal water system to assure an adequate supply of water to each project. Plus, each project creates a need for sewage conveyance, disposal and treatment. The degree to which each project is charged is based upon factors related to the degree of potential usage, such as: type and size of projects, number of units, and calculations of the escalated cost of the City's sanitary sever system; the current system capacity; the cost of conveyance, treatment and disposal per equivalent single-family dwelling unit; and the estimated daily discharge for each facility to be connected to the sanitary sever system, taking into account proportionate average daily discharge of sewage, total organic carbon, sewage, suspended solids, and ammonia nitrogen. The fees or charges shall be collected from the owner or developer of property either (1) prior to approval of the original connection of the property to the water or sanitary sewer system, or a redevelopment with incremental impact, or (2) in the event the uses being made of the property presently connected to the system are enlarged, added to, or further structures are constructed on the property.

A. <u>Water Connection Fees.</u>

The following definitions shall be used for the purpose of determining the connection fee in this section:

- (a) A residential "unit" shall mean one or more rooms used for living purposes by one family.
- (b) A commercial, industrial, or institutional "unit"
- shall mean each one hundred (100) gallons of expected daily water demand. commercial, industrial, or institutional purposes.
- (c) "Institutional property" shall mean property used only for the erection and maintenance of church, school, hospital, or public buildings.
- (d) A hotel "unit" shall mean a room in a hotel that is intended or designed for dwelling, lodging or sleeping purposes by transient occupants. Units in a hotel that contain facilities for cooking and washing dishes shall be classified as low occupancy residential units.

The connection fee to be paid for each parcel or property served through the same water lateral by the owner or developer of residential, commercial, industrial, or industrial property shall be computed as follows:

<u>Residential Units</u> Standard Occupancy Unit (with 3 or more bedrooms) Low Occupancy Unit (with 1 or 2 bedrooms,	\$6,556.00	\$6,753.00	6043	00001	432351	Water Connection Fees
2 bedrooms and den)	\$3,715.00	\$3,826.00	6043	00001	432351	Water Connection Fees
Hotel Occupancy Unit	\$2,122.00	\$2,186.00	6043	00001	432351	Water Connection Fees
Commercial, Industrial and Institutional Units: Per Unit	\$2,186.00	\$2,252.00	6043	00001	432351	Water Connection Fees

		Fiscal Year <u>2020/21</u>	Fiscal Year <u>2021/22</u>	Oracle <u>Fund</u>	Oracle <u>Program</u>	Natural <u>Account</u>	Natural Account <u>Title</u>
WAT B.	ER AND SEWER CONNECTION FEES (cont'd) <u>Water Service Lateral Fee.</u> The water service lateral fee to be paid by the owner or developer of property whenever it is necessary for the City to install a water service lateral from the water main to the water meter location shall be the costs of installation including the cost of labor, material, equipment, and overhead costs as determined by the City.	Actual Cost	Actual Cost	6043	00001	432351	Water Connection Fees
C.	<u>Water Service Abandonment Fee.</u> The water service abandonment fee to be paid by the owner or developer whenever it is necessary for the City to abandon a water service lateral.						
	2" Lateral or smaller	\$3,617.00	\$3,726.00	6041	14307	432352	Development Water Fees
	4" to 8" Lateral	\$6,391.00	\$6,583.00	6041	14307	432352	Development Water Fees
	Larger than 8" Lateral	\$6,535.00	\$6,731.00	6041	14307	432352	Development Water Fees
	12" Lateral	\$6,914.00	\$7,121.00	6041	14307	432352	Development Water Fees
D.	Water Meters.						
	<u>Installation Fee.</u> The water meter installation fee to be paid by the owner or developer of property prior to the installation of a water meter by the City of Sunnyvale shall be computed as follows:						
	Radio Read Meters						
	3/4" Meter	\$967.00	\$996.00	6041	14307	432372	Water Meter Sales
	1" Meter	\$1,050.00	\$1,082.00	6041	14307	432372	Water Meter Sales
	1-1/2" Meter	\$1,327.00	\$1,367.00	6041	14307	432372	Water Meter Sales
	2" Meter	\$1,511.00	\$1,556.00	6041	14307	432372	Water Meter Sales
		Per Current	Per Current				
	All other meters not listed	Actual Cost List	Actual Cost List				
	Fire Service 5/8" Meter for DCDA (Double Check						
	Detector Assembly/Reduced Pressure Detector Assembly)	\$945.00	\$973.00	6041	14307	432372	Water Meter Sales
	Large Meters and Vaults - the costs of installation						

Large Meters and Vaults - the costs of installation including labor, materials, equipment and overhead as determined by the City shall be paid by the owner or developer.

		Fiscal Year <u>2020/21</u>	Fiscal Year <u>2021/22</u>	Oracle <u>Fund</u>	Oracle <u>Program</u>	Natural <u>Account</u>	Natural Account <u>Title</u>
WATI E.	ER AND SEWER CONNECTION FEES (cont'd) <u>Water Main Tapping Fee.</u> The water main tapping fee to be paid by the owner or developer of property prior to the tapping into a main by the City shall be computed as follows:						
	Tap Size						
	1" and 2" (Per tap)	\$1,609.00	\$1,657.00	6041	14307	432352	Development Water Fees
	4", 6", 8", and 10" (Per tap)	\$2,336.00	\$2,406.00	6041	14307	432352	Development Water Fees
	Over 10-inch size The costs of installation including labor, materials, equipment and overhead as determined by the City shall be paid by owner or developer.	Actual Cost	Actual Cost				
F.	<u>Cut-In Tee Fee</u> . The cut in tee fee to be paid by the owner or developer of a property when a cut-in tee is necessary to install water services.						
	4" Main	\$6,679.00	\$6,879.00	6041	14307	432352	Development Water Fees
	6" Main	\$7,314.00	\$7,533.00	6041	14307	432352	Development Water Fees
	8" Main	\$7,884.00	\$8,121.00	6041	14307	432352	Development Water Fees
	10" Main	\$8,184.00	\$8,430.00	6041	14307	432352	Development Water Fees
	12" Main	\$9,008.00	\$9,278.00	6041	14307	432352	Development Water Fees
	<u>Tie-In Fee.</u> The tie-in fee is to be paid by the owner or developer of a property when a tie-in is necessary to install or connect water services.						
	6" Main	\$11,429.00	\$11,772.00	6041	14307	432352	Development Water Fees
	8" Main	\$12,840.00	\$13,225.00	6041	14307	432352	Development Water Fees
	10" & Larger Mains	Actual Cost	Actual Cost	6041	14307	432352	Development Water Fees
	<u>Water Service Inspection Fee.</u> The fee is to be paid by the owner or developer of a property when they request an inspection of a water service.	<u>\$219.00</u>	\$226.00	6041	14307	432352	Development Water Fees
	<u>Water Main Offset Fee.</u> The water offset fee is to be paid by the owner or developer when the offset of a water main is required in order to provide water service.	Actual Cost	Actual Cost	6041	14307	432352	Development Water Fees

	Fiscal Year 2020/21	Fiscal Year <u>2021/22</u>	Oracle <u>Fund</u>	Oracle <u>Program</u>	Natural <u>Account</u>	Natural Account <u>Title</u>
WATER AND SEWER CONNECTION FEES (cont'd)						
G. <u>Water Main Construction Credits.</u>						
 Upon completion and acceptance of improvements installed in conjunction with a Subdivision Agreement or Development Permit, a construction credit per lineal foot of frontage shall be allowed to the owner or developer of property, who at no expense to the City has installed a sewer main in a subdivision boundary line street or in a street on the periphery of a subdivision which (a) will serve only one side of the street, namely, the side being developed by the installing owner or developer, or (b) will serve the property on the other side of the street which is owned by a different person. A construction credit equal to the difference in the cost of water main pipe eight (8) inches in nominal diameter and the size of the pipe required to be 	<u>\$53.00</u>	\$55.00	6043	00001	432351	Water Connection Fees
 installed shall be allowed to the owner or developer when such oversizing is required by the City to serve contiguous areas developed, or to be developed, by other developers. H. Sewer Lateral Fee. The sewer lateral fee to be paid by the owner or developer of property whenever it is necessary for the City to install a sewer lateral from 						
main sewer to the property line shall be the costs of installation including labor, materials, equipment, and overhead as determined by the City.	Actual Cost	Actual Cost	6085	00001	432401	Wastewater Connection Fees
I. <u>Sewer Connection Charges.</u> The charges, payable in advance, for sewer connections shall be as follows:						
<u>Residential</u> 1. up)	\$8,744.00	\$9,094.00	6085	00001	432401	Wastewater Connection Fees
2. Low Occupancy Unit (with 1 or 2 bedrooms, 2 bedrooms and den)	\$5,685.00	\$5,912.00	6085	00001	432401	Wastewater Connection Fees
 Hotel Occupancy Unit* *as defined in Section 9.02A(d) of this fee schedule 	<u>\$4,447.00</u>	\$4,625.00	6085	00001	432401	Wastewater Connection Fees

		Fiscal Year <u>2020/21</u>	Fiscal Year <u>2021/22</u>	Oracle <u>Fund</u>	Oracle <u>Program</u>	Natural <u>Account</u>	Natural Account <u>Title</u>
WATER AND SEV	VER CONNECTION FEES (cont'd)						
<u>Commercia</u> Commercia	al users shall pay shall pay a fee per connection calculated as follows:						
	Standard Strength per Public Works estimated discharge (gpd) / 100	\$4,344.00	\$4,518.00	6085	00001	432401	Wastewater Connection Fees
	Low Strength per Public Works estimated discharge (gpd) / 100	\$4,018.00	\$4,179.00	6085	00001	432401	Wastewater Connection Fees
	High Strength per Public Works estimated discharge (gpd) / 100	\$6,325.00	\$6,578.00	6085	00001	432401	Wastewater Connection Fees
4.	Minimum Charge per unit	\$5,685.00	\$5,912.00	6085	00001	432401	Wastewater Connection Fees
All significa	ant industrial users pay based on the following characteristics of the waste col	lected:					
	For each gallon of average daily discharge of sewage plus:	\$31.00	\$32.00	6085	00001	432401	Wastewater Connection Fees
	For each thousand pounds per year of discharge of "total organic carbon," plus	\$16,282.00	\$16,933.00	6085	00001	432401	Wastewater Connection Fees
	For each thousand pounds per year of discharge of "suspended solids," plus	\$4,626.00	\$4,811.00	6085	00001	432401	Wastewater Connection Fees
	For each thousand pounds per year of discharge of "ammonia nitrogen."	\$38,088.00	\$39,612.00	6085	00001	432401	Wastewater Connection Fees
J. <u>Sewer Mai</u>	n Construction Credits						
	Upon completion and acceptance of improvements installed in conjunction with a Subdivision Agreement or Development Permit, a construction credit per lineal foot of frontage shall be allowed to the owner or developer of property, who at no expense to the City has installed a sewer main in a subdivision boundary line street or in a street on the periphery of a subdivision which (a) will serve only one side of the street, namely, the side being developed by the installing owner or developer, or	\$ 42.00	\$44.00	6085	00001	432401	Wastewater Connection Fees
2.	A construction credit equal to the difference in the						

A construction credit equal to the difference in the cost of sewer main pipe (8) inches in diameter for residential use or (10) inches in diameter from commercial/industrial/institutional uses and the size of the pipe required to be installed shall be allowed to the owner or developer when such oversizing is required by the City to serve contiguous areas developed, or to be developed, by other developers.

		Fiscal Year <u>2020/21</u>	Fiscal Year <u>2021/22</u>	Oracle <u>Fund</u>	Oracle <u>Program</u>	Natural <u>Account</u>	Natural Account <u>Title</u>
SEC1	ION 9.03 CROSS-CONNECTION CONTROL						
A.	Backflow Installation, Removal, and Relocation Permit. This is an annual fee assessed to qualified contractors who wish to conduct backflow testing in the City.	\$220.00	\$229.00	6041	14301	432376	Cross-Connection Control Fees
B.	<u>Backflow Tag</u> - to be attached to a backflow upon passing inspection.	\$19.00	\$20.00	6041	14301	432376	Cross-Connection Control Fees
C.	Backflow Installation Permit. Installation, Removal, and Relocation Permit. This fee is a a field inspection is required by City staff in accordance with the Cross Connection Control Program Policies and Regulations. The Permit expires after 180-days from issuance.	ssessed when \$450.00	\$464.00	6041	14301	432376	Cross-Connection Control Fees

SECTION 9.04 FIRE HYDRANTS

The following definitions shall apply to this section:

- (1) Hydrant service area shall be defined as the area that a hydrant will serve the normal fire protection needs as determined by the City, taking into account the street pattern, type of development, size of water service mains, and all other factors bearing on plans for fire prevention and suppression.
- (2) Frontage shall be defined as (a) that side of the lot on which the water service is installed to serve the lot for one-family or two-family residential corner lots, (b) the frontage measured along all public rights-of-way of the parcel being developed or improved for commercial, institutional, industrial, or multiple family property.
- (3) Development or "Improvement" shall be deemed to occur when a Building Permit, Development Permit or Subdivision Agreement is required, except when the additional floor space is less than one additional residential unit or less than 1,000 square feet of additional gross floor area. In the case of developments other than residential, "development" or "improvement" shall also be deemed to occur whenever a parcel of property is redeveloped under a different zoning classification.

		Fiscal Year 2020/21	Fiscal Year <u>2021/22</u>	Oracle <u>Fund</u>	Oracle <u>Program</u>	Natural <u>Account</u>	Natural Account <u>Title</u>
FIRE A.	HYDRANTS (cont'd) FIRE HYDRANT SERVICE. The following fees shall be collected from the owner or developer of property at the time of the development or improvement of original property or additional development or improvement of the property; provided, however, such fees will be payable only for the hydrant service area of a hydrant previously installed or to be installed at no other direct expense to the owner or developer. <u>Type of Property</u>						
	Per front foot for each side of the street Industrial, Commercial Institutional, Multiple Family and all others except 1-2 family	\$13.00	\$13.50	6041	14307	432341	Water Hydrant Fees
	1-2 Family Properties	\$ 8.30	\$8.50	6041	14307	432341	Water Hydrant Fees
B.	CONSTRUCTION CREDITS. The following construction credits shall be allowed to the owner or developer of property for fire hydrant(s) installed at owner/developer's expense within a public right-of-way in conformity with City standards, and who has relinquished the fire hydrant(s) to the City, provided that such credits shall apply only for that frontage distance in the hydrant service area where the hydrant(s) serve undeveloped properties, or properties under a separate ownership: <u>Credits</u> Per front foot for each side of the street						
	Industrial, Commercial Institutional, Multiple Family and all others except 1-2 family	\$11.00	\$11.50	6041	14307	432352	Development Water Fees
	1-2 Family Properties	\$7.00	\$7.20	6041	14307	432352	Development Water Fees
C.	FIRE FLOW TESTING FEE. This fee will be assessed when a private party requests a fire flow test.	\$1,014.00	\$1,044.00	6041	14307	432352	Development Water Fees
SECT	ION 9.05 CONSTRUCTION HYDRANT METERS						
A.	WITHDRAWAL PERMIT FEE. An annual nonrefundable permit fee is established as as the charge for a permit to withdraw water from any fire hydrant in the City when a a permit is issued. The permit fee covers a 12-month period, and after that period the hydrant meter device shall be recertified. After the new withdrawal permit fee, water usage fees, and service charges are paid in full a new device will be issued for use. Failure to recertify and pay all fees shall result in the termination of water service per the Municipal Code Chapter 12.50.	\$344.00	\$354.00	6041	14307	432341	Water Hydrant Fees

		Fiscal Year <u>2020/21</u>	Fiscal Year <u>2021/22</u>	Oracle <u>Fund</u>	Oracle <u>Program</u>	Natural <u>Account</u>	Natural Account <u>Title</u>
CONS B.	STRUCTION HYDRANT METERS (cont'd) <u>Hydrant Meter Deposit</u> . The amount of the deposit for the hydrant meter is required to cover the costs of damages or loss of the device.	\$3,189.00	\$3,285.00	6041			
	The cost for any consumption as measured by the meter shall be charged using the commercial rate block per the Utility Fee Schedule.						
С.	Water Use Deposit. This deposit amount is for water consumption use.	\$1,500.00	\$1,500.00	6041			
12.28.290	Tampering with the hydrant meter backflow device is strictly prohibited.						
D.	<u>Water Meter Service Charge</u> (per month). This is based on the commercial rate for a 3" meter.	\$ 338.00	\$343.37	6041	14307	432371	Water Meter Use Fees
E.	Hydrant Meter Unreported Consumption Late Fee (monthly) RTC 16-0662						
	The monthly fee shall be imposed on any person taking water through a hydrant meter who fails to report their water consumption by the tenth day of the month.	\$250.00	\$250.00	6041	14307	432341	Water Hydrant Fees
SECT	ION 9.06 GROUNDWATER TO SEWER DISCHARGE						
А.	Annual Discharge Permit						
	Per gallons discharged:						
	Up to 10,000 gallons	\$1,176.00	\$1,223.00	6081	14702	430609	Permits, Other General
	Up to 50,000 gallons	\$1,439.00	\$1,497.00	6081	14702	430609	Permits, Other General
	Up to 100,000 gallons	\$1,769.00	\$1,840.00	6081	14702	430609	Permits, Other General
	Up to 200,000 gallons	\$2,428.00	\$2,525.00	6081	14702	430609	Permits, Other General
	Up to 300,000 gallons	\$3,088.00	\$3,212.00	6081	14702	430609	Permits, Other General
	Up to 400,000 gallons	\$3,746.00	\$3,896.00	6081	14702	430609	Permits, Other General
	Up to 500,000 gallons	\$4,405.00	\$4,581.00	6081	14702	430609	Permits, Other General
	More than 500,000 gallons	Calculated to- Actual Volume	Calculated to Actual Volume	6081	14702	430609	Permits, Other General
_	-	Fertuar Volume	Tetuar Volume	0001	14702	450007	i chinis, otici General
В.	One-Time Discharge Permit						
	Per gallons discharged:	\$759.00	¢790.00	6001		100 500	
	Up to 10,000 gallons	\$1,022.00	\$789.00 \$1,063.00	6081	14702	430609	Permits, Other General
	Up to 50,000 gallons	\$1,022.00 \$1,352.00		6081	14702	430609	Permits, Other General
	Up to 100,000 gallons	\$1,352.00 \$2,011.00	\$1,406.00 \$2,091.00	6081	14702	430609	Permits, Other General
	Up to 200,000 gallons	\$2,011.00 \$2,670.00	\$2,091.00	6081	14702	430609	Permits, Other General
	Up to 300,000 gallons	\$2,670.00 \$3,329.00		6081	14702	430609	Permits, Other General
	Up to 400,000 gallons	\$3,329.00 \$3,988.00	\$3,462.00	6081	14702	430609	Permits, Other General
	Up to 500,000 gallons	\$3,988.00 Calculated to	\$4,148.00 Calculated to	6081	14702	430609	Permits, Other General
	More than 500,000 gallons	Actual Volume	Actual Volume	6081	14702	430609	Permits, Other General
	-						

		Fiscal Year <u>2020/21</u>	Fiscal Year <u>2021/22</u>	Oracle <u>Fund</u>	Oracle <u>Program</u>	Natural <u>Account</u>	Natural Account <u>Title</u>
SEC	TION 9.07 SOLID WASTE ENFORCEMENT FEES						
	A. Collection and Disposal Fee for Impounded Receptacles	\$1,029.00	\$1,070.30	6101	14402	431059	Other Code Violation Fines
	B. Third-party costs	Actual Costs	Actual Costs	6101	14402	431059	Other Code Violation Fines
	C. Administrative Fee	15% of Total Enforcement Costs	15% of Total Enforcement Costs	6101	14402	431059	Other Code Violation Fines
	D. Regulatory Compliance Costs and/or fines incurred by the City for regulatory requirements, violations or special disposal costs incurred due to quantity or characteristics of receptacle contents.	Actual Cost	Actual Cost	6101	14402	431059	Other Code Violation Fines
		-	Actual Cost	0101	14402	451059	Other Code violation Fines
SEC:	CION 9.08 DELINQUENCY PROCESSING FEES AND TURNING ON AND REST	ORING WATER SERVICE FEES					
А.	Initializing water service for new accounts between 8:00 a.m. and 4:00 p.m., Monday						
	through Friday, one day notice required.	No-Charge	No Charge				
B.	Administrative fee for processing delinquent accounts which qualify for shut-off.	\$50.00	\$50.00	6041	14301	432373	Water Turn on Fees
C.	Restoring water service once all unpaid amounts of delinquent accounts have been paid, between 8:00 a.m. and 4:00 p.m., Monday through Friday, if necessary.	\$50.00	\$50.00	6041	14301	432373	Water Turn on Fees
D.	Restoring water service once all unpaid amounts of delinquent accounts have been paid, between 4:00 p.m. and 8:00 a.m., Monday through Friday, Saturdays, Sundays,						
	and holidays.	\$100.00	\$140.00	6041	14301	432373	Water Turn on Fees
E.	Turning on water service for new accounts between 8:00 a.m. and 4:00 p.m., Monday through Friday (same day service).	\$50.00	\$50.00	6041	14301	432373	Water Turn on Fees
F.	Turning on water service for new accounts between 4:00 p.m. and 8:00 a.m., Monday through Friday, Saturdays, Sundays, and holidays.	\$100.00	\$140.00	6041	14301	432373	Water Turn on Fees

		Fiscal Year <u>2020/21</u>	Fiscal Year <u>2021/22</u>	Oracle <u>Fund</u>	Oracle <u>Program</u>	Natural <u>Account</u>	Natural Account <u>Title</u>
SECT	ION 9.09 ADMINISTRATIVE CITATION FINE SCHEDULE FOR SEWER USE	VIOLATIONS					
А.	Wastewater Discharge without Wastewater Discharge Permit IU unaware of requirement; harm to						
12.12.180	POTW/environment IU aware of requirement; no harm to	\$100.00	\$100.00	6081	14702	431059	Other Code Violation Fines
12.12.180	POTW/environment IU aware of requirement; harm to	\$500.00	\$500.00	6081	14702	431059	Other Code Violation Fines
12.12.180	POTW/environment	\$1,000.00	\$1,000.00	6081	14702	431059	Other Code Violation Fines
В.	Wastewater Discharge Permit Application Required						
12.12.160	Continued failure to submit wastewater discharge permit application 45 days after notice	\$500.00	\$500.00	6081	14702	431059	Other Code Violation Fines
C.	Effluent Limitations or General Discharge Prohibitions						
12.12.120	Severe Violation of Limitations or Prohibitions	\$250.00	\$250.00	6081	14702	431059	Other Code Violation Fines
12.12.014	Recurring Violation of Limitations or Prohibitions	\$500.00	\$500.00	6081	14702	431059	Other Code Violation Fines
12.12.020	or city property, or causes pass through or						
12.12.025	interference at the wastewater treatment plant, or						
12.12.050	causes the plant to violate its' NPDES Permit	\$1,000.00 or actual cost-	\$1,000.00 or actual cost				
12.18.060	discharge limits.	recovery	recovery	6081	14702	431059	Other Code Violation Fines
D.	Notification of Noncompliance						
12.18.030	Failure to provide a written response as required	\$ 200.00	\$200.00	6001	1.4702	121050	
12 12 100	by an enforcement action. Failure to notify of changed conditions for	\$200.00	\$200.00	6081	14702	431059	Other Code Violation Fines
12.12.190	discharge, impact to POTW present	\$500.00	\$500.00	6081	14702	431059	Other Code Violation Fines
12.12.300	Failure to immediately report any slug load, spill,	\$500.00	\$500.00	0081	14702	451057	Other Code Violation Thes
12.12.500	or discharge that could cause interference or pass-						
	through.	\$250.00	\$250.00	6081	14702	431059	Other Code Violation Fines
E.	Reporting Requirements						
	Failure to submit any required report (more than						
12.12.150	45 days)	\$500.00	\$500.00	6081	14702	431059	Other Code Violation Fines
	Falsification of required report in lieu of						
12.12.310	compliance	\$500.00	\$500.00	6081	14702	431059	Other Code Violation Fines
F.	Monitoring						
12.12.200							
12.12.240 or 12.12.254	Failure to conduct self-monitoring as required in	\$200.00	\$200.00	6081	14702	421050	Other Code Violation Fines
12.12.234	permit.	\$200.00	\$200.00	0081	14702	431059	Other Code violation Fines
0							
G.	Best Management Practices Failure to implement required Best Management						
12.12.278	Practices	\$200.00	\$200.00	6081	14702	431059	Other Code Violation Fines
12.12.270		<i>\$200.00</i>	\$200.00	0001	17/02	TJ 1057	Other Code violation Filles

05/26/2021

Attachment 1 Page 67 of 82

		Fiscal Year <u>2020/21</u>	Fiscal Year <u>2021/22</u>	Oracle <u>Fund</u>	Oracle <u>Program</u>	Natural <u>Account</u>	Natural Account <u>Title</u>
ADMI	NISTRATIVE CITATION FINE SCHEDULE FOR SEWER USE VIOLATIONS	(cont'd)					
H.	Pre-Treatment Facilities and Monitoring Equipment						
12.12.012		\$500.00	¢500.00				
12.12.026 12.12.030	Failure to install required pretreatment equipment Failure to maintain required pretreatment	\$500.00	\$500.00	6081	14702	431059	Other Code Violation Fines
12.12.200	equipment	\$250.00	\$250.00	6081	14702	431059	Other Code Violation Fines
12.12.250	Failure to install monitoring equipment	\$ 500.00	\$500.00	6081	14702	431059	Other Code Violation Fines
	Failure to maintain monitoring equipment	\$250.00	\$250.00	6081	14702	431059	Other Code Violation Fines
	Failure to meet, within ninety days of the scheduled date, a compliance schedule milestone contained in an individual wastewater discharge permit or enforcement order for starting construction, completing construction, or attaining						
12.04.030	final compliance.	\$500.00	\$500.00	6081	14702	431059	Other Code Violation Fines
I.	Protection from Accidental and Slug Discharges Failure to provide protection from accidental						
12.12.290	discharge of prohibited materials or other wastes.	\$500.00	\$500.00	6081	14702	431059	Other Code Violation Fines
	Failure to provide protection from accidental						
12.12.290	discharge of prohibited materials or other wastes, harm to POTW or environment.	\$1,000.00	\$1,000.00	6081	14702	431059	Other Code Violation Fines
J.	Denial of Access						
12.12.260	Entry denied or consent withdrawn, copies of records denied	\$250.00	\$250.00	6081	14702	431059	Other Code Violation Fines
12.12.200	records denied		\$250.00	0081	14702	451059	Other Code Violation Pilles
К.	Prohibition of use of Dilution Waters Use of diluting waters as a partial or complete						
12.12.060	substitute for adequate treatment.	\$500.00	\$500.00	6081	14702	431059	Other Code Violation Fines
1.05.100	New: Late Payments for Administrative Citations assessed under Section 9.09 of Fee Schedule	N/A	1% per month	6081	14702	431059	Other Code Violation Fines
SECTI	ON 9.10 ADMINISTRATIVE CITATION FINE SCHEDULE FOR STORMWAT	FR MANAGEMENT VIOLATION	JS				
blen			15				
А.	Discharge Prohibited						
	Failure to prohibit discharge to the storm drain,	\$500t	6500	6001		101050	
12.60.070 (a)	and (b) resulting in discharge to the storm drain system.	\$500 or actual cost recovery	\$500 or actual cost recovery	6081	14706	431059	Other Code Violation Fines
B.	Best Management Practices						
	Failure to implement minimum best management						
12.60.230	practices	\$250.00	\$250.00	6081	14706	431059	Other Code Violation Fines
	Negligent gross failure to implement BMPs;	\$500.00	\$500.00	6081	14706	431059	Other Code Violation Fines
C.	Maintenance of Stormwater Treatment Facilities Failure to maintain installed stormwater treatment facilities, hydromodification management facilities and/or source control best management practices						
12.60.260	on the owner's property.	\$250.00	\$250.00	6081	14706	431059	Other Code Violation Fines
1.05.100	New: Late Payments for Administrative Citations assessed under Section 9.10 of Fee Schedule	N/A	1% per month	6081	14702	431059	Other Code Violation Fines

		Fiscal Year <u>2020/21</u>	Fiscal Year <u>2021/22</u>	Oracle <u>Fund</u>	Oracle <u>Program</u>	Natural <u>Account</u>	Natural Account <u>Title</u>
SECTION	9.11 ADMINISTRATIVE CITATION FINE SCHEDULE FOR WATER						
A. C 12.28.290	Cross-Connection Control & Backflow Code Violations First Violation	\$100.00	\$100.00	6041	14301	431059	Other Code Violation Fines
	Second Violation within 12 months of most recent citation date.	\$ 200.00	\$200.00	6041	14301	431059	Other Code Violation Fines
	Third Violation within 12 months of most recent citation date.	\$500.00	\$500.00	6041	14301	431059	Other Code Violation Fines
1.05.100 N	Late Payments for Administrative Citations assessed under Section 9.11 of Fee Schedule	N/A	1% per month	6081	14702	431059	Other Code Violation Fines

SECTION 9.12 ADMINISTRATIVE FINES FOR VIOLATION OF DROUGHT RESTRICTIONS (Expired April 30, 2016)

SECTION 9.13 SMaRT STATION PUBLIC HAUL GATE RATES

The I	Director of Environmental Services is						
autho	rized to administratively establish SMaRT Station						
Publi	e Haul Gate Rates for materials not						
other	wise specified in this document.						
Schee	lules shall be established based upon						
	et conditions and City Council adopted						
polici	es to ensure fairness and accessibility while						
	ing fiscal self-sufficiency. Schedules shall be						
publi	shed and available to the public.						
	New:Hauling Fee - Uncovered Load						
А.	Fee assessed to any operator of an uncovered,						
	open bed truck hauling waste and recyclables						
8.16.180	for disposal at the SMaRT Station.	N/A	\$15.00	6041	14501	432604	SMaRT Public Haul Receipts - For Distribution
	r						
SEC	FION 9.14 WATER THEFT PENALTY						
	Water Theft Fine (RTC 16-0662)						
12.24.115	Theft of potable or recycled water from the City						
	This penalty shall be imposed for any unlawful use						
	of City potable or recycled water per municipal code.	\$1,000.00	\$1,000.00	6041	14301	431019	Other General Fines or Penalties

													Oracle <u>Prog</u>	Natural <u>Account</u>	Natural Account <u>Title</u>
ection 1.01 - `	Water Service	Fees								7			00001	432371	Water Meter Use Fees
ervice Charges	: The service cl	harges for each cus	tomer class who a	are billed monthly a	and bi-monthly sl	nall be based on m	neter size. In mob	ile home developr	ments where dwel	lino	ed by individual				
eters, and not	by a master me	ter, the single famil	ly residential wate	er service rate shall	apply.										
Meter Size	Single	e Family	Multi Famil	y/Commercial	Mobile H	Iome Park	Land	lscape			Fire	Line			
	Monthly	Bi-monthly	Monthly	Bi-monthly	Monthly	Bi-monthly Bi-monthly 22 Utility Fees 5686.74 \$1,070.16	Monthly	10021		Bi-monthly	Monthly	Bi-monthly			
	-							6 29 202							
/8'' x 3/4''	\$14.26	\$28.52	\$23.90	\$47.80			aring on v		T						
/4''	\$20.11	\$40.22	\$34.55	\$69.10		E off	Hearn	096.92							
1	\$31.78	\$63.56	\$55.85	\$111.70		a utility Fee		\$158.06			\$3.64	\$7.28			
-1/2''	\$60.96	\$121.92	\$109.08	\$218.16		22 01	\$155.48	\$310.96	\$53.96	\$107.92	\$4.69	\$9.38			
1	\$95.97	\$191.94	\$173.00	\$34	to FY 201		\$247.19	\$494.38	\$86.35	\$172.70	\$5.96	\$11.92			
١			\$343.37	subje	CLIC	\$686.74	\$491.81	\$983.62	\$172.69	\$345.38	\$9.95	\$19.90			
11			\$52	50.	00	\$1,070.16	\$766.96	\$1,533.92	\$269.83	\$539.66	\$17.28	\$34.56			
1					\$1,067.55	\$2,135.10	\$1,531.35	\$3,062.70	\$539.68	\$1,079.36	\$36.17	\$72.34			
1				5.06	\$1,706.53	\$3,413.06	\$2,448.62	\$4,897.24	\$863.47	\$1,726.94	\$61.37	\$122.74			
0''				\$8,950.82	\$4,475.41	\$8,950.82			\$2,266.61	\$4,533.22	\$94.93	\$189.86			
				•		•				•		•	8		

Water sold to consumers within the corporate limits of the City of Sunnyvale shall be sold at the rates specified. All users shall pay a water charge for each one-hundred cubic feet (equal to 748 gallons), or part thereof, of water as follows. In residential developments where two (2) or more dwelling units are served by a common meter, the upper limit (in cubic feet) of each rate block shall be multiplied by the dwelling units served by the common meter in calculating the rates to be applied to water usage monitored by the common meter. In such case, the lower limit of each rate block shall be one (1) cubic foot over the upper limit of the next lower rate block.

Single Family Residential/Mobile Home	Tiered Rate Three	esholds (CCF)	Volume Rates b	y Tier (per CCF)
Single I unity Residential Woone Home	Tier 1	Tier 2	Tier 1	Tier 2
Monthly	0-5	6 +	\$4.46	\$5.44
Bi-monthly	0-10	11 +	\$4.46	\$5.44

All Other Customer Classes	Rate/CCF
Multi- Family Residential	\$4.92
Commercial	\$4.92
Landscape	\$4.92
Institutional	\$4.92
Recycled Water	
Landscape	\$4.44
Institutional	\$4.44
Leak Adjustment*	\$3.93
imit one adjustment for one billing cyc	cle per year.
nall be equal to the charges set forth in	Sections 1.01

*Water lost due to leaks will be charged at this reduced rate upon approved application for leak adjustment, including proof of repair. Li

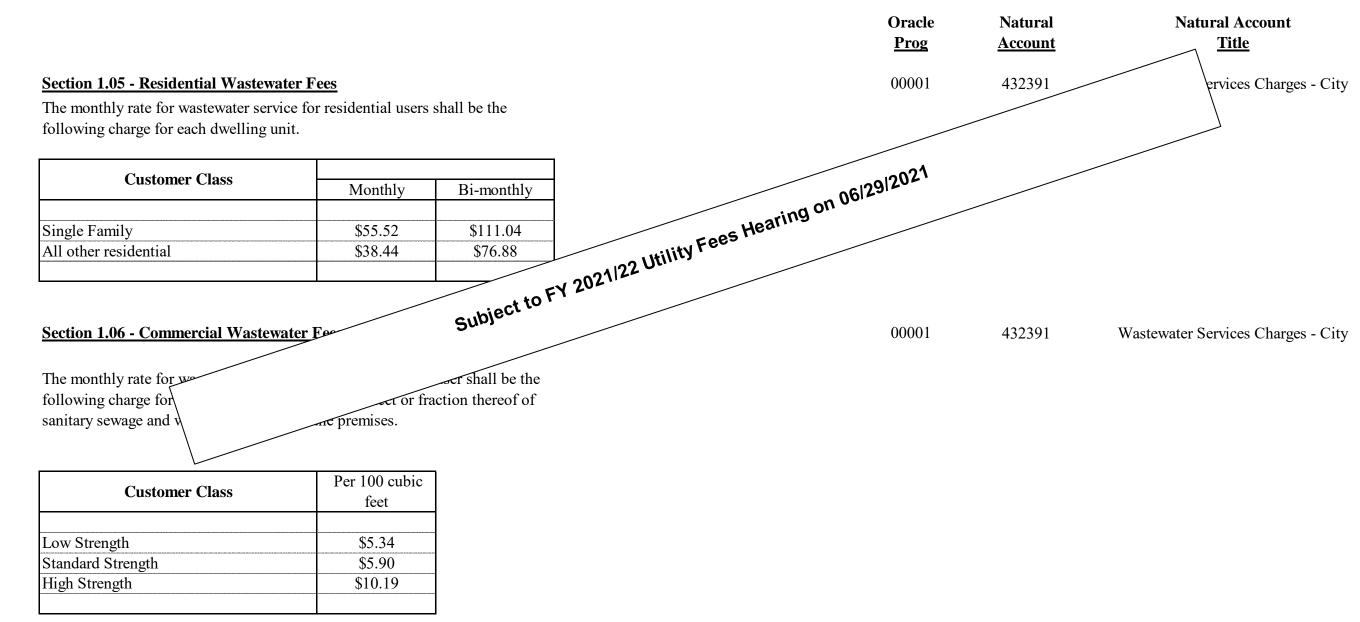
Section 1.03 - Water Outside the City Limits

The charges for all water, except reclaimed water, delivered through water meters to consumers outside the corporate limits of the City sh

Section 1.04 - Tampering with Equipment Prohibited

No person or persons shall, without a written permit from the city, open or in any way tamper with or make any addition or alteration whatever to any street main, service connection, meter, stopcock, valve or aircock connected with the water mains. A charge for associated costs of labor, materials for repair or replacement, as the case may be, plus a 15% administrative charge may be included with the water service bill and collected under the same rules and regulations.

CITY OF SUNNYVALE FISCAL YEAR 2021/22 **UTILITY FEE SCHEDULE**



Section 1.07 - Significant Industrial User Sewer Charges*

The monthly rate for wastewater service for all significant industrial users for each one hundred (100) cubic feet or fraction thereof, of sanitary sewage and waste discharge from the premises shall be the annual total flow in hundred cubic feet divided into the sum of the following:

Wastewater Characteristics	
Per 1,000,000 gallons of sewage discharged	\$5,545.03
Per 1,000 pounds of suspended solids discharged	\$1,998.32
Per 1,000 pounds of total organic carbon discharged	\$2,631.91
Per 1,000 pounds of ammonia nitrogen discharged	\$7,915.48

Section 1.08 - Wastewater Outside the City Limits

The charges for all wastewater services provided to consumers outside the corporate limits of the City shall be equal to the charges set forth in Sections 1.04, 1.05 and 1.06.

* Minimum charge per 100 cubic feet for charges calculated in Section 1.07 is equivalent to the Standard Strength rate in Section 1.06

00001

00001

432391 Wastewater Services Charges - City

Wastewater Services Charges - City 432391

Section 1.09 Collection and Disposal Within the City Limits

Single Family Residential Food Cycle Split Cart Service Rates

Monthly rate for each living unit for one day a week curbside collection service. Single-family rates apply to one to three units. Single-family property with an accessory dwellin medium cart. Duplex or Triplex properties must maintain separate cart service for each unit. FoodCycle split carts have two compartments; one for garbage and the other for for charge cart exchange per calendar year. Single-family rear yard collection service available for qualifying disabled customers only. Limit of one cart for each living unit provided scraps and yard waste services.

Cart Size	Single	e Family	Mobi	le Home	n 06129120
Cart Size	Monthly	Bi-monthly	Monthly	Bi-monthly	learing on g
Minimum Charge per Unit	\$38.85	\$77.70	\$31.32	¢.	ees Hear
Small (27-gallon) Cart	\$38.85	\$77.70	\$31.32	a utility r	
Medium (43-gallon) Cart	\$43.13	\$86.26		021122	
Large (64-gallon) Cart	\$48.54	\$97.08	t to FY 4		
		S	ubject		ees Hearing on 06 ^{29 2021}
		-			
Extra Garbage Tag	A				
Cart Exchange Fee					
6					

Multi Family Residential Garbage Cart and Food Cyce Split Cart Service Rates

Monthly rate for each living unit for one day a week curbside collection service. Multi-family rates apply to 4 units or more. Food Cycle split carts have two compartments; one for garbage and the other for food scraps. Rates are based on garbage capacity only. One no-charge cart exchange per calendar year. Limit of one cart for each living unit provided by franchise holder. Fees include multi-family recycling and yard waste service. Multi-family dwellings with cart service must pay the minimum charge for each dwelling unit.

Cart Size	Cur	rbside	Rear Yard		
	Monthly	Bi-monthly Monthly \$103.66 \$66.92 \$103.66 \$66.92 \$103.66 \$66.92 \$120.22 \$75.20 \$86.26 \$58.22 \$86.26 \$58.22	Bi-monthly		
Minimum Charge per Unit (Garbage Cart)	\$51.83	\$103.66	\$66.92	\$133.84	
65-gallon garbage cart	\$51.83	\$103.66	\$66.92	\$133.84	
95-gallon garbage cart	\$60.11	\$120.22	\$75.20	\$150.40	
Minimum Charge per Unit (Food Cycle Cart)	\$43.13	\$86.26	\$58.22	\$116.44	
43-gallon garbage capacity Food Cycle cart	\$43.13	\$86.26	\$58.22	\$116.44	
64-gallon garbage capacity Food Cycle cart	\$48.54	\$97.08	\$63.63	\$127.26	

		Oracle <u>Prog</u>	Natural <u>Account</u>	Natural Account <u>Title</u>	
		00001	432439	Solid Waste Fees	
food scran	vice level of one y only. One no- e recycling, food				

00001 432439

Solid Waste Fees

Commercial Cart Service Rates

Monthly rate for collection services. Carts provided by franchise holder. Two cart limit unless approved by Sunnyvale Environmental Services Department.

Cart Size	1x/week		2x/week		3x/week		4x/week		5x/week	
	First Cart	Add'l Cart								
Minimum Charge per Unit	\$41.61									
35-gallon cart	\$41.61	\$18.09	\$64.99	\$29.14	\$88.36	\$40.20	\$111.74	\$51.25	\$135.11	\$62.30
65-gallon cart	\$49.89	\$26.37	\$81.55	\$45.70	\$113.20	\$65.03	\$144.85	\$84.36	\$176.51	\$103.70
95-gallon cart	\$58.17	\$34.65	\$98.10	\$62.26	\$138.04	\$89.88	\$177.98	\$117.49	\$217.91	\$145.10
Commercial Cart Deposit	\$50.00									
Cart Exchange Fee	\$20.00									

Commercial FoodCycle Split Cart Service Rates

FoodCycle split cart rates become effective with implementation of a commercial food scraps collection program. Split carts have two compartments; one side for garbage/refuse and the other side for food services. Carts provided by franchise holder. Two cart limit unless approved by Sunnyvale Environmental Services Department.

Cart Size	1x/v	week
Cart Size	First Cart	Add'l Cart
Minimum Charge per Unit	\$38.85	
Small (27-gallon) Cart	\$38.85	\$15.33
Medium (43-gallon) Cart	\$43.13	\$19.60
Large (64-gallon) Cart	\$48.54	\$15.33 \$19.60 \$25.02
Commercial Cart Deposit	\$50.00	
Cart Exchange Fee	\$20.00	

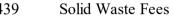
Commercial and Multi-Family Food Scraps Cart Servid


Monthly rate for collection services. Carts provided by franch

Cart Size	1x/v	veek	2x/v	veek	3x/v	veek	4x/v	veek	5x/v	week
	First Cart	Add'l Cart								
Minimum Charge per Unit	\$31.21									
35-Gallon Cart	\$31.21	\$13.57	\$48.74	\$21.86	\$66.27	\$30.15	\$83.81	\$38.44	\$101.33	\$46.73
Commercial Cart Deposit	\$50.00									
Cart Exchange Fee	\$20.00									

Oracle	Natural	Natural Account
Prog	Account	<u>Title</u>
00001	432439	Solid Waste Fees

00001 432439





00001

432439

Solid Waste Fees

Commercial/Multi-Family Bin Service Rates

Monthly rate for customer or franchise holder provided containers. One no charge bin cleaning/repaint per calendar year for franchise holder provided containers upon request. Lock service fees monthly in addition to collection charges. 1, 2, 3, 4, and 6 cubic yard containers are available for either refuse or source separated clean green waste. 15, 20, 30 and 40-cubic yard on-call containers are available for general debris, source-separated clean wood, and clean green waste.

Bin Size	Monthly Rental	1x/week	2x/week	3x/week	4x/week	5x/week	<u>6x</u>	
1 Cubic Yard	\$17.24	\$162.46	\$324.93	\$487.39	\$649.84	aring on 06/29/ #2,800.13 \$4,114.66 N/A	2021	₹154.04
2 Cubic Yard	\$18.31	\$294.99	\$589.97	\$884.95	\$1	aring on UVI-		\$181.99
3 Cubic Yard	\$19.04	\$427.50	\$855.00	\$1,282	Fees He	ait	\$2,565.02	\$209.93
4 Cubic Yard	\$20.23	\$560.03	\$1,120.05	-01/22 U	tility .	\$2,800.13	\$3,360.16	\$237.88
6 Cubic Yard	\$22.06	\$822.93	\$1 \$C	FY 20211	1.72	\$4,114.66	\$4,937.59	\$293.76
8 Cubic Yard	\$28.97	N/A	Subject is		N/A	N/A	N/A	\$447.87
Credit for 8 Cubic Yard Bin containing only clean aspha	lt and concrete with nor							\$96.14
15 Cubic Yard	A		,078.11	\$7,617.17	\$10,156.23	\$12,695.29	N/A	\$585.94
20 Cubic Yard		0L	\$6,339.63	\$9,509.44	\$12,679.25	\$15,849.07	N/A	\$731.50
30 Cubic Yard		\$4,431.33	\$8,862.65	\$13,293.98	\$17,725.30	\$22,156.63	N/A	\$1,022.62
40 Cubic Yard	\$32.38	\$5,744.80	\$11,489.60	\$17,234.40	\$22,979.20	\$28,724.00	N/A	\$1,325.73
Lock Service Fees		\$4.57	\$9.13	\$13.70	\$18.26	\$22.83	\$27.39	
Lock Installation Fee (One-time charge per bin)		\$96.15						

_	Natural <u>Account</u>	Natural Account <u>Title</u>	
00001	432439	Solid Waste Fees	

CITY OF SUNNYVALE FISCAL YEAR 2021/22 **UTILITY FEE SCHEDULE**

Commercial Food Scraps Bin Service Rates

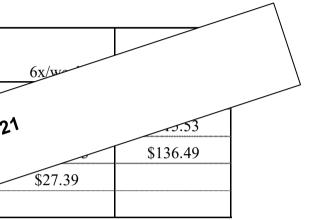
Monthly rate for customer or franchise holder provided containers. One no charge bin cleaning/repaint per calendar year for company provided containers upon request. Lock service fees monthly in addition to collection charges.

Bin Size	Monthly Rental	1x/week	2x/week	3x/week	4x/week	5x/week	
1 Cubic Yard	\$17.24	\$121.85	\$243.70	\$365.54	\$487.38	-0120)21
2 Cubic Yard	\$18.31	\$221.24	\$442.48	\$663.71	\$89	on 06/2912	-
Lock Service Fees		\$4.57	\$9.13	\$13.70	Hear	ing c	
Lock Installation Fee (One-time charge per bin)		\$96.15			ity Fees		
			\$243.70 \$442.48 \$9.13 Subject to F	y 2021/22			
Push Out Service Fees			cubject to P				
Monthly rate for collection services requiring container	معتقر push out of distances		20-1	mooth and lev	vel (slope $\leq 2\%$).		

Push Out Service Fees

Bin Size	Z	x/week	3x/week	4x/week	5x/week	6x/week
1 Cubic Yard	\$12.55	\$25.11	\$37.67	\$50.22	\$62.77	\$75.33
2 Cubic Yard	\$12.55	\$25.11	\$37.67	\$50.22	\$62.77	\$75.33
3 Cubic Yard	\$20.08	\$40.18	\$60.26	\$80.35	\$100.43	\$120.53

Oracle Natural Natural Account <u>Prog Account Title</u>	
00001 432439 Solid Waste Fees	00001



00001 432439

Solid Waste Fees

mpacted Garbage Service Fees									Oracle <u>Prog</u>	Natural <u>Account</u>	Natural Account <u>Title</u>
nthly rates for collection services. Rates for unl	listed sizes shall be calculated	based on the cost of	f providing service						00001	432439	Solid Waste Fees
Compactor Size	1x/week	2x/week	3x/week	4x/week	5x/week	6x/week	On-call				
1.5 Cubic Yard	\$273.97	\$547.93	\$821.91	\$1,095.88	\$1,369.85	\$1,643.81	\$194.04				
2 Cubic Yard	\$355.32	\$710.62	\$1,065.94	\$1,421.24	\$1,776.56	\$2,131.88	\$216.69				
2.5 Cubic Yard	\$434.51	\$869.03	\$1,303.55	\$1,738.06	\$2,172.57	\$2,607.08	\$239.34				
3 Cubic Yard	\$517.99	\$1,036.00	\$1,553.99	\$2,071.99	\$2,589.98	\$3,107.99	\$261.99	\backslash			
4 Cubic Yard	\$680.47	\$1,361.37	\$2,042.05	\$2,722.73	\$3,403.42	\$4,084.10	\$307.28	\backslash			
6 Cubic Yard	\$1,003.91	\$2,007.83	\$3,011.75	\$4,015.67	\$5,019.58	\$6,023.49	\$302				
7 Cubic Yard	\$2,131.70										
10 Cubic Yard	\$2,768.08	\$5,536.17	\$8,304.25	\$11,072.35	\$13,840.43		12021				
15 Cubic Yard	\$3,828.74	\$7,657.47	\$11,486.21	\$15,314.94	\$19_1	on 06/29					
16 Cubic Yard	\$4,040.87	\$8,081.73	\$12,122.59	\$16,163.46	Here Here	aring	\$932.54				
18 Cubic Yard	N/A	N/A	N/A		tillity Fees	TA	\$1,030.44				
20 Cubic Yard	\$4,889.38	\$9,778.77	\$14.600	-1 2021/220		\$29,336.30	\$1,128.36				
25 Cubic Yard	\$5,950.03	\$11,900.06	hiect to	\$8,526.79 \$11,072.35 \$15,314.94 \$16,163.46 FY 2021/22 U 5 FY 2021/22 U	\$29,750.16	\$35,700.19	\$1,373.12				
27 Cubic Yard	\$6,374.30	\$12	Suple	7.16	\$31,871.46	\$38,245.75	\$1,471.04				
28 Cubic Yard	\$6,586.42			\$26,345.69	\$32,932.10	\$39,518.52	\$1,519.99				
29 Cubic Yard			₽ 20,395.65	\$27,194.20	\$33,992.75	\$40,791.31	\$1,568.94				
30 Cubic Yard		1.36	\$21,032.04	\$28,042.72	\$35,053.40	\$42,064.08	\$1,617.90				
31 Cubic Yard		\$14,445.62	\$21,668.43	\$28,891.24	\$36,114.05	\$43,336.86	\$1,666.86				
32 Cubic Yard	\$-,+34.94	\$14,869.88	\$22,304.82	\$29,739.76	\$37,174.70	\$44,609.64	\$1,715.81				
34 Cubic Yard	\$7,859.20	\$15,718.39	\$23,577.60	\$31,436.80	\$39,295.99	\$47,155.19	\$1,813.72				
35 Cubic Yard	\$8,071.33	\$16,142.66	\$24,213.99	\$32,285.31	\$40,356.64	\$48,427.97	\$1,862.67				
36 Cubic Yard	\$8,283.45	\$16,566.92	\$24,850.37	\$33,133.83	\$41,417.29	\$49,700.75	\$1,911.62				
38 Cubic Yard	\$8,707.72	\$17,415.43	\$26,123.16	\$34,830.87	\$43,538.59	\$52,246.30	\$2,009.54				
40 Cubic Yard	\$9,131.98	\$18,263.95	\$27,395.93	\$36,527.18	\$45,659.89	\$54,791.86	\$2,107.45				
42 Cubic Yard	\$9,556.24	\$19,112.48	\$28,668.71	\$38,224.95	\$47,781.18	\$57,337.42	\$2,205.35				
45 Cubic Yard	\$10,192.62	\$20,385.25	\$30,577.87	\$40,770.51	\$50,963.13	\$61,155.75	\$2,352.22				

Special On-Call Service

Service available to any customer utilizing containers supplied by the user or franchise holder and applies to service in addition to regularly scheduled pick ups. Labor rates are per quarter hour on the job site.

Truck and Driver	\$126.10
Each additional personnel unit	\$78.37
Fee per cubic yard or fraction thereof	\$31.11

Return Trip Fee Per Container

For truck and driver to return to location to provide service due to blocked access, overloaded bin, contamination, etc.

Truck and Driver

\$126.10

Maintenance of Containers Supplied by Franchise Holder

Standard containers supplied by the franchise holder may require cleaning and/or painting at customer request, as ordered by the health department, or due to damage. If cleaning and/or painting is beyond the one no charge bin cleaning/repaint per calendar year, fee will be based on the actual cost of cleaning and/or painting provided.

Commercial Corrugated Cardboard Collection Monthly Fee for Service

Customers must meet market-based quantity and quality standards to qualify for service.

3 Cubic Yard Bin Rental	\$19.04
6 Cubic Yard Bin Rental	\$22.06
15 Cubic Yard Bin Rental	\$34.41
20 Cubic Yard Bin Rental	\$43.79
30 Cubic Yard Bin Rental	\$47.68
40 Cubic Yard Bin Rental	\$52.38

CITY OF SUNNYVALE FISCAL YEAR 2021/22 RECOMMENDED FEE SCHEDULE

BUILDING PERMIT FEE TABLE

 TOTAL	VAL	JUAT	TION	BUILDING PERMIT FEES*
\$ 1	to	\$	2,000	\$ 117.00 for the first \$2,000 of value
\$ 2,001	to	\$	25,000	 \$ 194.00 for the first \$2,000 of value, plus \$ 24.00 for each additional \$1,000 of value or fraction thereof
\$ 25,001	to	\$	50,000	 739.00 for the first \$25,000 of value, plus 17.00 for each additional \$1,000 of value or fraction thereof
\$ 50,001	to	\$	100,000	 \$ 1,165.00 for the first \$50,000 of value, plus \$ 12.00 for each additional \$1,000 of value or fraction thereof
\$ 100,001	to	\$	500,000	 \$ 1,757.00 for the first \$100,000 of value, plus \$ 9.00 for each additional \$1,000 of value or fraction thereof
\$ 500,001	to	\$	1,000,000	 \$ 5,543.00 for the first \$500,000 of value, plus \$ 8.00 for each additional \$1,000 of value or fraction thereof
\$ 1,000,001	and	up		\$ 9,562.00for the first \$1,00,000 of value, plus\$ 5.00for each additional \$1,000 of value or fraction thereof

*Permit fees (except for the minimum fees) are based on Table A-1 of the 2001 California Building Code plus annual inflation.

_

CONST	RUCTION VALUA	TION DATA		
OCCUPANCY AND TYPE	Per Sq. Ft. New	Per Sq. Ft. Remodel	Per Sq. Ft. New	Per Sq. Ft. Remodel
1 A partment Houses				
1 Apartment Houses Type I or II F.R.	<u> </u>	50	139	52
Type V-Masonry or Type III	<u> </u>	<u> </u>	139	42
Type V-Wood Frame	<u> </u>		104	42 39
Type I-Basement Garage	<u> </u>	<u> </u>	46	24
2 Auditoriums	-	_	-	
	<u> </u>	<u> </u>	134	54
Type I or II F.R.	<u> </u>	<u> </u>	97	43
Type II - 1-Hour	-			
Type II - N			91	43
Type III - 1-Hour	<u> </u>		102	43
Type III - N	<u> </u>		97	43
Type V - 1-Hour	<u> </u>		98	43
Type V - N			91	43
3 Banks	102		107	
Type I or II F.R.		<u> </u>	187	68
Type II - 1-Hour	<u> </u>		139	68
Type II - N	<u> </u>		134	68
Type III - 1-Hour	<u> </u>		152	68
Type III - N	<u> </u>		147	68
Type V - 1-Hour	<u> </u>		139	66
Type V - N		<u> </u>	133	66
4 Bowling Alleys				
Type II - 1-Hour	63		65	43
Type II - N	<u> </u>	42	61	43
Type III - 1-Hour			70	43
Type III - N	64		66	43
Type V - 1-Hour			. 46	43
5 Churches				
Type I or II F.R.			126	49
Type II - 1-Hour	<u> </u>	42	95	43
Type II - N		42	90	43
Type III - 1-Hour		42	103	43
Type III - N	96	42	99	43
Type V - 1-Hour	<u> </u>		97	43
Type V - N		<u> </u>	91	43
6 Convalescent Hospitals				
Type I or II F.R.	<u> </u>		176	68
Type II - 1-Hour			122	49
Type III - 1-Hour	<u> </u>		126	49
Type V - 1-Hour	114		117	49

CONSTRUCTION VALUATION DATA								
OCCUPANCY AND TYPE	Per Sq. Ft.	Per Sq. Ft.	Per Sq. Ft.	Per Sq. Ft.				
OCCUPANCY AND TYPE	New	Remodel	New	Remodel				
Type V - Masonry	—————————————————————————————————————	64	122	66				
Type V - Wood Frame	<u>— 118</u>	64	122	66				
Basement - Semi-Finished	<u> </u>	24	30	25				
Basement - Unfinished	23	24	24	25				
8 Fire Stations								
Type I or II F.R.		54	145	56				
Type II - 1-Hour	<u> </u>		96	43				
Type II - N			90	43				
Type III - 1-Hour		<u> </u>	105	43				
Type III - N	<u>——98</u>		101	43				
Type V - 1-Hour	96		99	43				
Type V - N	91		94	43				
9 Homes for the Elderly								
Type I or II F.R.			132	52				
Type II - 1-Hour			107	43				
Type II - N	99		102	43				
	109	12	111	12				

Type II - N	<u> </u>	42	102	43
Type III - 1-Hour	<u> </u>	<u> 42</u>	111	43
Type III - N	<u> </u>		107	43
Type V - 1-Hour	<u> </u>	42	107	43
Type V - N			104	43
10 Hospitals				
Type I or II F.R.			207	82
Type III - 1-Hour	<u> </u>	66	172	68
	<u> </u>	63	165	65
11 Hotels and Motels				
Type I or II F.R.	<u> </u>	50	129	52
Type III - 1-Hour	<u> </u>	47	111	48
Type III - N	<u> </u>	<u> </u>	106	43
Type V - 1-Hour	<u> </u>	<u> </u>	97	43
Type V - N	<u> </u>	42	96	43
12 Industrial Plants				
Type I or II F.R.	70	42	72	43
Type II - 1-Hour		42	49	43
Type II - N	44	42	45	43
Type III - 1-Hour	55	42	57	43
Type III - N	50	42	52	43
Tilt-Up	37	42	38	43
Type V - 1-Hour	50	42	52	43
Type V - N		42	47	43
13 Jails				
Type I or II F.R.	197	75	203	77
Type III - 1-Hour	<u> </u>	70	184	72

CONSTRUCTION VALUATION DATA							
OCCUPANCY AND TYPE	Per Sq. Ft. New	Per Sq. Ft. Remodel	Per Sq. Ft. New	Per Sq. Ft. Remodel			
Tours V 1 House	125	50	120				
Type V - 1-Hour		58	139	60			
14 Libraries							
Type I or II F.R.	<u> </u>	<u> </u>	147	61			
Type II - 1-Hour			108	43			
Type II - N			103	43			
Type III - 1-Hour			113	43			
Type III - N			108	43			
Type V - 1-Hour			107	43			
Type V - N		<u> </u>	103	43			
15 Medical Offices							
Type I or II F.R.	<u> </u>	<u> </u>	151	71			
Type II - 1-Hour	<u>—————————————————————————————————————</u>	<u> </u>	116	52			
Type II - N	<u> </u>	<u> </u>	111	52			
Type III - 1-Hour	<u>— 123</u>	50	127	52			
Type III - N	<u> </u>	<u> </u>	117	52			
Type V - 1-Hour		<u> </u>	114	52			
Type V - N		50	110	52			
16 Offices							
Type I or II F.R.	<u> </u>	<u> </u>	136	65			
Type II - 1-Hour		<u> </u>	91	43			
Type II - N	83		85	43			
Type III - 1-Hour	<u> </u>		99	43			
Type III - N	<u> </u>		95	43			
Type V - 1-Hour	<u> </u>		93	43			
Type V - N			85	43			
17 Private Garages Wood Frame		<u> </u>	31	22			
Masonry	34	<u> </u>	31	22			
Open Carports			22	13			
18 Public Buildings		72	156	74			
Type I or II F.R.		54	130	74 56			
Type II - 1-Hour	<u> </u>	54	127	56 56			
Type II - N Type III - 1 Hour	128	54	121	56 56			
Type III - 1-Hour		54	132	56 56			
Type III - N Type V 1 Hour	<u> </u>	54	127	56 56			
Type V - 1-Hour Type V - N		54	119	56 56			
Type V - N	<u> </u>		113	30			
19 Public Garages							
Type I or II F.R.	61	30	63	31			
Type I or II Open Parking		30	46	31			
Type II - N	34	30	35	31			

CITY OF SUNNYVALE FISCAL YEAR 2021/22 RECOMMENDED FEE SCHEDULE

CONSTRUCTION VALUATION DATA											
Per Sa Et Per Sa Et Per Sa Et Per Sa Et											
OCCUPANCY AND TYPE	New	Remodel	New	Per Sq. Ft. Remodel							
Type III - 1-Hour			46	31							
Type III - N			41	31							
Type V - 1-Hour	41	30	42	31							
20 Restaurants											
Type III - 1-Hour			123	82							
Type III - N			118	82							
Type V - 1-Hour		72	112	74							
Type V - N			108	68							
21 Schools											
Type I or II F.R.	— 137		141	82							
Type II - 1-Hour	<u> </u>	59	97	61							
Type III - 1-Hour		<u>59</u>	103	61							
Type III - N	<u> </u>	54	100	56							
Type V - 1-Hour	<u>94</u>	54	97	56							
Type V - N	<u> </u>	54	93	56							
)0	7)5	50							
22 Service Stations	02	40	0.4	12							
Type II - N			84	43							
Type III - 1-Hour			88	43							
Type V - 1-Hour	73		75	43							
Canopies	34	21	35	22							
23 Stores											
Type I or II F.R.	<u> </u>		105	49							
Type II - 1-Hour	62	44	64	45							
Type II - N	<u> </u>	44	63	45							
Type III - 1-Hour	75	44	77	45							
Type III - N	71	44	73	45							
Type V - 1-Hour		44	66	45							
Type V - N		44	61	45							
24 Theaters											
Type I or II F.R.		63	139	65							
Type III - 1-Hour	<u> </u>	<u> </u>	102	46							
Type III - N	<u> </u>	44	97	45							
Type V - 1-Hour	<u> </u>		96	43							
Type V - N	90		93	43							
25 Residential Additions											
Patio Covers		<u> </u>		22							
Decks		<u> </u>		20							
26 Warehouses Type I or II F.R.	61	44	63	45							
• •	<u> </u>	<u> </u>	37	43 23							
Type II or V - 1-Hour Type II - V - N			37	23							

-34

-22

35

23

Type II - V - N

CONSTRUCTION VALUATION DATA											
OCCUPANCY AND TYPE	Per Sq. Ft. New	Per Sq. Ft. Remodel	Per Sq. Ft. New	Per Sq. Ft. Remodel							
Type III - 1-Hour Type III - N	41 39	$\frac{22}{22}$	42 40	23 23							

2021 & 2022 BUSINESS LICENSE TAX STRUCTURE

Amount due = 2021 Tax + 2022 Tax + \$4.00 State CASp Fee



To determine the tax due, look up the # of Employees / # of Rental Units in Sunnyvale (*which ever one is higher*). The amount due is the total found in the column **2021** + **2022** + **CASp**. Sunnyvale collects on a 2 year cycle and the base year amounts are listed for reference purposes only. If you have any questions, please contact our office at BusinessLicense@sunnyvale.ca.gov or 408-730-7620.

TWO-YEAR BUSINESS LICENSE TAX TABLE

TWO-YEAR BUSINESS LICENSE TAX TABLE															
# of Employees	2021 + 2022			1 0	2021 + 2022			# of	2021 + 2022			# of	2021 + 2022		
or Rental Units	+ CASp	2021 Tax	2022 Tax	or Rental Units	+ CASp	2021 Tax	2022 Tax	Employees	+ CASp	2021 Tax	2022 Tax	Employees	+ CASp	2021 Tax	2022 Tax
1	\$ 84.53	\$ 39.95	\$ 40.58	241-245	\$ 6,753.26	\$ 3,348.17	\$ 3,401.09	481-485	\$13,364.78	\$ 6,628.01	\$ 6,732.77	726-730	\$ 20,114.04	\$ 9,976.18	\$ 10,133.86
2-5	\$ 141.74	\$ 68.33	\$ 69.41	246-250	\$ 6,891.00	\$ 3,416.50	\$ 3,470.50	486-490	\$ 13,502.52	\$ 6,696.34	\$ 6,802.18	731-735	\$ 20,251.78	\$ 10,044.51	\$ 10,203.27
6-10	\$ 279.48	\$ 136.66	\$ 138.82	251-255	\$ 7,028.74	\$ 3,484.83	\$ 3,539.91	491-495	\$13,640.26	\$ 6,764.67	\$ 6,871.59	736-740	\$ 20,389.52	\$ 10,112.84	\$ 10,272.68
11-15	\$ 417.22	\$ 204.99	\$ 208.23	256-260	\$ 7,166.48	\$ 3,553.16	\$ 3,609.32	496-500	\$13,778.00	\$ 6,833.00	\$ 6,941.00	741-745	\$ 20,527.26	\$ 10,181.17	\$ 10,342.09
16-20	\$ 554.96	\$ 273.32	\$ 277.64	261-265	\$ 7,304.22	\$ 3,621.49	\$ 3,678.73	501-505	\$ 13,915.74	\$ 6,901.33	\$ 7,010.41	746-750	\$ 20,665.00		\$ 10,411.50
21-25	\$ 692.70	\$ 341.65	\$ 347.05	266-270	\$ 7,441.96	\$ 3,689.82	\$ 3,748.14	506-510	\$ 14,053.48	\$ 6,969.66	\$ 7,079.82	751-755	\$ 20,802.74	\$ 10,317.83	\$ 10,480.91
26-30	\$ 830.44	\$ 409.98	\$ 416.46	271-275	\$ 7,579.70	\$ 3,758.15	\$ 3,817.55	511-515	\$ 14,191.22	\$ 7,037.99	\$ 7,149.23	756-760	\$ 20,940.48	\$ 10,386.16	\$ 10,550.32
31-35	\$ 968.18	\$ 478.31	\$ 485.87	276-280	\$ 7,717.44	\$ 3,826.48	\$ 3,886.96	516-520	\$14,328.96	\$ 7,106.32	\$ 7,218.64	761-765	\$ 21,078.22	\$ 10,454.49	\$ 10,619.73
36-40	\$ 1,105.92	\$ 546.64	\$ 555.28	281-285	\$ 7,855.18	\$ 3,894.81	\$ 3,956.37	521-525	\$ 14,466.70	\$ 7,174.65	\$ 7,288.05	766-770	\$ 21,215.96	\$ 10,522.82	\$ 10,689.14
41-45	\$ 1,243.66	\$ 614.97	\$ 624.69	286-290	\$ 7,992.92	\$ 3,963.14	\$ 4,025.78	526-530	\$ 14,604.44	\$ 7,242.98	\$ 7,357.46	771-775	\$ 21,353.70	\$ 10,591.15	\$ 10,758.55
46-50	\$ 1,381.40	\$ 683.30	\$ 694.10	291-295	\$ 8,130.66	\$ 4,031.47	\$ 4,095.19	531-535	\$14,742.18	\$ 7,311.31	\$ 7,426.87	776-780	\$ 21,491.44	\$ 10,659.48	\$ 10,827.96
51-55	\$ 1,519.14	\$ 751.63	\$ 763.51	296-300	\$ 8,268.40	\$ 4,099.80	\$ 4,164.60	536-540	\$ 14,879.92	\$ 7,379.64	\$ 7,496.28	781-785	\$ 21,629.18	\$ 10,727.81	\$ 10,897.37
56-60	\$ 1,656.88	\$ 819.96	\$ 832.92	301-305	\$ 8,406.14	\$ 4,168.13	\$ 4,234.01	541-545	\$15,017.66	\$ 7,447.97	\$ 7,565.69	786-790	\$ 21,766.92	\$ 10,796.14	\$ 10,966.78
61-65	\$ 1,794.62	\$ 888.29	\$ 902.33	306-310	\$ 8,543.88	\$ 4,236.46	\$ 4,303.42	546-550	\$15,155.40	\$ 7,516.30	\$ 7,635.10	791-795	\$ 21,904.66	\$ 10,864.47	\$ 11,036.19
66-70	\$ 1,932.36	\$ 956.62	\$ 971.74	311-315	\$ 8,681.62	\$ 4,304.79	\$ 4,372.83	551-555	\$15,293.14	\$ 7,584.63	\$ 7,704.51	796-800	\$ 22,042.40	\$ 10,932.80	\$ 11,105.60
71-75	\$ 2,070.10	\$ 1,024.95	\$ 1,041.15	316-320	\$ 8,819.36	\$ 4,373.12	\$ 4,442.24	556-560	\$15,430.88	\$ 7,652.96	\$ 7,773.92	801-805	\$ 22,180.14	\$ 11,001.13	\$ 11,175.01
76-80	\$ 2,207.84	\$ 1,093.28	\$ 1,110.56	321-325	\$ 8,957.10	\$ 4,441.45	\$ 4,511.65	561-565	\$15,568.62	\$ 7,721.29	\$ 7,843.33	806-810	\$ 22,317.88	\$ 11,069.46	\$ 11,244.42
81-85	\$ 2,345.58	\$ 1,161.61	\$ 1,179.97	326-330	\$ 9,094.84	\$ 4,509.78	\$ 4,581.06	566-570	\$15,706.36	\$ 7,789.62	\$ 7,912.74	811-815	\$ 22,455.62	\$ 11,137.79	\$ 11,313.83
86-90	\$ 2,483.32	\$ 1,229.94	\$ 1,249.38	331-335	\$ 9,232.58	\$ 4,578.11	\$ 4,650.47	571-575	\$15,844.10	\$ 7,857.95	\$ 7,982.15	816-820	\$ 22,593.36	\$ 11,206.12	\$ 11,383.24
91-95	\$ 2,621.06	\$ 1,298.27	\$ 1,318.79	336-340	\$ 9,370.32	\$ 4,646.44	\$ 4,719.88	576-580	\$15,981.84	\$ 7,926.28	\$ 8,051.56	821-825	\$ 22,731.10	\$ 11,274.45	\$ 11,452.65
96-100	\$ 2,758.80	\$ 1,366.60	\$ 1,388.20	341-345	\$ 9,508.06	\$ 4,714.77	\$ 4,789.29	581-585	\$ 16,119.58	\$ 7,994.61	\$ 8,120.97	826-830	\$ 22,868.84	\$ 11,342.78	\$ 11,522.06
101-105	\$ 2,896.54	\$ 1,434.93	\$ 1,457.61	346-350	\$ 9,645.80	\$ 4,783.10	\$ 4,858.70	586-590	\$16,257.32	\$ 8,062.94	\$ 8,190.38	831-835	\$ 23,006.58	\$ 11,411.11	\$ 11,591.47
106-110	\$ 3,034.28	\$ 1,503.26	\$ 1,527.02	351-355	\$ 9,783.54	\$ 4,851.43	\$ 4,928.11	591-595	\$ 16,395.06	\$ 8,131.27	\$ 8,259.79	836-840	\$ 23,144.32	\$ 11,479.44	\$ 11,660.88
111-115	\$ 3,172.02	\$ 1,571.59	\$ 1,596.43	356-360	\$ 9,921.28	\$ 4,919.76	\$ 4,997.52	596-600	\$ 16,532.80	\$ 8,199.60	\$ 8,329.20	841-845	\$ 23,282.06	\$ 11,547.77	\$ 11,730.29
116-120	\$ 3,309.76	\$ 1,639.92	\$ 1,665.84	361-365	\$ 10,059.02	\$ 4,988.09	\$ 5,066.93	601-605	\$ 16,670.54	\$ 8,267.93	\$ 8,398.61	846-850	\$ 23,419.80	\$ 11,616.10	\$ 11,799.70
121-125	\$ 3,447.50	\$ 1,708.25	\$ 1,735.25	366-370	\$ 10,196.76	\$ 5,056.42	\$ 5,136.34	606-610	\$16,808.28	\$ 8,336.26	\$ 8,468.02	851-855	\$ 23,557.54	\$ 11,684.43	\$ 11,869.11
126-130	\$ 3,585.24	\$ 1,776.58	\$ 1,804.66	371-375	\$ 10,334.50	\$ 5,124.75	\$ 5,205.75	611-615	\$ 16,946.02	\$ 8,404.59	\$ 8,537.43	856-860	\$ 23,695.28	\$ 11,752.76	\$ 11,938.52
131-135	\$ 3,722.98	\$ 1,844.91	\$ 1,874.07	376-380	\$ 10,472.24	\$ 5,193.08	\$ 5,275.16	616-620	\$17,083.76	\$ 8,472.92	\$ 8,606.84	861-865	\$ 23,833.02	\$ 11,821.09	\$ 12,007.93
136-140	\$ 3,860.72	\$ 1,913.24	\$ 1,943.48	381-385	\$ 10,609.98	\$ 5,261.41	\$ 5,344.57	621-625	\$17,221.50	\$ 8,541.25	\$ 8,676.25	866-870	\$ 23,970.76	\$ 11,889.42	\$ 12,077.34
141-145	\$ 3,998.46	\$ 1,981.57	\$ 2,012.89	386-390	\$ 10,747.72	\$ 5,329.74	\$ 5,413.98	626-630	\$ 17,359.24	\$ 8,609.58	\$ 8,745.66	871-875	\$ 24,108.50	\$ 11,957.75	\$ 12,146.75
146-150	\$ 4,136.20	\$ 2,049.90	\$ 2,082.30	391-395	\$ 10,885.46	\$ 5,398.07	\$ 5,483.39	631-635	\$17,496.98	\$ 8,677.91	\$ 8,815.07	876-880	\$ 24,246.24	\$ 12,026.08	\$ 12,216.16
151-155	\$ 4,273.94	\$ 2,118.23	\$ 2,151.71	396-400	\$ 11,023.20	\$ 5,466.40	\$ 5,552.80	636-640	\$17,634.72	\$ 8,746.24	\$ 8,884.48	881-885	\$ 24,383.98	\$ 12,094.41	\$ 12,285.57
156-160	\$ 4,411.68	\$ 2,186.56		401-405	\$ 11,160.94	\$ 5,534.73	\$ 5,622.21	641-645	\$17,772.46	\$ 8,814.57	\$ 8,953.89	886-890	\$ 24,521.72	\$ 12,162.74	\$ 12,354.98
161-165	\$ 4,549.42	\$ 2,254.89	\$ 2,290.53	406-410	\$ 11,298.68	\$ 5,603.06	\$ 5,691.62	646-650	\$17,910.20	\$ 8,882.90	\$ 9,023.30	891-895	\$ 24,659.46	\$ 12,231.07	\$ 12,424.39
166-170	\$ 4,687.16	\$ 2,323.22	\$ 2,359.94	411-415	\$ 11,436.42	\$ 5,671.39	\$ 5,761.03	651-655	\$18,047.94	\$ 8,951.23	\$ 9,092.71	896-900	\$ 24,797.20	\$ 12,299.40	\$ 12,493.80
171-175	\$ 4,824.90	\$ 2,391.55	\$ 2,429.35	416-420	\$ 11,574.16	\$ 5,739.72	\$ 5,830.44	656-660	\$18,185.68	\$ 9,019.56	\$ 9,162.12	901-905	\$ 24,934.94	\$ 12,367.73	\$ 12,563.21
176-180	\$ 4,962.64	\$ 2,459.88	\$ 2,498.76	421+	\$ 11,711.90	\$ 5,808.05	\$ 5,899.85	661-665	\$18,323.42	\$ 9,087.89	\$ 9,231.53	906-910	\$ 25,072.68	\$ 12,436.06	\$ 12,632.62
181-185	\$ 5,100.38	\$ 2,528.21	\$ 2,568.17	Rental Unit Cap		\geq	\geq	666-670	\$18,461.16	\$ 9,156.22	\$ 9,300.94	911-915	\$ 25,210.42	\$ 12,504.39	\$ 12,702.03
186-190	\$ 5,238.12	\$ 2,596.54	\$ 2,637.58	426-430	\$ 11,849.64	\$ 5,876.38	\$ 5,969.26	671-675	\$ 18,598.90	\$ 9,224.55	\$ 9,370.35	916-920	\$ 25,348.16	\$ 12,572.72	\$ 12,771.44
191-195	\$ 5,375.86	\$ 2,664.87	\$ 2,706.99	431-435	\$ 11,987.38	\$ 5,944.71	\$ 6,038.67	676-680	\$18,736.64	\$ 9,292.88	\$ 9,439.76	921-925	\$ 25,485.90	\$ 12,641.05	\$ 12,840.85
196-200	\$ 5,513.60	\$ 2,733.20	\$ 2,776.40	436-440	\$ 12,125.12	\$ 6,013.04	\$ 6,108.08	681-685	\$ 18,874.38	\$ 9,361.21	\$ 9,509.17	926-930	\$ 25,623.64	\$ 12,709.38	\$ 12,910.26
201-205	\$ 5,651.34	\$ 2,801.53	\$ 2,845.81	441-445	\$ 12,262.86	\$ 6,081.37	\$ 6,177.49	686-690	\$ 19,012.12	\$ 9,429.54	\$ 9,578.58	931-935	\$ 25,761.38	\$ 12,777.71	\$ 12,979.67
206-210	\$ 5,789.08	\$ 2,869.86	\$ 2,915.22	446-450	\$ 12,400.60	\$ 6,149.70	\$ 6,246.90	691-695	\$ 19,149.86	\$ 9,497.87	\$ 9,647.99	936-940	\$ 25,899.12	\$ 12,846.04	\$ 13,049.08
211-215	\$ 5,926.82	\$ 2,938.19	\$ 2,984.63	451-455	\$ 12,538.34	\$ 6,218.03	\$ 6,316.31	696-700	\$ 19,287.60	\$ 9,566.20	\$ 9,717.40	941-945	\$ 26,036.86	\$ 12,914.37	\$ 13,118.49
216-220	\$ 6,064.56	\$ 3,006.52	\$ 3,054.04	456-460	\$ 12,676.08	\$ 6,286.36	\$ 6,385.72	701-705	\$ 19,425.34	\$ 9,634.53	\$ 9,786.81	946+	\$ 26,174.60	\$ 12,982.70	\$ 13,187.90
221-225	\$ 6,202.30	\$ 3,074.85		461-465	\$ 12,813.82	\$ 6,354.69	\$ 6,455.13	706-710	\$ 19,563.08	\$ 9,702.86	\$ 9,856.22	Employee Ca		\geq	\geq
226-230	\$ 6,340.04		\$ 3,192.86	466-470	\$ 12,951.56	\$ 6,423.02	\$ 6,524.54	711-715		\$ 9,771.19	\$ 9,925.63				
231-235	\$ 6,477.78	\$ 3,211.51	\$ 3,262.27	471-475	\$ 13,089.30	\$ 6,491.35	\$ 6,593.95	716-720	\$ 19,838.56	\$ 9,839.52	\$ 9,995.04				
236-240	. ,	\$ 3,279.84		476-480	\$ 13,227.04		\$ 6,663.36	721-725	\$ 19,976.30		. ,				